# **COVER SHEET**

																					1	6	3	6	7	1						
																								SEC	Reg	gistra	ition	Nur	nber			
A	Y	A	L	A	L	A	N	D		L	O	G	I	S	T	I	C	S		Н	O	L	D	I	N	G	S		$\mathbf{C}$	$\mathbf{o}$	R	P.
L																																
L																																
														(Cor	npar	ıy's	Full	Nan	ne)													
3	R	D		F	L	O	0	R		$\mathbf{G}$	L	O	R	I	E	T	T	A		5												
A	Y	A	L	A		C	E	N	T	E	R		M	A	K	A	T	I		C	I	T	Y									
										(	Busi	ness	Ado	lress	s: No	. St	reet	City/	Tow	vn/P	rovir	nce)										
Г	MS. FRANCIS M. MONTOJO 8884-1106																															
		IVI	<b></b>	rk		Cont				JIN .	10	<u> </u>												(Cor						nber	:)	_
_					1									5	SEC	F	orn	1									Ī			ſ		1
1	2		3											1	7	-	A											0	4		2	1
Mo		al Y	Do (ear)												(For	m I	ype)											Mo (A		ıl Mo	Do eetir	
												Γ																				
												(Sec	ond	ary l	Licer	ise T	Гуре	, If A	Appl	icab	le)											
Dep	t. Re	quir	ing 1	this 1	Doc.					j													Ar	nenc	led A	Artic	les N	luml	ber/S	Secti	on	
_					1																			Tota	al Aı	mou	nt of	Bor	rowi	ngs		
Tota	1 No	of	Stoc	kho	ldara																		De	mes	tic				E	oreig	m	
				KIIO																			D(	onnes						oreig	;II 	
										_	To b	e ac	com	plisl	ned b	y S	EC I	Perso	nne	l cor	ncern	ied										
			Fi	le N	umb	oer	1	1	1	1		_			LC	CU		_														
			D	10125	nent	ID									Cas	hiar					_											
<b></b>			טע		ıcılı	ш						1			cas	mer																
İ																																
				- 0	т .	M F	0.0					-																				

# **SECURITIES AND EXCHANGE COMMISSION**

# SEC FORM 17-A, AS AMENDED

# ANNUAL REPORT PURSUANT TO SECTION 17 OF THE SECURITIES REGULATION CODE AND SECTION 141 OF CORPORATION CODE OF THE PHILIPPINES

1.	For	the fiscal yea	r ended	: 3	1 Decen	nber 2022	2					
2.	SE	C Identification	n Number	:	163671	3. BIR	R Tax Id	dentification	n No.: <b>000-</b> 8	304-342-00	)0	
4.	Exa	act name of re	gistrant	: /	AYALAL	AND LOG	ISTICS	S HOLDING	GS CORP.			
5.	Pro		<b>illippines</b> or other jurisdict organization	tion of	f	6.	Ind	lustry Class	(SEC Use sification Cod			
7.		I Floor Glorie dress of princi	tta 5, Ayala Cer pal office	nter, I	Makati C	ity		<b>1224</b> Postal C	ode			
8.	•	<b>2) 8884-1106</b> gistrant's telepl	none number, inc	cludin	g area co	ode						
9.	<b>N/A</b> For		rmer address, an	ıd forr	ner fiscal	l year, if ch	nanged	l since last	report.			
10.		curities registe s of 31 March 2	red pursuant to S 2023)	Sectio	ns 8 and	12 of the	SRC, c	or Sec. 4 ar	nd 8 of the R	SA		
	Title of Each Class				Numbe			ommon Sto ebt Outsta	ock Outstand	ling and		
	-	mmon Isolidated Lo	ans Payable				91,987	shares	anding			
11.	Are	any or all of th	nese securities lis	sted o	n a Stoc	k Exchang	e.					
	Yes	[ <b>X</b> ] N	lo [ ]									
	If ye	s, state the na	me of such stock	exch	ange and	d the class	es of s	ecurities lis	sted therein:			
	Nar Nun	me of Stock I nber and Clas	Exchange : s of Securities Li	sted	: 4,898	<b>ppine Sto</b> , <b>273,923</b> f 31 March	Comm	kchange non Shares	5			
12.	Che	eck whether th	e registrant:									
	(a)	of the RSA	reports required and RSA Rule during the prece s);	11(a)	)-1 there	under an	d Sect	ions 26 ar	nd 141 of T	he Corpo	ration Cod	le of the
		Yes [X]	No [ ]									
	(b)	has been su	bject to such filir	ng req	uirement	ts for the p	ast 90	days.				
		Yes [X]	No [ ]									
13.	Agg	regate market	value of the voti	ing sto	ock held	by non-aff	iliates:	P5,013,7	702,544.54			

(as of 31 March 2023)

# APPLICABLE ONLY TO ISSUERS INVOLVED IN INSOLVENCY/SUSPENSION OF PAYMENTS PROCEEDINGS DURING THE PRECEDING FIVE YEARS

14.			ed all documents and reports required to be filed by Section 17 of the Code securities under a plan confirmed by the court or the Commission.
	Yes [ ]	No [ ]	Not Applicable

# **DOCUMENTS INCORPORATED BY REFERENCE**

15. Briefly describe documents incorporated by reference and identify the part of the SEC Form 17-A into which the documents are incorporated:

**Not Applicable** 

# **TABLE OF CONTENTS**

	Page No.
PART 1 – BUSINESS AND GENERAL INFORMATION	
Item 1. Business Item 2. Properties Item 3. Legal proceedings Item 4. Submission of Matters to a Vote of Security Holders	4 7 7 9
PART II – OPERATIONAL AND FINANCIAL INFORMATION	
Item 5. Market for Issuer's Common Equity and Related Stockholder Matters Item 6. Management's Discussion and Analysis and Results of Operation Item 7. Financial Statements Item 8. Information on Independent Accountant and Other Related Matters	9 11 24 24
PART III - CONTROL AND COMPENSATION INFORMATION	
Item 9. Directors and Executive Officers of the Issuer Item 10. Executive Compensation Item 11. Security Ownership and Certain Beneficial Owners and Management Item 12. Certain Relationships and Related Transactions	25 30 33 34
PART IV – CORPORATE GOVERNANCE	
Item 13. Compliance with Leading Practice on Corporate Governance	35
PART V - EXHIBITS AND SCHEDULES	
Item 14. Exhibits and Reports on SEC Form 17-C	35
Exhibits Reports on SEC Form 17-C 2022 Sustainability Report (link to 2022 Annual Report)	
SIGNATURES	37
INDEX TO EXHIBITS	38
INDEX TO CONSOLIDATED FINANCIAL STATEMENTS AND SUPPLEMENTARY SCHEDULES	40
CONSOLIDATED FINANCIAL STATEMENTS AND SUPPLEMENTARY SCHEDULES	

# PART I - BUSINESS AND GENERAL INFORMATION

# Item 1. Business

#### A. Business Development

**AyalaLand Logistics Holdings Corp.** (Company/Issuer/ALLHC), a 70.90%-owned subsidiary of Ayala Land, Inc. (ALI), is a developer and operator of industrial parks, ready-built facilities, cold storage facilities, and commercial centers. In 2022, the Company ventured into the establishment of data center facilities. The Company has the following operating subsidiaries:

- (i) Laguna Technopark, Inc.
- (ii) Unity Realty & Development Corporation
- (iii) LCI Commercial Ventures, Inc.
- (iv) Ecozone Power Management, Inc.
- (v) Orion Land Inc.
- (vi) Tutuban Properties, Inc.
- (vii) Orion Property Development, Inc.
- (viii) A-FLOW Land I Corp.

#### B. Business of Issuer

- (i) Principal Products and Services
- Laguna Technopark, Inc. (LTI)

LTI is engaged in the business of real estate development. To date, LTI owns and operates industrial parks that cater to light and medium, non-polluting enterprises from both global and local markets namely, Laguna Technopark, Cavite Technopark, and Laguindingan Technopark. In 2022, LTI also acquired property in Padre Garcia, Batangas for the development of the future Batangas Technopark.

LTI is likewise into the construction and operation of standard factory buildings located in multiple sites in Laguna, Cavite, and Pampanga, spanning approximately 151,000 square meters (sqm.) of warehouse gross leasable area (GLA).

• Unity Realty & Development Corporation (URDC)

In July 2019, the Company acquired 100% of the shares of URDC, a real estate holding company. URDC owns Pampanga Technopark, which has a total gross land area of 270 hectares located in Mabalacat, Pampanga.

• LCI Commercial Ventures, Inc. (LCVI)

LCVI, a wholly-owned subsidiary of Orion Property Development, Inc., owns and operates warehouse facilities in a 14-hectare property in Calamba, Laguna. At full redevelopment, warehouse GLA in the property will reach 104,000 sqm.

• Ecozone Power Management, Inc. (EPMI)

EPMI, a wholly-owned subsidiary of LTI, was engaged in retail electricity supply (RES). EPMI gradually assigned its RES contracts to focus on the industrial real estate business. It now manages cold storage facilities, operating under the ALogis Artico brand, with a total of 10,300 pallet positions with sites located in Biňan, Laguna and Mandaue, Cebu. Moreover, EPMI is into the operations of standard factory buildings located in Santo Tomas, Batangas with warehouse GLA of 64,000 sqm.

Orion Land Inc. (OLI)

OLI is engaged in the business of property development and leasing. It owns South Park Center, a commercial complex consisting of a 5-storey mall and a 6-storey corporate office building located in Alabang, Muntinlupa.

Tutuban Properties, Inc. (TPI)

TPI, a wholly-owned subsidiary of OLI, holds the lease and development rights over a 20-hectare property in Divisoria. On the property sits the Tutuban Center, an integrated wholesale and retail complex, located in Tondo, Manila.

#### • Orion Property Development, Inc. (OPDI)

OPDI, a wholly-owned subsidiary of OLI, handles property development. Its present landholdings include properties in Batangas and San Vicente, Palawan.

# • A-FLOW Land I Corp. (A-FLOW)

Incorporated in 2022, this is a 60%-owned company engaged in leasing. It currently owns a 5-hectare property in Mamplasan, Laguna.

Update on Subsidiary-

# • FLT Prime Insurance Corporation (FPIC)

FPIC, a 78.77%-owned subsidiary of ALLHC, was incorporated in 1977, and engaged in non-life insurance business. With the shift to real estate as the core business of the ALLHC Group, FPIC did not comply with the paid-up capital requirement for non-life insurance companies, and applied for, and was granted in April 2017, a servicing license by the Insurance Commission (IC). In September 2020, the company requested the IC for termination of its servicing license and termination of the appointment of an overseer, which was approved by the IC on January 4, 2021. The IC also agreed to release the security deposit less the amount to cover any outstanding liabilities of the company to its policyholders and creditors, and subject to submission of certain requirements. Having complied with the IC requirements, the IC required FPIC to publish the Notice to the Public on the issuance of the IC Directive declaring the insurance business in the Philippines of FPIC as officially withdrawn. The IC, in a letter dated May 27, 2021, approved the release of the security deposit subject to the condition provided in an earlier letter.

Based on the Company's Consolidated Statement of Income (Loss) for the past year, the contributions of the above subsidiaries (on a per type of business basis) to the Company's consolidated Net Income are as follows:

 Parent Company (holding company)
 - (4.66%)

 Real estate and development
 - 101.36%

 Retail electricity supply
 - 0.52%

 Storage Service
 - 2.63%

 Others
 - 0.15%

 Total
 100%

# (ii) Percentage of Sales Contributed by Foreign Sales

The Company and its subsidiaries offer their products to the domestic and foreign market. In 2022, sales of industrial lots and lease of warehouses were mainly to the domestic market.

#### (iii) <u>Distribution Methods</u>

ALLHC companies doing real estate and logistics-related business, including cold logistics, market their products either through direct selling to individual or corporate buyers, or through brokers.

#### (iv) New Products or Services

In 2022, the Group expanded its real estate logistics operations with the acquisition of a ready-built facility in Santo Tomas, Batangas and a cold storage facility in Mandaue, Cebu. The development of Batangas Technopark in Padre Garcia, Batangas is underway.

The Group has entered into joint venture agreement with A-FLOW Digital Infrastructure for the development of data center campuses in the country. The first 36MW-IT capacity data center project will be established in Mamplasan, Biňan, Laguna, with an initial roll-out of 6MW.

# (v) Competition

The Company competes with other investment holding companies in the Philippines in terms of investment prospects. The Company's core businesses continue to compete in their respective industries. However, competition is kept mainly on a domestic level. The competition of the Company's present core businesses are as follows:

- 1. OLI which operates mall and offices in South Park Center faces competition from other mall and office lessors.
- 2. TPI operates Tutuban Center in Manila and competes with retail operators in Divisoria and Manila area.
- 3. LTI and URDC compete with other industrial park and warehouse developers.
- LCVI faces competition from other warehouse lessors.
- 5. OPDI faces competition with other real estate developers.
- 6. EPMI faces competition with cold storage facilities operators and other warehouse lessors.

# (vi) Purchases of Raw Materials and Supplies

The Company's supplies are purchased on a competitive basis from accredited local suppliers.

# (vii) <u>Customers</u>

ALLHC has a broad market base for its numerous product lines and is not dependent on a single customer or group of customers.

For malls leasing, customers include wholesalers, retailers, and mall shoppers. For office leasing, a number of locators occupy available spaces to date. For industrial parks, standard factory buildings and cold storage facilities, customers are both domestic and foreign locators. OPDI's customers include middle income lot buyers.

# (viii) Transactions with and/or Dependence on Related Parties

The Company has limited transactions and/or dependence on its shareholders and/or related parties in view of existing laws on disclosure and/or requirement for prior approval of appropriate government agencies. Transactions with related parties are usually in the form of intercompany loans and advances and land development works in the ordinary course of business.

# (ix) Franchise

The Company's products are not covered by any franchise.

# (x) Government Approvals for Principal Services

EPMI holds a license to operate as Retail Electricity Supplier until March 19, 2027 from the Energy Regulatory Commission.

# (xi) Effect of Existing or Probable Governmental Regulations

Governmental regulations which affected or were expected to affect the operations or business of ALLHC and certain of its subsidiaries are as follows:

- (a) Government approval of any increase in the prices of electricity and water may have an adverse impact on the operations as it will directly increase utilities and overhead expenses (including common usage service area expenses).
- (b) The Philippine Economic Zone Authority (PEZA) accreditation and other tax incentives may attract potential locators in the industrial parks and standard factory buildings of the Group.

# (xii) Research and Development Activities

The Company has no research and development activities.

# (xiii) Costs and Effects of Compliance with Environmental Laws

Operations may be affected by the implementation of R.A. 8749 (Philippine Clean Air Act of 1999) and other environmental laws. The Group ensures that the development of industrial parks and standard factory buildings comply with the requirements of the Department of Environment and Natural Resources and related agencies. As part of the sustainability efforts, the Group has started to shift to the use of renewable sources of energy for its operations in its malls and cold logistics facility.

# (xiv) Employees

As of December 31, 2022, the employees of ALLHC were as follows:

Executives\* - 0
Managers - 16
Staff - 21
----Total 37

The Company has no workers' union.

As of March 31, 2023, the total number of ALLHC employees is 37.

# (xv) Risks

In 2022, the Company identified the following as top 3 significant risks faced by the Company and its subsidiaries: (i) Risk of Marginalization by Competitors, (ii) Project Execution and Timely Delivery Risk; and (iii) Government/ Political Risk.

Marginalization is due to the growth in the real estate logistics sector which may result in oversupply. As the Company expanded its product portfolio, the level of competition also increased. As counter measures, the Company continuously monitors the price competitiveness of its developments and the quality of its customer service, explores new business platforms to add to the Company's portfolio, and reviews the merchant mix in the malls and leasing formats and non-traditional concepts.

Project Execution and Timely Delivery Risk refer to macroeconomic and geopolitical challenges which bring about rising cost of materials prices, manpower scarcity which result in more pressure on project costs, quality standards and delivery commitments. To mitigate this risk, the Company implements pre-construction initiatives and contractor/vendor screening, conducts on-the-spot checks to ensure project monitoring and enhancing procurement by improving contracts by providing safeguards against delays.

Government/political risks include changes in political landscape and regulatory requirements. The Company recognizes that political developments cause volatilities in the market and changes in the government's policies and programs which may affect operations or forward plans. To mitigate such risk, the Company ensures compliance with relevant laws, policies and regulations, and actively monitored changes in pertinent policies and amendments, maintain open lines of communication with government units and agencies, and exercise transparency in disclosing business information in an accurate and timely manner.

# Item 2. Properties

The Company shares a portion of leased office space with its subsidiaries at 3<sup>rd</sup> Floor Glorietta 5, Ayala Center, Makati City.

OLI's commercial buildings consist of a 5-storey shopping center and a 6-storey business processes outsourcing office (South Park Center) are located along National Road, Alabang, Muntinlupa City.

TPI is the lessor of retail spaces in Tutuban Center, which has a GLA of about 37,000 square meters, excluding leasehold spaces. Tutuban Center sits on about 8.5 hectares (has.) out of a 20-hectare property owned by the Philippine National Railways (PNR) being leased by TPI (includes land use and air rights) until 4 September 2039.

<sup>\*</sup> The executives of ALLHC are employees of ALI.

SEC Form 17-A AyalaLand Logistics Holdings Corp. Page 8

LTI holds office at the 2<sup>nd</sup> Floor of its Administration Building 1 located at North Main Avenue, Laguna Technopark, Biñan, Laguna. LTI has standard factory buildings (SFBs) for lease in Biñan, Laguna; Naic, Cavite; and Porac, Pampanga. Its ongoing industrial park developments include the 166-hectare Cavite Technopark in Naic, Cavite, and the 62-hectare Laguindingan Technopark in Habini Bay, Laguindingan, Misamis Oriental.

EPMI owns two cold storage facilities in Biñan, Laguna. ALogis Artico Biñan 1 sits on a 11,800-sqm. property, while ALogis Artico Biñan 2 sits on a 7,527 sqm. property. EPMI acquired its third cold storage facility in Mandaue, Cebu, now called ALogis Artico Mandaue, located on a 2,800-sqm. property.

LCVI's warehouses are located on its 14-hectare property in Calamba, Laguna. Renovation works for select warehouses in ALogis Calamba are ongoing.

URDC owns Pampanga Technopark located in Mabalacat, Pampanga which spans 270 hectares.

OPDI has the following properties/projects: (a) about 31 hectares raw land in Kay-Anlog, Laguna; (b) ridge area near Homelands Subdivision, with an area of 21,148 sqm.; (c) 7,418-sqm. property known as the MARFA area at the back of The Homelands, which is for development; (d) a 31,087-sqm. industrial lot in Calamba, Laguna; (e) a 23,301-sqm. industrial lot in Calamba, Laguna; and (e) a 58,800-sqm. beach property in San Vicente, Palawan

The transfer of OPDI's real properties located in Sto. Tomas, Batangas, with an aggregate area of 6,648 sqm. to buyer is still in process. THC has a 1,095-sqm. property in Sto. Tomas, Batangas.

A-FLOW Land I Corp. holds title to a 5-hectare property in Mamplasan, Biňan, Laguna.

# Item 3. Legal Proceedings

a. FLT Prime Insurance Corporation vs. Solid Guaranty, Inc.
Civil Case No. 14-381
(Makati RTC Branch 59) CA
G.R. CV No. 110458 SC
G.R. No. 248094

For: Recovery of Sum of Money and Damages

\_\_\_\_\_

Status: Supreme Court (SC) reversed and set aside the Decision of the Court of Appeals and remanded the case to the RTC for continuation of the trial. FPIC filed Motion for Reconsideration.

On 2 April 2014, a complaint for recovery of sum of money and damages was filed by FPIC against its reinsurer, Solid Guaranty, Inc. (SGI), in view of the latter's refusal to pay the amount of P10,721,938.50 representing SGI's 45% share in the final settlement amount paid by FPIC to its assured Top Forest Developers, Inc.

Defendant SGI filed its Answer with Counterclaim dated 21 May 2014, and a Motion to Set Case for Preliminary Hearing Based on Affirmative Defenses dated 21 May 2014 which motion was denied for utter lack of merit.

Subsequently, Defendant filed a Motion to Dismiss (MTD) which was denied by the court. The case was referred to Judicial Dispute Resolution (JDR) hearing. Since the parties failed to reach a settlement, the case proceeded and was re-raffled to Regional Trial Court (RTC) of Makati Branch 59.

Defendant filed a MTD while FPIC filed a Motion for Summary Judgment. On 26 July 2017, the court issued a Resolution which denied Defendant's MTD and granted FPIC's Motion, and judgment was rendered in favor of plaintiff FPIC and ordered defendant to pay the amount of P10,721,938.50 with interest for the delay at the rate of 13.71% per annum commencing on 7 January 2011 until fully paid, attorney's fees in the amount of P500,000.00, and costs of suit.

Defendant filed a Motion for Partial Reconsideration (MPR) (which was denied by the court. Defendant filed an appeal with the CA. The CA-Special Third Division issued a Resolution dated 3 July 2019 which denied the MR for lack of merit. Defendant-appellant filed a Petition for Review (PR) to the SC questioning the CA resolution.

On October 16, 2019, the First Division of the Supreme Court issued a Resolution, without giving due course to the PR, requiring the respondent FPIC to Comment thereon. FPIC filed its Comment to the defendant's PR.

The SC issued a Resolution dated November 11, 2021 which granted the PR and reversed the CA Resolution dated 3 July 2019 and the RTC Decision dated April 16, 2019. The SC ruled that summary judgment is not proper in this case where the reinsurer consistently disputed the data and records used for valuation of the assured's claim, and that the CA erred in sustaining the trial court's summary judgment that automatically applied the follow the fortunes clause despite allegations of excessive and inflated valuation of loss. The SC ordered that the case be remanded to the RTC for continuation of trial and proper disposition of the case.

FPIC filed a Motion for Reconsideration dated June 4, 2022 of the SC Resolution dated November 11, 2021, which is pending resolution with the SC to date.

# Item 4. Submission of Matters to a Vote of Security Holders

The following items will be submitted for approval of the stockholders:

- a. Approval of the minutes of Annual Stockholders' Meeting (ASM) held on April 21, 2022 covering the following matters:
  - (i) Approval of minutes of the 2021 annual stockholders' meeting;
  - (ii) Annual Report for calendar year 2021 (including consolidated audited financial statements (FS) for the calendar year ended December 31, 2021);
  - (iii) Ratification of all acts and resolutions of the Board of Directors and Management beginning April 21, 2021 until April 21, 2022;
  - (iv) Approval of the Amendment of the Articles of Incorporation, specifically the Seventh Article, to increase the authorized capital stock of the Corporation of up to Php10 Billion through: (1) the creation of up to Php5 Billion non-voting preferred shares with par value of Php1.00 per share, and (2) the increase of Php5 Billion common shares, with par value of Php1.00 per share, and delegation to the Board of Directors of the final terms of the issuance of the shares and the features of the preferred shares, the implementation of the proposed increase in authorized capital stock and the creation of the preferred shares
  - (iv) Election of directors (including the Independent Directors)
  - (v) Appointment of external auditor and fixing of its remuneration
  - (vii) Other Matters (stockholder's queries)

Copy of the 2022 ASM minutes was posted on the Company's website within five (5) business days from ASM date and may be accessed at <a href="https://www.ayalalandlogistics.com/wp-content/uploads/2022/04/ALLHC-Minutes-ASM-21Apr22.pdf">https://www.ayalalandlogistics.com/wp-content/uploads/2022/04/ALLHC-Minutes-ASM-21Apr22.pdf</a>

The minutes contain the following information:

- 1. A description of the voting and vote tabulation procedures used in the meeting;
- 2. The percentage of the voting shares of stockholders who attended and participated in the meeting;
- 3. The matters discussed and resolutions reached;
- 4. A record of the voting results for each agenda item;
- 5. A list of the directors, officers and the percentage of outstanding and voting shares of stockholders who attended and participated in the meeting; and
- 6. A description of the opportunity given to stockholders to ask questions and a record of the questions asked and answers given.
- b. Approval of the annual report of Management for the year ended December 31, 2022, including the Company's 2022 audited consolidated financial statements and supplementary schedules.

Except for above matters taken up during the annual stockholders' meeting, there was no other matter submitted to a vote of the security holders of the Company during the period covered by this report.

#### PART II - OPERATIONAL AND FINANCIAL INFORMATION

# Item 5. Market for Issuer's Common Equity and Related Stockholder Matters

#### a. <u>Market Information</u>

The Company's Common Shares are listed and principally traded in the PSE. The high and low sales prices\* of the

Company's securities for each quarter are indicated in the table below:

		High	Low
Calendar Year	2023		
1 <sup>st</sup> Quarter	(JanMar. 2023)	₽3.44	<del>P</del> 2.81
Calendar Year	· <u>2022</u>		
1 <sup>st</sup> Quarter	(Jan Mar. 2022)	₽6.80	₽3.80
2 <sup>nd</sup> Quarter	(Apr June 2022)	5.09	3.10
3 <sup>rd</sup> Quarter	(Jul Sept. 2022)	3.85	2.85
4 <sup>th</sup> Quarter	(Oct Dec. 2022)	3.37	2.88
Calendar Year	· <u>2021</u>		
1 <sup>st</sup> Quarter	(Jan Mar. 2021)	₽3.80	₽2.55
2 <sup>nd</sup> Quarter	(AprJune 2021)	4.15	2.90
3 <sup>rd</sup> Quarter	(Jul- Sept 2021)	5.86	3.73
4 <sup>th</sup> Quarter	(Oct Dec. 2021)	6.73	5.06

<sup>\*</sup>provided by PSE Corporate Planning and Research Department/ PSE Market Information

Stock price as of latest practicable trading date of 11 April 2023 is P2.89 per share.

# b. Holders

As of March 31, 2023, the Company has 727 stockholders. The following are the top 20 stockholders of the Company based on the records of the Company's Stock and Transfer Agent, Stock Transfer Service, Inc.:

	Name	Number of Shares	Percentage (%)
1	Ayala Land, Inc.	4,467,752,834	70.899
2	PCD Nominee Corporation (Filipino)	1,120,356,596	17.779
3	F. Yap Securities, Inc.	249,854,100	3.965
4	ESOWN Administrator 2019	103,398,180	1.641
5	PCD Nominee Corporation (non-Filipino)	93,086,427	1.477
6	Orion Land Inc.	49,444,216	0.785
7	ESOWN Administrator 2018	24,666,300	0.391
8	YHS Holdings Corporation	22,900,000	0.363
9	Caridad Say	22,370,000	0.355
10	SEC Account FAO: Various Customers of	18,076,380	0.287
	Guoco Securities (Philippines), Inc.		
11	David C. Go	16,000,000	0.254
12	Victor Say	15,000,000	0.238
13	Vichelli Say	10,000,000	0.159
14	Coronet Property Holdings Corp.	6,000,000	0.095
15	Federal Homes, Inc.	5,492,000	0.087
16	Eleonor Go	5,400,000	0.086
17	PLLIM Investments, Inc.	4,600,000	0.073
18	Dao Heng Securities (Phils.), Inc.	4,015,000	0.064
19	Kristine Chai Gaisano	3,900,000	0.062
20	Felipe Yap	3,010,000	0.048

# c. <u>Dividends</u>

There were no dividend declarations for the years 2020 to 2022.

# Dividend Policy

As provided in the By-laws, dividends shall be declared only from surplus profit and shall be payable at such times and in such amounts as the Board of Directors may determine. The dividends shall be payable in cash or in shares of stock from the unissued stock of the Company, or both as the Board may determine. No dividend shall be declared

that will impair the capital of the Company.

Cash dividends are subject to the approval of the Board of Directors but no stockholder approval is required. For stock dividends, approval of the Board and the stockholders holding two-thirds of the capital stock of the Company are required.

# d. Recent Sales of Unregistered Securities

The Company has not sold any unregistered securities within the past three fiscal years.

The Company issued common shares under its Employees Stock Ownership Plan (Tranche 2) in 2018 as stated in Item10 (c) below. The corresponding request for exemption from the registration requirement of the ESOWN Plan shares was filed with, and approved by, the SEC in October 2017. The SEC approved the exemption under Sec. 10.2 of the Securities Regulation Code (SRC) as the issuance of the shares was of limited character and limited only to the qualified employees of the issuer and registration was not necessary for interest of the public and protection of the investors. Listing of the shares under Tranche 2- First Availment was approved by the PSE in 2019. The application for listing of shares under Tranche 2-Second Availment has been filed and pending with the PSE.

In June 2019, the Company issued 1,225,370,620 shares to ALI pursuant to the Deed of Exchange executed in April 2018. The exchange of shares was with a stockholder exclusively.

In September 2019, the Company issued 49,444,216 shares from its unissued and unsubscribed shares to its subsidiary, Orion Land Inc. The sale was an exempt transaction under Sec. 10.1 (e) of the SRC as it was a sale of capital stock to its own stockholders exclusively, where no commission other remuneration is paid or given directly in connection with the sale of capital stock. The Company has applied for the listing of said shares with the PSE.

In 2019, the Company issued a call for payment of unpaid subscriptions (excluding ESOWN shares). In 2020, the Company held a public auction of the delinquent shares. Another auction of delinquent shares was scheduled in September 2021 but was cancelled due to government-imposed health restrictions. The re-auction of the remaining delinquent shares is for evaluation of the Board.

# Item 6. Management's Discussion and Analysis or Plan of Operation

# Review of 2022 Consolidated Results of Operations versus 2021

For the year ended 31 December 2022, AyalaLand Logistics Holdings Corp. ("ALLHC" or the "Group") registered P4.21 billion in revenues while net income grew by 29% to P1.01 billion from P0.78 billion in 2021. The overall performance was driven by steady demand for industrial lots and improved performance of its leasing businesses.

Earnings per share for the year ended 31 December 2022 was P0.16 which was 29% higher than P0.12 last year.

#### **Business Segments**

The breakdown of the revenues are as follows:

	Amount – P' million							
Segment	2022	2021	2022 vs. 2021	Change				
Real estate sales	2,354.3	2,052.9	301.4	15%				
Rental and storage services	1,579.1	1,177.5	401.7	34%				
Sale of electricity	274.7	1,066.2	(791.5)	(74%)				
Total	4,208.1	4,296.6	(88.4)	(2%)				

**Real estate sales.** This segment pertains to sale of industrial lots. Industrial lot sales revenues stood at P2.35 billion, 15% higher compared to 2021's post of P2.05 billion.

Rental and storage services. This segment covers operations of warehouse and commercial leasing.

**Commercial leasing.** The combined revenues of Tutuban Center and South Park Center amounted to P544.1 million which was 28% higher than P425.3 million revenues last year due to the normalized mall rentals, improved

SEC Form 17-A AyalaLand Logistics Holdings Corp. Page 12

mobility, and steady office leasing revenues. Recoveries amounting to P266.0 million and P251.1 million were also recognized as part of revenues in 2022 and 2021, respectively. The Group ended with 94K square meters (sqm.) of gross leasable area (GLA).

**Warehouse leasing.** Revenues rose by 44% to P648.5 million in 2022 from P451.7 million with the contribution of additional gross leasable area and improved overall occupancy. Total warehouse GLA grew by 38% to 309k sqm from 224k in 2021.

**Cold Storage**. In 2021, the Group entered the cold storage market. Cold storage revenues in 2022 contributed P120.5 million which was 144% higher than the P49.4 million in 2021. The Group ended the year with a total pallet position count of 10,300.

**Sale of electricity.** This pertains to retail electricity supply (RES) service to industrial park locators and external commercial customers. Revenue from power was 74% down to P274.7 million due to gradual assignment of RES contracts to focus on real estate logistics business.

#### **Expenses**

Consolidated costs of real estate and services costs from rental and sale of electricity amounted to P2,643.7 million in 2022 compared to P3,151.7 million in 2021, or 16% lower, due to lower cost of purchased power service. Operating expenses of P174.1 million incurred in 2022 were 13% lower compared to P199.8 million in 2021.

# **Project and Capital Expenditures**

The Group spent P3.68 billion in capital expenditures to support the completion of new projects and aggressive expansion, of which P947.3 million was spent for land development, P1,041.8 million for building improvements, and P1,691.3 million for land acquisition.

# **Financial Condition**

Total Assets of the Group stood at P25.64 billion as of December 31, 2022, higher than P20.39 billion as of December 31, 2021 due to increase in installment receivables, land acquisitions and development, and investments in warehouse facilities.

Total liabilities increased to P12.42 billion compared to P8.42 billion last year due to additional borrowings and payables related to capital expenditures.

Total Equity registered at P13.22 billion was 10% higher than the equity of P11.97 billion last year mainly due to the impact of net income during the year and an increase in non-controlling interest.

# **Financing Through Loans**

As of December 31, 2022, the Group had outstanding loans from financial institution amounting to P2.46 billion.

#### Prospects for the future

The Group is committed to build a national footprint through key presence all over the country. As part of its short-term plans, the Group targets to continuously grow its warehouse leasable area, expand its cold storage business, and diversify its products.

# Key Variable and Other Qualitative and Quantitative Factors

Ratio	Formula	31-Dec-2022	31-Dec-2021
Current Ratio	Current Assets	1.33: 1	1.91: 1
Current Ratio	Current Liabilities	8,917,453 / 6,693,534	6,944,971 / 3,636,640
Dobt to Equity Datio	Total Liabilities	0.94: 1	0.70: 1
Debt to Equity Ratio	Equity	12,419,531 / 13,221,972	8,417,691 / 11,967,645
Not Dobt to Equity Datio	Net Liabilities	0.75: 1	0.54: 1
Net Debt to Equity Ratio	Equity	9,979,395 / 13,221,972	6,457,949 / 11,967,645

Capital Adequacy Ratio	<u>Equity</u>	0.52	0.59
	Total Assets	13,221,972/ 25,641,503	11,967,645 / 20,385,336
Book Value per Share	<u>Equity</u>	2.10	1.90
	Total # of Shares	13,221,972/ 6,301,592	11,967,645 / 6,301,592
Income per Share	Net Income Total # of Shares	0.16 1,006,881 / 6,252,148	0.12 779,966 / 6,252,148

**Current ratio** shows the Group's ability to meet its short-term financial obligation. As of 31 December 2022, the Group has P1.33 worth of current assets for every peso of current liabilities compared to P1.91 as of 31 December 2021. The Group has sufficient current assets to support its current liabilities as of the period.

**Debt to Equity ratio** indicates the extent of the Group's debt which is covered by shareholders' fund. It reflects the relative position of the equity holders. The higher the ratio, the greater the risk being assumed by the creditors. A lower ratio generally indicates greater long-term financial safety. Compared to 31 December 2021, debt-to-equity ratio was higher due to additional borrowings incurred to acquire and develop land and warehouse facilities.

**Net Debt to Equity Ratio** is a measure of the Group's financial leverage. It is calculated by dividing net liabilities over Equity. Net liabilities is the difference of Total Liabilities less deferred payables, lease liabilities and cash and cash equivalents.

**Capital Adequacy Ratio** is computed by dividing the Total Stockholders' Equity over Total Assets. It measures the financial strength of the Company. As of 31 December 2022, the Group's Capital Adequacy Ratio was slightly lower at 0.52 compared to same period last year's 0.59.

**Book value per share** measures the recoverable amount in the event of liquidation if assets are realized at book value. As of 31 December 2022, the Group's book value per share of P2.10 was slightly higher than as of 31 December 2021.

**Income per share** is calculated by dividing net income by the weighted average number of shares issued and outstanding. As of 31 December 2022, the Group reported a P0.16 income per share which was 29% higher than last year.

(i) Any known trends, demands, commitments, events or uncertainties that will have a material impact on issuer's liability.

There are no known trends or any known demands, commitments, events or uncertainties that will result in or that are reasonably likely to result in the Company and its subsidiaries' liquidity increasing or decreasing in any material way.

(ii) Events that will trigger direct or contingent financial obligation that is material to the Group, including any default or acceleration of an obligation.

There are no known events that will trigger direct or contingent financial obligation that is material to the Group, including any default or acceleration of an obligation.

(iii) Material off-balance sheet transactions, arrangements, obligations (including contingent obligations), and other relationships with unconsolidated entities or other persons created during the reporting period.

There are no known off-balance sheet transactions, arrangements, obligations (including contingent obligations), during the period.

(iv) Any material commitments for capital expenditures, the general purpose of such commitments, and the expected sources of funds for such expenditures.

For 2022, the Group's budgeted total capital expenditures was P4.20 billion for projects, and it spent P3.68 billion as of 31 December 2022 for land acquisition and development, investment in buildings and improvements. This was financed through internally generated funds, bank loan and advances.

(v) Any known trends, events or uncertainties that have had or that are reasonably expected to have a material favorable impact on net sales or revenues or income from continuing operations

# should be described.

The Group did not have any known trends, events or uncertainties that have had or that are reasonably expected to have a material favorable impact on net sales or revenues or income from continuing operations.

(vi) Any significant elements of income or loss that did not arise from the registrant's continuing operations.

The Group did not recognize income or loss during the period that did not arise from continuing operations.

- (vii) Causes of Any Material Changes from Period to Period of FS which shall include vertical and horizontal analyses of any material item (5%).
  - a. Cash and cash equivalents stood at P450.6 million, 455% higher than the P81.2 million as of 31 December 2021. Net increase in the account was mainly driven by the Group's new subsidiary.
  - b. Receivables current increased by 57% to P1,810.9 million driven by installment receivables from lot sales.
  - c. Real estate held for sale and development increased by 29% to P4,384.1 million mainly due to land acquisitions and expansion.
  - d. Amounts owed by related parties posted at P509.8 million or 59% decrease from P1,244.9 million due to principal and interest collections from intercompany loans granted to affiliates.
  - e. Other current assets increased by 66% to P1,757.4 million due to increase in the advances to suppliers and contractors.
  - Receivables net of current portion increased to P2,193.0 million or 94% higher due to installment receivables from lot sales.
  - g. Financial Assets at fair value through other comprehensive income stood at P124.2 million, 14% lower than the P144.3 million as of 31 December 2021 due to sale and maturity of investments and unrealized loss recognized for the year.
  - h. Investments in joint venture amounted to P181.1 million given the Group's investment in its newly- entered data center business.
  - i. Right of use asset decreased by 5% to P1,135.8 million in 2022 compared to P1,200.7 million in 2021 due to recognition of depreciation.
  - Investment properties increased by 20% to P11,691.5 million due to acquisition of land for lease and additional warehouse facilities.
  - k. Property and equipment net increased from P723.4 million to P1,090.0 million, 51% higher due to additional purchase of cold storage facilities, treated as business combinations.
  - Net pension assets decreased by 9% to P10.7 million due to recognition of retirement benefit expense.
  - m. Deferred income tax assets net increased by 78% from P69.8 million to P124.0 million mainly due additional income tax incurred and discounting of installment liabilities.
  - n. Other non-current assets posted at P173.6 million, 62% lower due to amortization of deferred input VAT on the acquisition of land and development costs.
  - Accounts payable & accrued expenses increased by 37% to P1,930.2 million from P1,411.2 million on account of additional liability incurred for the acquisition of cold storage facility and land development.

- Current portion of rental and other deposits registered at P483.8 million, 31% higher due to new tenants
- q. Current portion of lease liabilities increased by 170% to P597.7 million from P221.1 million mainly due to interest accretion during the year.
- r. Current portion of deferred rent income decreased by 37% to P6.7 million due to realization to income.
- s. Amounts owed to related parties principally consisting of interest-bearing advances and intercompany charges, increased by 131% to P3,675.2 million from P1,594.4 million as of 31 December 2021 to provide funding for capital expenditures and investments.
- t. Income tax payable amounted to nil due to enough creditable withholding tax to cover the liabilities.
- u. Rental and other deposits net of current portion registered at P298.3 million, 15% lower due to reclassification from current portion of rental and other deposits.
- v. Nontrade payable non-current increased by 275% to P977.3 million from P260.4 million in 2021 due to acquisition of land and buildings which are payable on installment.
- w. Long-term debt increased by 25% to P2,463.2 million due to availment of additional bank loan.
- x. Lease liabilities net of current portion decreased by 27% from P1,549.5 million to P1,134.8 million mainly due to reclassification from non-current to current.
- y. Retention payable net of current portion increased by 61% to P120.4 million driven by the additional cold storage facility acquisition transaction.
- z. Deferred rent income net of current portion increased to P6.1 million from P4.9 due to reclassification to current deferred rent income.
- aa. Deferred income tax liabilities net increased by 164% from P92.4 million to P244.2 million due to the impact of adjustment on the recognition of PFRS 16.
- bb. Loss on remeasurement of retirement benefits decreased by 11% to P46.0 million due to transfer of TPI employees to parent company.
- cc. Retained Earnings increased by 40% to P3,539.3 million mainly due to net income during the year.
- dd. Non-controlling interest increased by 1,195% to P258.9 million from P20.0 million in 2021 due to the 40% equity interest of the Group's partner in the new joint venture company.
- (viii) Any seasonal aspects that had a material effect on the financial condition or results of operations.

There are no known seasonal aspects that had a material effect on the financial condition or results of operations.

# Review of 2021 Consolidated Results of Operations versus 2020

For the year ended 31 December 2021, AyalaLand Logistics Holdings Corp. ("ALLHC" or the "Group") registered P4.30 billion in revenues versus P3.72 billion the year prior, or a 16% increase. Net income grew by 11% to P780 million from P703 million in 2020. The overall performance was driven by steady demand for industrial lots and increase in the company's leasable areas.

Earnings per share for the year ended 31 December 2021 was P 0.12 which was 18% higher than P0.11 last year.

# **Business Segments**

Challenged by the COVID-19 crisis, the Group's performance was driven by industrial lot sales and steady warehouse and

office leasing. The breakdown of the revenues are as follows:

	Amount – P' million							
Segment	2021	2020	2021 vs. 2020	Change				
Real estate sales	2,052.9	1,275.5	777.4	61%				
Rental and Storage services	1,177.5	872.8	304.7	35%				
Sale of electricity	1,066.2	1,568.4	(502.20)	(32%)				
Total	4,296.6	3,716.7	579.9	16%				

**Real estate sales.** This segment pertains to sale of industrial lots. Industrial lot sales revenues stood at P2.05 billion, 61% higher compared to 2020's post of P1.28 billion, with sales coming from the domestic market. In 2021, the Group sold industrial lots in Pampanga, Cavite, and Laguindingan Technoparks.

Rental and storage services. This segment covers operations of warehouse and commercial leasing.

**Commercial leasing.** The combined revenues of Tutuban Center and South Park Center amounted to P425.3 million which was 18% less than P519.6 million revenues last year due to continuing effects of the pandemic but tempered by steady office leasing revenues. Recoveries amounting to P251.1 million was also recognized as part of revenue in 2021. The Group ended with 93K square meters (sqm.) total commercial leasing gross leasable area (GLA).

**Warehouse leasing.** Growth in GLA drove revenues to increase by 28% to P451.7 million from P353.2 million in 2020. All ALogis sites were operational in 2021. The lease-out rate at yearend was at 100%.

**Cold Storage**. In 2021, the Group entered the cold storage market and acquired two existing cold storage facilities. By end of 2021, the revenues from cold storage contributed P49.4 million.

**Sale of electricity.** This pertains to retail electricity supply service to industrial park locators and external commercial customers. Revenue from power was 32% down to P1.07 billion attributable to the lower demand from customers due to the slowdown of their business operations as a result of the government-mandated quarantine and directives during declared alert levels in 2021.

#### **Expenses**

Consolidated costs of real estate and services costs from rental and sale of electricity amounted to P3,151.7 million in 2021 compared to P2,732.0 million in 2020 or 15% higher due to higher sales of industrial land sold, management fees, and depreciation.

Operating expenses of P199.8 million incurred in 2021 which was 3% lower than last year's P205.6 million, mainly driven by decrease in professional fees.

# **Project and Capital Expenditures**

The Group spent P2.5 billion in capital expenditures to support the completion of new projects and aggressive expansion, of which P329 million was spent for land development cost, P987 million for building improvements, and P1,161 million for land acquisition.

# Operations during the COVID-19 Pandemic

The country continued to experience surges in COVID-19 cases and had to grapple with the emergence of new variants of the virus in 2021. The government-imposed lockdowns and declared alert levels in various affected areas all over the country to control the spread of the infection. Mindful that the safety and well-being of its employees, workers, merchants, locators, and customers is its primary concern, the Company has taken several measures to protect its employees, suppliers, and tenants and also serve the communities where it operates:

- For employees: continued work-from-home arrangement, regular health monitoring of employees' needs and conditions through virtual meetings, conduct of meetings online, provided online training courses and webinars for its employees, on health, finance and investments, and sustainability;
- For employees and their household members: implemented a vaccination program for its employees,

- their dependents and/or household members; arranged for a vaccination booster program for its employees
- For mall merchants: rent reprieve and discounts for common area charges during the quarantine period
- For tenants and customers: the Company ensured that its properties and premises were regularly disinfected and sanitized to protect the health and safety of the tenants and customers;
- For the community: in coordination with local government units, set up Tutuban Center and South Park Center
  as vaccination sites and RT-PCR testing site, to serve the residents, customers, tenants and government
  workers in these localities; in partnership with Ayala Land's Alagang AyalaLand program, supplied food
  and necessities to community pantries and distribution drives in Cavite, Laguna, Pampanga and Laguindingan.

Towards the last quarter of 2021, the Company has adopted a work schedule that allows employees to report to the office on alternate days but ensured that all government-imposed health protocols are observed for the safety and well-being of its employees.

# **Financial Condition**

The COVID-19 pandemic resulted to a slowdown of operations but ALLHC's balance sheet remained healthy with enough capacity to undertake its growth plan and meet existing obligations.

Total Assets of the Group stood at P20.39 billion as of 31 December 2021, slightly higher than P19.35 billion as of 31 December 2020.

Total liabilities increased to P8.42 billion compared to P7.51 billion last year due to the bank loan availment.

Total Equity registered at P11.97 billion was 1% higher than the equity of P11.84 billion last year due to impact of net income during the year negated by the decline in market value of financial asset at fair value through other comprehensive income.

# **Financing Through Loans**

As of 31 December 2021, the Group had outstanding loans from financial institution amounting to P1.97 billion.

#### **Prospects for the future**

The Group will continue to expand in key areas in the country. As part of its short-term plans, the group targets to grow its warehouse leasable area, diversify its products, explore new business such as cold storage, and look into possible partnerships.

Tutuban Center and South Park Center will continue to work on new mall offerings and bazaars, and resume full operations while observing the safety protocols for COVID-19.

# **Key Variable and Other Qualitative and Quantitative Factors**

Ratio	Formula	31-Dec-2021	31-Dec-2020
Current Ratio	Current Assets	1.91: 1	1.35: 1
	Current Liabilities	6,944,971 / 3,636,640	6,664,248 / 4,921,888
Debt to Equity	Total Liabilities	0.70: 1	0.63: 1
Ratio	Equity	8,417,691 / 11,967,645	7,513,456 / 11,840,774
Net Debt to Equity	Net Liabilities	0.54: 1	0.46: 1
Ratio	Equity	6,457,949 / 11,967,645	5,451,229 / 11, 840,774
Capital Adequacy	<u>Equity</u>	0.59	0.61
Ratio	Total Assets	11,967,645 / 20,385,336	11,840,774 / 19,354,230
Book Value per	<u>Equity</u>	1.90	1.88
Share	Total # of Shares	11,967,645 / 6,301,592	11,840,774/ 6,301,592
Income per Share	Net Income	0.12	0.11
	Total # of Shares	779,966 / 6,252,148	702,808 / 6,252,148

**Current ratio** shows the Group's ability to meet its short-term financial obligation. As of 31 December 2021, the Group has P1.91 worth of current assets for every peso of current liabilities as compared to P1.35 as of 31 December 2020. The Group has sufficient current assets to support its current liabilities as of the period, higher than last year.

**Debt to Equity ratio** indicates the extent of the Group's debt which is covered by shareholders' fund. It reflects the relative position of the equity holders. The higher the ratio, the greater the risk being assumed by the creditors. A lower ratio generally indicates greater long-term financial safety. Compared to 31 December 2020, debt-to-equity ratio was higher due to availment of bank loan.

**Net Debt to Equity Ratio** is a measure of the Group's financial leverage. It is calculated by dividing net liabilities over Equity. Net liabilities is the difference of Total Liabilities less deferred payables, lease liabilities and cash and cash equivalents. Compared to 31 December 2020, net debt-to-equity ratio was higher due to long term loans.

**Capital Adequacy Ratio** is computed by dividing the Total Stockholders' Equity over Total Assets. It measures the financial strength of the Company. As of 31 December 2021, the Group's Capital Adequacy Ratio was slightly lower at 0.59 compared to same period last year's 0.61.

**Book value per share** measures the recoverable amount in the event of liquidation if assets are realized at book value. As of 31 December 2021, the Group's book value per share of P1.90 was slightly higher than as of 31 December 2020.

**Income per share** is calculated by dividing net income by the weighted average number of shares issued and outstanding. As of 31 December 2021, the Group reported a P0.12 income per share which was 11%, higher than last year.

(i) Any known trends, demands, commitments, events or uncertainties that will have a material impact on issuer's liability.

There are no known trends or any known demands, commitments, events or uncertainties that will result in or that are reasonably likely to result in the Company and its subsidiaries' liquidity increasing or decreasing in any material way.

(ii) Events that will trigger direct or contingent financial obligation that is material to the Group, including any default or acceleration of an obligation

There are no known events that will trigger direct or contingent financial obligation that is material to the Group, including any default or acceleration of an obligation.

(iii) Material off-balance sheet transactions, arrangements, obligations (including contingent obligations), and other relationships with unconsolidated entities or other persons created during the reporting period.

There are no known off-balance sheet transactions, arrangements, obligations (including contingent obligations), during the period.

(iv) Any material commitments for capital expenditures, the general purpose of such commitments, and the expected sources of funds for such expenditures.

For 2021, the Group's budgeted total capital expenditures was P3.8 billion for projects and spent P2.5 billion as of 31 December 2021 for land development, building improvements, and land acquisition. This was financed through internally generated funds, bank loan and advances.

(v) Any known trends, events or uncertainties that have had or that are reasonably expected to have a material favorable impact on net sales or revenues or income from continuing operations should be described.

The continuing COVID-19 crisis will continue to impact on net sales or revenues from continuing operations especially for commercial leasing and power segments. With the development and availability of vaccines for COVID-19 in the country, it is expected that businesses will gradually return to pre-COVID levels.

(vi) Any significant elements of income or loss that did not arise from the registrant's continuing operations.

The Group did not recognize income or loss during the period that did not arise from continuing operations.

# (vii) Causes of Any Material Changes from Period to Period of FS which shall include vertical and horizontal analyses of any material item (5%).

- a. Cash and cash equivalents stood at P81.3 million, 54% lower than the P177.4 million as of 31 December 2020. Net decrease in cash was mainly driven by spend for capital expenditures and payment of obligations.
- b. Receivables- current decreased by 14% to P1,154.6 million due to collection of receivables from lot sales and tenants.
- c. Real estate held for sale and development increased by 5% mainly due to Pampanga Technopark land acquisitions and expansion.
- d. Amounts owed by related parties posted at P1,244.9 million or 35% increase from P921.8 million due to intercompany loans granted to affiliates.
- e. Other current assets net increased by 9% due to increase in the advances to suppliers and contractors.
- f. Right of use asset decreased by 5% to P1,200.7 million in 2021 compared to P1,267.4 million in 2020 due to recognition of depreciation.
- g. Receivables-net of current portion increased to P1,128.0 million or 55% higher due to installment receivables from lot sales and tenants.
- Deferred income tax assets increased by 20% from P58.23 million to P69.8 million due mainly to provision on NOLCO.
- Financial Assets at fair value through other comprehensive income stood at P144.3 million, 76% lower than the P606.43 million as of 31 December 2020 due to impairment provision of Cyber Bay shares as the trading of said shares was suspended.
- Property & equipment net increased by P696.3 million to P723.46 million higher due to purchase of cold facilities during the year, treated as business combinations (see Note 13 of the Notes to FS).
- k. Net pension assets increased by 22% to P11.8 million due to additional contribution to the plan.
- I. Other non-current assets posted at P451.7 million, 5% higher due to deferred input VAT on the acquisition of land and development costs.
- m. Accounts payable & accrued Expenses decreased by 15% to P1,411.2 million from P1,653.1 million due mainly due to settlement of obligation to the sellers of URDC shares and insurance claims.
- Current portion of deferred rent income decreased by 32% to P10.6 million due to realization to income.
- Income tax payable increased by 576% to P29.3 million mainly due to recognition of income tax from lot sales.
- p. Amounts owed to related parties principally consisting of interest-bearing advances and intercompany charges, decreased by 40% to P1,594.4 million from P2,674.4 million as of 31 December 2020, due to repayment.
- q. Rental and other deposits-net of current portion registered at P351.9 million, 67% higher due to reclassification from current portion of rental and other deposits
- Nontrade payable non-current was recognized in 2021 amounting to P260.4 million due to acquisition of land and buildings on installment.

- s. Long-term debt increased to P1,965.3 million due to availment of bank loan.
- t. Retention payable reduced by 33% due to repayments.
- Equity reserve increased by 6% to negative P1,693.3 million due to acquisition of remaining 5% LTI shares.
- v. Unrealized valuation loss on AFS increased by 74% to negative P1,089.7 million due to the decline in value of the Cyber Bay shares.
- w. Retained Earnings increased by 45% to P2,525.7 million due to net income during the year.
- x. Non-controlling interest decreased by 86% to P20.0 million from P138.3 million in 2020 due to acquisition of remaining 5% LTI shares.

# (viii) Any seasonal aspects that had a material effect on the financial condition or results of operations.

There are no known seasonal aspects that had a material effect on the financial condition or results of operations.

# **Latest Developments**

In February 2022, the Group acquired a 64,000-square meter ready-built facility and the land on which it stands located in the Light Industry & Science Park III in Sto. Tomas, Batangas. This brought the Group's total gross leasable area from 224,000 sqm. to 288,000 - sqm.

# Review of 2020 Consolidated Results of Operations versus 2019

For the year ended 31 December 2020, AyalaLand Logistics Holdings Corp. ("ALLHC" or the "Group") registered P3.72 billion in revenues versus P5.35 billion the year prior, experiencing a 30% drop. However, net income grew by 10% to P703 million from P641 million in 2019. The performance is driven by sale of industrial lots, stable warehouse and office leasing operations, and sale of none-core assets.

Earnings per share for the year ended 31 December 2020 was P0.11 which was 10% higher than P0.10 last year.

# **Business Segments**

Challenged by the COVID-19 crisis, the Group's performance was driven by industrial lots sales and steady warehouse and office leasing. The breakdown of the revenues are as follows:

		Amount – P' million					
Segment	2020	2019	2020 vs. 2019	Change			
Real estate sales	1,275.5	1,809.1	(533.6)	(29%)			
Rental	872.8	1,140.9	(268.1)	(23%)			
Sale of electricity	1,568.4	2,396.0	(827.6)	(35%)			
Total	3,716.7	5.346.0	(1,629.3)	(30%)			

**Real estate sales.** This segment pertains to sale of industrial lots. Industrial lot sales revenues stood at P1.28 billion, 29% lower compared to 2019's post of P1.81 billion, with sales coming from the domestic market. In 2020, the Group sold industrial lots in Pampanga, Cavite, and Laguindingan.

Rental. This segment covers operations of warehouse and commercial leasing.

**Commercial leasing.** The combined revenues of Tutuban Center and South Park Center amounted to P519.6 million which was 39% less than P854.2 million revenue last year due to rent reprieve but tempered by steady office leasing revenues. The Group ended with 90K sqm total commercial leasing GLA and lease-out rate of 80% versus 92% last year.

SEC Form 17-A AyalaLand Logistics Holdings Corp. Page 21

**Warehouse leasing.** Growth in GLA drove revenues to increase by 23% to P353.2 million from P286.7 million in 2019. ALogis Alviera, ALogis Biñan and ALogis Naic were operational in 2020 since its deliveries in Q1 2019. The lease-out rate for all warehouses was at 81%.

**Sale of electricity.** This pertains to retail electricity supply service to industrial park locators and external commercial customers. EBITDA margin registered at 3%. Revenue from power was 35% down to P1,568 million due to the lower demand from customers as many businesses slowed down or closed as a result of the government-mandated community quarantine (CQ) for most part of 2020.

#### **Expenses**

Consolidated costs of real estate and services costs from rental and sale of electricity amounted to P2,732.0 million in 2020 compared to P3,974.8 million in 2019 or 31% lower due to lower sales of industrial land sold and power sale, management fees, and depreciation, as a consequence of the series of CQs.

Operating expenses of P205.6 million incurred in 2020 which was lower than last year of P292.4 million mainly driven by set up of provisions for impairment losses and lower taxes and licenses.

# **Project and Capital Expenditures**

The Group spent P1 billion in capital expenditures to support the completion of new projects and aggressive expansion, of which P42 million was spent for land development cost, P750 million for building improvements, and P208 million for land acquisition.

# Operations during the COVID-19 Pandemic

With the implementation of CQs which started mid-March 2020, the Company's priority was to ensure the safety and well-being of its employees, workers, merchants, locators, and customers.

Initiatives taken by the Company include:

- For employees: work-from-home arrangement, regular staff meetings to monitor staff needs and conditions, and online training courses for its employees.
- For workers: financial assistance and basic needs and amenities to front-liners on-duty.
- For mall merchants: rent reprieve and discounts for common area charges during the CQ period
- For medical front-liners: employees helped fund three (3) hospitals designated as COVID centers through ALI's fundraising campaign, *Ayala Land Pays It Forward*, and assisted in the procurement of much needed medical equipment and supplies for these hospitals.
- For customers: to ensure health and safety, the Company's properties and premises were regularly disinfected and sanitized.

Towards the end of 2020, as businesses slowly re-open, the Company has adopted a work schedule for the re-integration of its employees in its offices and ensured that the government-imposed health protocols in its establishments are observed for the safety and well-being of its customers and tenants.

# **Financial Condition**

The COVID-19 pandemic resulted to a slowdown of operations but ALLHC's balance sheet remained healthy with enough capacity to undertake its growth plan and meet existing obligations.

Total Assets of the Group stood at P19.35 billion as of 31 December 2020, slightly lower than P19.37 billion last year.

Total liabilities decreased to P7.51 billion versus P8.19 billion last year due to the settlement of installment due to the purchase of URDC.

The impact of adoption of new accounting standard for leases in 2020 resulted to the recognition of P1.27 billion right-of- use asset and P1.75 billion lease liabilities.

Total Equity registered at P11.84 billion was 6% higher than the equity of P11.18 billion last year due to impact of net income during the year negated by the decline in market value of financial asset at fair value through other

# **Financing Through Loans**

As of 31 December 2020, the Group had no outstanding loans from any financial institution.

# Prospects for the future

The Group will continue to pursue its vision of energizing and supporting communities in key areas across the country. Tutuban will continue to work on new mall offerings and bazaars, and full operations while observing the safety protocols for COVID-19. South Park will continue with its transformation into a mixed-use development, conversion of retail spaces to storage areas and launching of new mall merchants.

As part of its short-term plans, the Group will continue to increase in gross leasable area in warehousing with expansion and look into possible new businesses or potential partnerships.

#### **Key Variable and Other Qualitative and Quantitative Factors**

Ratio	Formula	31-Dec-2020	31-Dec-2019
Current Ratio	Current Assets	1.35: 1	1.09: 1
	Current Liabilities	6,664,248 / 4,921,888	6,038,158 / 5,554,888
Debt to Equity	Total Liabilities	0.63: 1	0.73: 1
Ratio	<u>Equity</u>	7,513,456 / 11,840,774	8,192,312 / 11,176,197
Capital Adequacy	<u>Equity</u>	0.61	0.58: 1
Ratio	Total Assets	11,840,774 / 19,354,230	11,176,197 / 19,368,509
Book Value per	<u>Equity</u>	1.88	1.77
Share	Total # of Shares	11,840,774/ 6,301,592	11,176,197 / 6,301,592
Income per Share	Net Income	0.11	0.10
	Total # of Shares	681,962 / 6,252,148	595,838 / 6,226,225

**Current ratio** shows the Group's ability to meet its short-term financial obligation. As of 31 December 2020, the Group has P1.35 worth of current assets for every peso of current liabilities as compared to P1.09 as of 31 December 2019. The Group has sufficient current assets to support its current liabilities as of the period, slightly higher than last year.

**Debt to Equity ratio** indicates the extent of the Group's debt which is covered by shareholders' fund. It reflects the relative position of the equity holders. The higher the ratio, the greater the risk being assumed by the creditors. A lower ratio generally indicates greater long-term financial safety. Compared to 31 December 2019, debt-to-equity ratio was lower.

**Capital Adequacy Ratio** is computed by dividing the Total Stockholders' Equity over Total Assets. It measures the financial strength of the Company. As of 31 December 2020, the Group's Capital Adequacy Ratio was slightly higher at 0.61 compared to same period last year's 0.58.

**Book value per share** measures the recoverable amount in the event of liquidation if assets are realized at book value. As of 31 December 2020, the Group's book value per share of P1.88 was 6.2% higher than as of 31 December 2019.

**Income per share** is calculated by dividing net income by the weighted average number of shares issued and outstanding. As of 31 December 2020, the Group reported a P0.11 income per share which was 10%, higher than last year.

(i) Any known trends, demands, commitments, events or uncertainties that will have a material impact on issuer's liability.

There are no known trends or any known demands, commitments, events or uncertainties that will result in or that are reasonably likely to result in the Company and its subsidiaries' liquidity increasing or decreasing in any material way.

(ii) Events that will trigger direct or contingent financial obligation that is material to the Group, including any default or acceleration of an obligation

There are no known events that will trigger direct or contingent financial obligation that is material to the Group, including any default or acceleration of an obligation.

(iii) Material off-balance sheet transactions, arrangements, obligations (including contingent obligations), and other relationships with unconsolidated entities or other persons created during the reporting period.

There are no known off-balance sheet transactions, arrangements, obligations (including contingent obligations), during the period.

(iv) Any material commitments for capital expenditures, the general purpose of such commitments, and the expected sources of funds for such expenditures.

For 2020, the Group's budgeted total capital expenditures was P2.16 billion for projects and spent P 1 billion as of 31 December 2020 for land development, building improvements, and land acquisition. This was financed through internally generated funds and advances.

(v) Any known trends, events or uncertainties that have had or that are reasonably expected to have a material favorable impact on net sales or revenues or income from continuing operations should be described.

The COVID-19 crisis and government-mandated CQ are expected to have an impact on net sales or revenues from continuing operations especially for commercial leasing and power segments. With the development and availability of vaccines for COVID-19 in the country, it is hoped that businesses will gradually return to pre-COVID levels.

(vi) Any significant elements of income or loss that did not arise from the registrant's continuing operations.

The Group did not recognize income or loss during the period that did not arise from continuing operations.

- (vii) Causes of Any Material Changes from Period to Period of FS which shall include vertical and horizontal analyses of any material item (5%).
  - a. Financial Assets at fair value through other comprehensive income stood at P606.4 million, 5.9% lower than the P644.7 million as of 31 December 2019.
  - b. FVPL Investments posted a 5.8% increase mainly due to market value adjustment as of year-end.
  - c. Amounts owed by related parties posted at P921.8 million or 16.9% increase from P788.5 million as of 31 December 2019 due to intercompany loans granted to affiliates.
  - d. Receivables-net of current portion increased to P728.5 million or 51.7% higher due to installment receivables from lot sales.
  - e. Property & equipment at cost decreased to P27.2 million or 28.3% due to depreciation and amortization during the year.
  - f. Software costs decreased by 69.8% to P0.43 million due to depreciation during the year.
  - g. Deferred tax assets increased from P24.3 million to P58.2 million due mainly provision on impairment of accounts receivables. Due to the impact of reduced provision on impairment of accounts receivables, thus, related deferred tax assets decreased.
  - h. Accounts Payable & Accrued Expenses decreased by 38.1% to P1,653.1 million from P2,773.2 million due mainly due to installment obligation to the sellers of URDC shares.
  - i. Current portion of deferred rent income increased to P15.60 million due to advance payment of rent by tenants.

- j. Amounts owed to related parties principally consisting of interest-bearing advances and intercompany charges, increased by 15.4% to P2,674.4 million from P2,317.2 million as of 31 December 2019 which was used to fund land acquisitions and development costs.
- k. Slight increase in Total Lease liabilities by 1.0% from P1,733.45 million to P1,751.37 million.
- Rental and other deposits-net of current portion registered at P210.4 million, 10.3% lower due to reclassification from current portion of rental and other deposits which decreased by 4.9% from P517.86 million to P492.53 million.
- m. Deferred income tax liability net decreased by 11.1% from P125.2 million to P111.3 million due to the impact of adjustment on the recognition of PFRS 16.
- Unrealized valuation loss on AFS increased to negative P626.7 million or 6.6% due to the decline in value of the Cyber Bay shares.
- p. Retained Earnings increased to P1,737.7 million or 63.0% increase due to net income during the year.

# (viii) Any seasonal aspects that had a material effect on the financial condition or results of operations.

There are no known seasonal aspects that had a material effect on the financial condition or results of operations.

#### Item 7. Financial Statements

The 2022 audited consolidated financial statements and schedules are filed with this report as indicated in the Index to Exhibits.

# Item 8. Changes in and Disagreements with Accountants on Accounting and Financial Disclosures

- a. The external auditor of the Company is the accounting firm of SyCip Gorres Velayo & Co. (SGV & Co.). The Board, upon the recommendation of its Audit Committee (composed of Mr. Rex Ma. A. Mendoza, Chairman, Atty. Renato O. Marzan and Ms. Cassandra Lianne S. Yap, members), approved the appointment of SGV & Co. as the independent auditor for 2022. Pursuant to the General Requirements of SRC Rule 68, Par. 3 (Qualifications and Reports of Independent Auditors), the Company engaged SGV & Co. as external auditor, and Mr. Carlo Paolo V. Manalang is the Partner-in-Charge for the audit years 2018 to 2022.
- b. Representatives of SGV & Co. for the most recently completed fiscal year are expected to be present at the annual stockholders' meeting. They will have the opportunity to make a statement if they so desire and are expected to be available to answer appropriate questions, if any, on the 2022 audited financial statements of the Company.

Pursuant to the General Requirements of SRC Rule 68, Par. 3 (Qualifications and Reports of Independent Auditors), the Company will appoint PwC Isla Lipana (Isla Lipana) as external auditor for audit year 2023. Representatives of Isla Lipana are expected to be present at the 2023 annual stockholders' meeting.

# Changes in and Disagreements with Accountants on Accounting and Financial Disclosure

There has been no resignation, dismissal or change in the external auditor of the Company for the past two (2) fiscal years. There were no disagreements with external auditor on matters relating to accounting principles or practices or financial disclosures for the same period.

# External Audit Fees and Services

# (a) Audit and Audit-Related Fees

The Company paid the following audit and non-audit service fees, including Value Added Tax, in the past two (2) years:

Year	Audit and Audit Related Fees	Other Non-Audit Fees
2022	Php2,384,697.28	Php50,400.00*
2021	Php2,270,000.00	Php170,240.00**

<sup>\*</sup> SGV fees for validation of votes during the 2022 annual stockholders' meeting

There are no known assurance and related services rendered by the external auditor other than the services stated above for CY 2022 and 2021.

The Audit Committee approves the audit services rendered by the Independent Auditor to ensure that these do not impair the Independent Auditor's independence. On April 28, 2022, the approval of the audit-related and non-audit services of the Independent Auditor was delegated to Management.

# (b) Tax Fees

There was no tax advisory service rendered by the auditor or any other entity to the Company in 2022.

#### PART III - CONTROL AND COMPENSATION INFORMATION

# Item 9. Directors and Executive Officers of the Registrant

# **Directors and Officers**

The incumbent directors of the Company are as follows:

Bernard Vincent O. Dy
Jose Emmanuel H. Jalandoni
Felipe U. Yap
Maria Rowena Victoria M. Tomeldan
Jaime Alfonso E. Zobel de Ayala
Nathanael C. Go
Rex Ma. A. Mendoza - Independent director
Renato O. Marzan - Independent director
Cassandra Lianne S. Yap- Independent director

All the directors were elected on 21 April 2022 during the annual stockholders' meeting of the Company.

The write-ups below include the nationality, age and positions held as of December 31, 2022 and in the past five (5) years of the directors and officers.

Bernard Vincent O. Dy, Filipino, 59, has been the Chairman of the Board of the Company since April 21, 2022, He is a Director since February 24, 2016. He served as the Chairman from February 24, 2016 to April 12, 2018. He is the President and CEO of Ayala Land, Inc. (ALI), a publicly-listed company, and a member of the Ayala Group Management Committee since April 2014. He is also a Director of other publicly-listed companies, AREIT, Inc. and MCT Bhd of Malaysia. Concurrently, he is the Chairman of Alveo Land Corporation, Alviera Country Club, Inc., Altaraza Development Corporation, Amaia Land Corporation, Amicassa Process Solutions, Inc., Avencosouth Corp., Aviana Development Corp., Ayagold Retailers, Inc., Ayala Property Management Corporation, Ayalaland-Tagle Properties, Inc., Bellavita Land Corporation, BGNorth Properties, Inc., BGSouth Properties, Inc., BGWest Properties, Inc., Cagayan De Oro Gateway Corp., Makati Development Corporation, Nuevocentro, Inc., Portico Land Corporation, Station Square East Commercial Corporation, and Vesta Property Holdings, Inc.; Vice Chairman of Aurora Properties Incorporated, Ayalaland Premier, Inc., Ceci Realty Inc., and Ayala Greenfield Development Corporation, and Director of Accendo Commercial Corp., AKL Properties, Inc., ALI Eton Property Development Corporation, Avida Land Corp., AyalaLand Medical Facilities Leasing, Inc., Philippine Integrated Energy Solutions, Inc., Serendra, Inc., and Whiteknight Holdings, Inc.. He is also the President and CEO of Berkshires Holdings, Inc., Bonifacio Land Corporation, Columbus Holdings, Inc., Emerging City Holdings, Inc., and Fort Bonifacio Development Corporation; President of Alabang Commercial Corporation, Bonifacio Art Foundation, Inc., and Hero Foundation Inc.; member of the Board of Trustees of Ayala Foundation, Inc. and Ayala Group Club, Inc., advisor of Alveo-Federal Land Communities, Inc.; and, Director of the Junior Golf Foundation of the Philippines since 2010 and Vice Chairman since 2017. Mr. Dy earned a degree of BBA in Accountancy from the University of Notre Dame in 1985, an MBA in 1997, and Masters in International Relations in 1989 from the University of Chicago.

<sup>\*\*</sup> includes SGV fees for the review of the BOI reports of Unity Realty and Development Corporation and Laguna Technopark, Inc. (2019-2021) and validation of votes during the 2021 annual stockholders' meeting

Felipe U. Yap, Filipino, 85, has been Vice Chairman of the Company from February 24, 2016. He was Chairman of the Board of Directors of the Company from 2000 to February 2016 and Vice Chairman from 1993 to 2000. His other significant positions include: Chairman of the Board and Chief Executive Officer of publicly-listed companies Lepanto Consolidated Mining Company, and Manila Mining Corporation, of Far Southeast Gold Resources, Inc., Lepanto Investment and Development Corporation, Diamant Manufacturing and Trading Corporation, Diamond Drilling Corporation of the Philippines, and Shipside, Inc.; Chairman of the Board of publicly-listed company Zeus Holdings, Inc., Kalayaan Copper-Gold Resources, Inc., and Yapster e-Conglomerate, Inc.; Director of Manila Peninsula Hotel, Inc., Philippine Associated Smelting & Refining Corp. (PASAR). He graduated with a degree in. B.A. Philosophy from the University of San Carlos in Cebu. He has extensive experience in the mining industry. He served as Chairman of the PSE Board of Governors from 2000 to 2002.

Jose Emmanuel H. Jalandoni, Filipino, 55, has served as the President of the Company since April 21, 2022. He served as the Chairman of the Board from April 12, 2018 to April 21, 2022, and as the Company President from February 24, 2016 to February 19, 2018. He is a Senior Vice President, a member of the Management Committee and the Group Head of commercial businesses including malls, offices, hotels and resorts of ALI. He is also the Chairman of the Board of AREIT, Inc. (a publicly- listed company). His other significant positions are: Chairman, President and Chief Executive Officer of Northgate Hotel Ventures, Inc. and Southcrest Hotel Ventures, Inc. He is Chairman of the Board of ALI Commercial Center, Inc., ALI Makati Hotel and Residences, Inc., ALI Makati Hotel Property, Inc., ALI Triangle Hotel Ventures, Inc., ARCA South Hotel Ventures, Inc., AsiaTown Hotel Ventures, Inc., AyalaLand Hotels and Resorts Corporation, AyalaLand Medical Facilities Leasing, Inc., AyalaLand Offices, Inc., Bacuit Bay Development Corporation, Bay Area Hotel Ventures, Inc., Bonifacio Hotel Ventures, Inc., Capitol Central Hotel Ventures, Inc., Cebu Insular Hotel Company, Inc., Central Bloc Hotel Ventures, Inc. Chirica Resorts Corporation, Circuit Makati Hotel Ventures, Inc., Direct Power Services, Inc., Ecoholdings Company Inc., Econorth Resort Ventures, Inc., Ecosouth Hotel Ventures, Inc., Enjay Hotels, Inc., Greenhaven Property Ventures, Inc., Integrated Eco-Resort, Inc., Lio Resort Ventures, Inc., Makati North Hotel Ventures, North Liberty Resort Ventures, Inc., North Triangle Hotel Ventures., Inc., One Makati Hotel Ventures, Inc., One Makati Residential Ventures, Inc., Pangulasian Island Resort Corporation, Paragua Eco-Resort Ventures, Inc., Regent Horizons Conservation Company, Inc., Sentera Hotel Ventures, Inc., Sicogon Island Tourism Estate Corporation, Sicogon Town Hotel, Inc., Estate Corporation, Ten Knots Development Corporation, Ten Knots Philippines, Inc., Whiteknight Holdings, Inc. and One Makati Residential Ventures, Inc. He is also Director of the following companies: ALI Capital Corporation, Anvaya Cove Golf and Sports Club, Inc., Ayagold Retailers, Inc., Ayala Hotels, Inc., Ayala Property Management Corporation, Cagayan de Oro Gateway Corporation, Columbus Holdings, Inc., Fort Bonifacio Development Corporation, Lio Tourism Estate Association, Makati Cornerstone Leasing Corporation, Makati Development Corporation, Philippine FamilyMart CVS, Inc., Philippine Integrated Energy Solutions, Inc., SIAL CVS, Inc., SIAL Specialty Retailing, Inc., AirSWIFT Transport, Inc., DirectPower Services, Inc., AyalaLand Medical Facilities, Inc., WhiteKnight Holdings, Inc., Station Square East Commercial Corporation. He joined ALI in 1996 and held various positions in the Company. He graduated with a degree of Bachelor of Science in Legal Management from Ateneo de Manila University. He earned his Master's Degree in Business Administration from Asian Institute of Management. He is a Chartered Financial Analyst.

Maria Rowena Victoria M. Tomeldan, Filipino, 61, has been a Director of the Company since February 26, 2016. She served as President and Chief Executive Officer of the Company from February 19, 2018 to April 20, 2022. She was the Vice President and Head of the Real Estate Logistics and Special Investments of ALI. Her other significant positions include: Chairman of the Board of A-Flow Land I Corp., Ecozone Power Management, Inc., Laguna Technopark, Inc., LCI Commercial Ventures, Inc., and Unity Realty & Development Corp.; Chairman and President of ESTA Galleria, Inc., and FLT Prime Insurance Corporation; Director of A-Flow Properties I Corp., AMSI, Inc., Orion Land, Inc., Orion Property Development, Inc., and Tutuban Properties, Inc. She was formerly a Board Member of BF Jade E-services Philippines, Inc. (Zalora PH) from 2017 until 2022. She also served as President of Ayala Land Malls, Inc. She was a member of the International Council of Shopping Centers (ICSC), Asia Pacific Advisory Board from 2008 until 2020. She is a 2015 International Council of Shopping Centers (ICSC) Trustees Distinguished Service Awardee. She graduated as cum laude of Bachelor of Arts in Economics from the University of the Philippines in 1983 and earned her Masters in Business Administration from the same university in 1988. She finished the Executive Development Program at the Aresty Institute of Executive Education in Wharton University, Pennsylvania, USA in 2005.

Jaime Alfonso E. Zobel de Ayala, Filipino, 32, has been a Director of the Company since May 14, 2020. He is the Head of the Business Development, Innovation and Digital innovation Group of Ayala Corporation. He is a Director of Globe Telecom, Inc., Mynt (GCash), ACEN Corporation, BPI Capital Corporation, MCT Berhad (Malaysia) and Yoma Strategic Holdings (YSH) among others. He is the Chairman of Global Ideas Committee of the Makati Business Club and a member of the Investment Committee of the Kickstart Ventures Inc and 917Ventures. Previously, he was Head of Business Development (Prepaid Division) of Globe Telecom. During his stint in Globe, he led the development and marketing strategy of Globe Switch, the most successful digital app in company history. Before joining Ayala Group, he was an Analyst at Goldman

SEC Form 17-A AyalaLand Logistics Holdings Corp. Page 27

Sachs Singapore under the Macro Sales Desk (Securities Division). He graduated at Harvard University, Cambridge, Massachusetts, USA, with Primary Concentration in Government in 2013 and his Masters of Business Administration from Columbia Business School in New York 2019.

**Nathanael C. Go**, Filipino, 47, has been a Director of the Company since January 13, 2017. He is also the President of Grenelle Central Corporation, Mighty and Strong (MAS) Food Corporation, United Harvest Corporation, and United Sustainment Solutions Corporation. Mr. Go graduated magna cum laude from Georgetown University with a BS degree in Foreign Service and completed his graduate studies in International Political Economy from the University of Warwick as a British Chevening scholar. Mr. Go worked in the Public Affairs practice of Burson Marstellar Beijing, and before that was a senior member of the Policy and Strategy Division of the National Security Council, Philippines.

Rex Ma. A. Mendoza, Filipino, 60, has been an Independent Director of the Company since February 26, 2016 and its Lead Independent Director since July 18, 2017. He is the Chairman of Rampver Financials, a dynamic player in financial services specializing in investments, and one of the biggest distributors of mutual funds in the Philippines. He currently serves as the lead independent director of Globe Telecom, Inc., a publicly listed company, and an independent director of the National Reinsurance Corporation of the Philippines and Ayala Land, Inc., (ALI) also publicly-listed companies. He is the chairman of the board of Singapore Life, the Soldivo Bond Fund, Inc. and the Soldivo Strategic Growth Fund, Inc. He is also the lead independent director of Anvaya Cove Beach and Nature Club, Inc. and G Exchange Inc. (GXI, or GCash). He is a director of FLT Prime Insurance Corp., Cullinan Group, Esquire Financing, Inc., Mobile Group, Inc., Seven Tall Trees Events Company, Inc., and TechnoMarine Philippines. He is a member of Bro. Bo Sanchez' Mastermind Group, and is cited by many as one of the best leadership, business strategy, investments, marketing and sales speakers in the country. He is the author of two books, Trailblazing Success and Firing On All Cylinders, both certified national bestsellers. He served as the President & CEO of Philam Life, one of the country's most trusted financial services conglomerates and was Chairman of its affiliates and subsidiaries. He was Senior Vice President and Chief Marketing and Sales Officer of ALI. He was also Chairman of Ayala Land International Sales, Inc., President of Ayala Land Sales, Inc., and Avida Sales Corporation. He has a Master's Degree in Business Management with distinction from the Asian Institute of Management. He was one of the 10 Outstanding Graduates of his batch at the University of the Philippines where he obtained a BSBA degree with a double major in marketing and finance. He was awarded Most Distinguished Alumnus of the UP Cesar Virata School of Business. He is also a Fellow with Distinction at the Life Management Institute of Atlanta, Georgia, USA, a Registered Financial Planner (RFP) and a four-time member of the Million Dollar Round Table (MDRT). He was a professor of Marketing and Computational Finance at the De La Salle University Graduate School of Business. He taught strategic marketing, services marketing and services strategy. He has served as Chairman of the Marketing Department and was awarded as one of the University's most outstanding professors.

Renato O. Marzan, Filipino, 74, has been an Independent Director of the Company since January 13, 2017. He is currently the Chairman of the Board of Directors of UBS Securities Philippines, Inc. (USPI), a wholly-owned subsidiary of UBS AG. He has been an independent director of the USPI since May 2010. He is also a consultant and director in a number of private corporations. He was formerly connected with Ayala Corporation where he retired in December 31, 2008. At the time of his retirement, he was the General Counsel, Managing Director and the Group Head of the Corporate Governance and Legal Affairs Group of the corporation. In such capacity, he exercised direct supervision and oversight over the Legal Division, Office of the Corporate Secretary, the Compliance Unit and the Internal Audit of the corporation. He played an important role in the adoption and implementation of the principles and best practices of good corporate governance in the Ayala Group of Companies. During his career in Ayala, he also served as a director and corporate secretary of a number of companies within the Ayala Group. He graduated *magna* cum laude with a degree of Bachelor of Arts major in Philosophy in 1969, and cum laude with a degree of Bachelor of Laws in 1973, both from San Beda University. Prior to joining Ayala in 1978, he was in the active practice of law.

**Cassandra Lianne S. Yap**, Filipino, 33, has been an Independent Director of the Company since April 13, 2020. She is the Vice President and Corporate Secretary of Zamcore Realty & Development Corp. She is also the President, Chief Operating Officer and Chief Executive Officer of Ferenzo Holdings & Development Corp. and the Executive Vice President of FelCris Hotels & Resorts Corp. She graduated in 2011 with a degree in Psychology from Kwantlen Polytechnic University in British Columbia.

# Nominees to the Board of Directors for election at the 2023 stockholders' meeting:

Except for Ms. Maria Rowena Victoria M. Tomeldan, all the incumbent directors of the Company were nominated for reelection to the Board of Directors at the 2023 annual stockholders' meeting. Mr. Robert S. Lao was nominated as director in place of Ms. Tomeldan. SEC Form 17-A AyalaLand Logistics Holdings Corp. Page 28

# Management/ Key Executive Officers:

Jose Emmanuel H. Jalandoni Augusto D. Bengzon Patrick John C. Avila Francis M. Montojo June Vee D. Monteclaro-Navarro Nimfa Ambrosia L. Perez-Paras

Annabeth R. Bernardo Amelia Ann T. Alipao Francis Paolo P. Tiopianco President and Chief Executive Officer

Treasurer

**Chief Operating Officer** 

Chief Finance Officer, Compliance Officer, and Chief Risk Officer

Corporate Secretary

Assistant Corporate Secretary

Chief Audit Executive Data Protection Officer

Assistant Corporate Secretary (until February 4, 2022)

# Officers:

Augusto D. Bengzon, Filipino, 59, is the Treasurer of AyalaLand Logistics Holdings Corp. since May 14, 2020. He was a Director of the Company from July 2017 to May 2020. He joined ALI in December 2004 and currently serves as its Senior Vice President, Chief Finance Officer & Treasurer. He is a Director of AREIT, Inc., another publicly-listed company under the Ayala Group. His other significant positions include: Chairman of Aprisa Business Process Solutions Inc., Anvaya Cove Golf and Sports Club, Inc. and Anvaya Cove Beach and Nature Club, Inc.; Director and Chief Finance Officer of Altaraza Development Corporation; Director and Treasurer of ALI Eton Property Development Corp., Aurora Properties Inc., AyalaLand-Tagle Properties, Inc., Ceci Realty Inc., Philippine Integrated Energy Solutions Inc. and Vesta Property Holdings Inc.; Director of AG Counselors Corporation, Alviera Country Club Inc., Amicassa Process Solutions, Inc., Makati Development Corp., Northgate Hotel Ventures, Inc., Station Square East Commercial Corp. and Southcrest Hotel Ventures, Inc.; Comptroller of Nuevocentro, Inc.; Treasurer and Chief Finance Officer of Portico Land Corp.; Treasurer of Alabang Commercial Corporation, AKL Properties, Inc., Alveo Land Corp., Amaia Land Corp., Avida Land Corp., AyalaLand Premier Inc., Ayala Property Management Corporation, Bellavita Land Corp., BGNorth Properties, Inc., BGSouth Properties, Inc., BGWest Properties, Inc., Serendra Inc., The Suites at One Bonifacio High Street Condominium Corp. and Hero Foundation, Inc.; Assistant Treasurer of Ayala Greenfield Golf & Leisure Club, Inc. and Ayala Greenfield Development Corporation; Trustee of Philippine National Police Foundation, Inc.. He received his Bachelor of Science degree in Business Management from the Ateneo de Manila University and is a graduate of the Philippine Trust Institute. He was granted the Andres K. Roxas scholarship at the Asian Institute of Management where he received his Masters in Business Management degree.

Patrick John C. Avila, Filipino, 41, has served as the Company's Chief Operating Officer since April 21, 2022. He is also the President and General Manager of Laguna Technopark, Inc., Unity Realty & Development Corporation, LCI Commercial Ventures, Inc. and Ecozone Power Management, Inc. His other significant positions include: Chairman and President of Orion Land Inc., Orion Property Development, Inc., and Tutuban Properties, Inc.; Director of Esta Galleria, Inc., Amsi Prime Concepts, Inc., FLT Prime Insurance Corporation and A-FLOW Properties I Corp.; and President of A-FLOW Land I Corp. (2022). He joined Ayala Land, Inc. in August 2001 under Alabang Town Center. In 2009, he was assigned to the Operations Group of Glorietta, and in 2013, to Laguna Technopark Inc. In 2018, he became the head of industrial parks and real estate logistics of ALLHC. He graduated cum laude from the University of the Philippines Manila with a degree in Bachelor of Arts in Social Science, major in Behavioral Studies in 2001. He finished his Master's degree in Public Management from the Ateneo School of Government in 2004. He also completed the Ayala Leadership Acceleration Program facilitated by Harvard Business Publishing in 2015.

Francis M. Montojo, Filipino, 40, has served as the Chief Finance Officer and Compliance Officer of the Company since December 15, 2018 and its Chief Risk Officer effective November 11, 2020. She served as the Treasurer of the Company from 1 January 2019 to 14 May 2020. Her other significant positions include: Director, Treasurer and Chief Finance Officer of AMSI, Inc., Esta Galleria, Inc., Orion Land, Inc. and Tutuban Properties, Inc.; Director, Treasurer and Compliance Officer for AMLA of FLT Prime Insurance Corporation and Orion Property Development, Inc.; and, Director and Treasurer of LCI Commercial Ventures, Inc., Laguna Technopark, Inc., Ecozone Power Management, Inc., Unity Realty & Development Corporation, A-Flow Land I Corp. and A-Flow Properties I Corp. (2022). She joined Ayala Land, Inc. in July 2012 under the Strategic Landbank Management Group which is involved in Ayala's township developments as Controls and Analysis Head and Chief Accountant. In May 2015, she was assigned to Ayala's Healthcare business and served as the Chief Finance Officer of Mercado General Hospital, Inc. and the Treasurer of QualiMed Physician Associates, Inc. from May 2016 to December 2018. She graduated with a degree in Bachelor of Science in Accountancy from St. Paul University Manila in 2003 and has eight years of public practice from 2004 to 2012 with PricewaterhouseCoopers Manila, focused on consumer, industrial products and services. She is a Certified Public Accountant.

June Vee D. Monteclaro-Navarro, Filipino, 51, has served as the Corporate Secretary of the Company since February 24, 2016. She is also Vice President, Chief Compliance Officer, Chief Legal Counsel and Assistant Corporate Secretary of Ayala Land, Inc. Concurrently, she is the Assistant Corporate Secretary of AREIT, Inc. She is also the Corporate Secretary of Alveo Land Corp., Avida Land Corp., AKL Properties, Inc. and ALI Eton Property Development Corporation. She served as Director (management position) and Corporate Secretary of Ayala Group Legal from 2012 to 2020. She was Legal Officer at Ayala Land, Inc. from 2007 to 2012 and a Senior Associate at SyCip Salazar Hernandez & Gatmaitan prior to that. She graduated from the University of St. La Salle in Bacolod with a Bachelor of Arts Major in Economics and a Bachelor of Science in Commerce Major in Data Processing in 1993. She earned a Bachelor of Laws degree from the University of the Philippines in 1997. She finished the Program on Negotiation at Harvard Law School in 2012 and the Leadership in Corporate Counsel Executive Education at Harvard Law School in 2016.

Nimfa Ambrosia L. Perez-Paras, Filipino, 57, has served as the Assistant Corporate Secretary of the Company since February 24, 2016. She is an Assistant Vice President of Amicassa Process Solutions, Inc. and head of the Compliance and Corporate Services Group. She was the Assistant Corporate Secretary of Integrated Micro-Electronics, Inc. from April 2014 to April 2015, Ayala Land, Inc. from April 2014 to April 2021 and Cebu Holdings, Inc. from April 2014 until December 2021. Prior to joining Ayala Group Legal in February 2014, she was a State Counsel at the Department of Justice. She also worked at the Regional Trial Courts of Makati and Quezon City. In the private sector, she worked as Legal Counsel for Coca-Cola Bottlers Philippines, Inc., RFM Corporation, and Roasters Philippines, Inc. She graduated with a Bachelor of Laws degree from Manuel L. Quezon School of Law in 1990. She finished the Program on Negotiation and Leadership at Harvard Law School in 2018.

Annabeth R. Bernardo, Filipino, 40, has been the Chief Audit Executive of the Company since February 23, 2021. She is also the Chief Audit Executive of ALI. She served as the Head of Control & Analysis handling management reports and financial analyses of Makati Development Corporation (MDC), a wholly-owned subsidiary of ALI. She also served as its Head of Internal Audit and as Chief Finance Officer of one of MDC's Construction Divisions. She was the Internal Audit Manager of ALI prior to her secondment to MDC. She is a Certified Public Accountant (CPA), Certified Internal Auditor (CIA), Certification in Control Self-Assessment (CCSA) holder, and a member of the Institute of Internal Auditors Philippines (IIAP). She holds a Bachelor of Science degree in Business Administration and Accountancy, cum laude, from the University of the Philippines and was awarded with the Certificate of Honor for being part of the Top 25 successful CIA examinees worldwide back in 2007.

Amelia Ann T. Alipao, Filipino, 60, has been the Data Protection Officer of the Company since September 12, 2019. She is currently Vice President and Chief Information Officer of ALI. She is also the Group Data Protection Officer for ALI Group of Companies and presently a member of the Data Privacy Council for Real Estate of the National Privacy Commission. She is a Director of APRISA Business Process Solutions, Inc. and HCX Technology Partners Inc. She is currently a member of the ALI Corporate Bidding Committee. She previously occupied this role in 2009-2011 and acted as Chairperson. Before joining ALI, she took on dual roles in SAP Philippines as Account Manager, handling government accounts, and project manager for SAP Implementation. She served as Assistant Vice President in Coca-Cola Bottlers Philippines, Inc., where she held various IT systems implementation projects. She started her IT career as an IT Instructor in I/Act of SyCip Gorres Velayo & Co. She holds a Bachelor of Arts in Biology and a Bachelor of Science in Business Management from De La Salle University.

**Francis Paolo P. Tiopianco**, Filipino, 38, served as a legal counsel of the Company and Assistant Corporate Secretary of the Company from April 12, 2019 to February 4, 2022.

# Attendance of Directors in Board meetings

The record of attendance of the directors at the meetings of the Board of Directors for CY 2022 is as follows:

Directors	No. of Board Meetings	Percent
	Attended/Held	Present
	(in 2022 and during director's incumbency)	
Bernard Vincent O. Dy	6/6	100%
Felipe U. Yap	6/6	100%
Jose Emmanuel H. Jalandoni	6/6	100%
Maria Rowena M. Tomeldan	6/6	100%
Jaime Alfonso E. Zobel de Ayala	6/6	100%
Nathanael C. Go	5/6	83%

Rex Ma. A. Mendoza	6/6	100%
Renato O. Marzan	6/6	100%
Cassandra Lianne S. Yap	6/6	100%

The officers, unless removed by the Board, shall serve as such until their successors are elected or appointed.

# b) <u>Significant Employees</u>

The Company's entire work force is considered as significant employees. The entire work force is expected to work as a team to attain the Company's objectives. There is no employee who is expected to make individually on his own a significant contribution to the business of the Company.

# c) Family Relationships

The independent director, Ms. Cassandra Lianne S. Yap, is the niece of a director, Mr. Felipe U. Yap. Ms. Yap is qualified to be an independent director under Sec. 1.9, Art. III of the Company's Manual on Corporate Governance (revised as of November 11, 2020).

There are no other family relationships (up to fourth civil degree) either by consanguinity or affinity among the abovenamed directors and executive officers.

# d) Involvement in Certain Legal Proceedings

The abovementioned directors and executive officers have not been involved in any of the following events or legal proceedings that occurred during the past five (5) years up to this time which are material to an evaluation of the ability and integrity of the said directors and executive officers:

- a. Any bankruptcy petition filed by or against any business of which such person was a general partner or executive officer either at the time of the bankruptcy or within two (2) years prior to that time;
- b. Any conviction by final judgment in a criminal proceeding, domestic or foreign, or being subject to a pending criminal proceeding, domestic or foreign, excluding traffic violations and other minor offenses:
- c. Being subject to any order, judgment, or decree, not subsequently reversed, suspended or vacated, of any court of competent jurisdiction, domestic or foreign, permanently or temporarily enjoining, barring, suspending or otherwise limiting his involvement in any type of business, securities, commodities or banking activities; and
- d. Being found by a domestic or foreign court of competent jurisdiction (in a civil action), the Commission or comparable foreign body, or a domestic or foreign exchange or electronic marketplace or self- regulatory organization, to have violated a securities or commodities law, and the judgment has not been reversed, suspended, or vacated.

The details of material pending legal proceedings for the past five (5) years to which the Company or any of its subsidiaries or affiliates is a party are discussed in Part 1, Item 3 above.

# Item 10. Executive Compensation

# A. General

Directors. Article III Section 11 of the Company's Amended By-laws<sup>1</sup> provide:

11. Compensation of Directors – Directors shall be entitled to receive from the Corporation, pursuant to a resolution of the Board of Directors, fees and other compensation for their services. In no case shall the total yearly compensation of Directors exceed ten percent (10%) of the net income before income tax of the Corporation during the preceding year.

<sup>1</sup> Amendments to By-laws approved by the Board of Directors on November 11, 2020; approved by the SEC on March 4, 2021

The Personnel and Compensation Committee of the Board of Directors shall have the responsibility of recommending to the Board of Directors the fees and other compensation for directors. In discharging this duty, the committee shall be guided by the objective of ensuring that the level of compensation should fairly pay directors for work required in a company of the Corporation's size and scope. No director shall be involved in deciding his own remuneration during his incumbent term.

No director has been contracted and compensated by the Company for services other than as director.

Officers. Article IV Section 1 of the Company's Amended By-laws provide:

1. Officers, xxx The Board of Directors shall fix the compensation of the officers of the Corporation.

Below is the summary of the aggregate compensation paid or accrued during the last two (2) years and the ensuing fiscal year to the Company's Chief Executive Officer and four (4) other most highly compensated executive officers.

# **Summary Compensation Table**

**Annual Compensation** 

Name	Calendar Year	Salary (in <del>P</del> 000s)	Bonus (in <del>P</del> 000s)	Other Annual Compensation (in <del>P</del> 000s)
Jose Emmanuel H. Jalandoni *	2022			
(President/CEO)	2023			
Maria Rowena M. Tomeldan**	2021	-	-	
(President/CEO)				
Francis M. Montojo	2021	-	-	-
(Chief Finance Officer/Compliance	2022	-	-	-
Officer/ Chief Risk Officer)	2023	-	-	-
Patrick John C. Avila	2021	-	-	-
(Chief Operating Officer/	2022	-	-	-
Head, Industrial Parks and Real Estate	2023	-	-	-
Logistics Group)				
Marita C. Cabral	2021	-	-	-
(Head, Human Resources)	2022	-	-	-
	2023	-	-	-
Jessica O. Santos	2021	-	-	-
(Head, Commercial Leasing Group)	2022	-	-	-
	2023			
CEO and four most highly	2021 Actual	-	-	-
compensated Executive Officers	2022 Actual	-	-	-
	2023 (projected)	-	-	-
All other officers*** and directors∞ as	2021 Actual	4,240.00	-	-
a group unnamed	2022 Actual	4,110.00	-	-
	2023 (projected)	4,240.00		

<sup>\*</sup> Elected President on April 21, 2022

The above executive officers are employees of ALI assigned to the Company and their salaries and benefits are paid by ALI. Management fees paid by the Company to ALI cover part of the compensation of the executive officers of ALLHC (i.e., President/CEO, Chief Finance Officer, Chief Operating Officer, heads of Human Resources, and Commercial Leasing Group).

The total annual compensation of all directors and senior personnel from managers and up was paid in cash.

# (a) Compensation of Directors

The directors receive per diems from the Corporation. Section 11 of Article III of the Amended By-Laws provides:

11. Compensation of Directors – Directors are entitled to receive form the Corporation, pursuant to a resolution of the Board of Directors, fees and other compensation for their services. In no case shall the total

<sup>\*\*</sup> President/CEO from February 2018 to April 21, 2022; Director of ALLHC

<sup>\*\*\*</sup> Vice President and up; excludes managers

<sup>∞</sup> Compensation consists of per diems; excludes ESOWN Plan shares

yearly compensation of Directors exceed ten percent (10%) of the net income before income tax of the Corporation during the preceding year.

The Personnel and Compensation Committee of the Board of Directors shall have the responsibility of recommending to the Board of Directors the fees and other compensation of directors. In discharging this duty, the committee shall be guided by the objective of ensuring that the level of compensation should fairly pay directors for work required in a company of the Corporation's size and scope. No director shall be involved in deciding his own remuneration during his incumbent term.

# (i) Standard Arrangement

The Board of Directors are entitled to receive such compensation as fixed by the Board for services as director. The directors receive as compensation, per diems fixed by the Board of Directors, and approved by the stockholders.

The directors to receive the following per diems per meeting attended (as approved by the stockholders on 13 January 2017):

Board meeting fee	Php40,000.00
Committee meeting fee	Php30,000.00

The total compensation, consisting of per diems, received by/accrued to each director for their attendance in all the meetings of the Board and committees in 2022 are as follows:

Director	Total Remuneration/ Per Diem
Bernard Vincent O. Dy*	Php410,000.00
Felipe U. Yap	410,000.00
Jose Emmanuel H. Jalandoni*	330,000.00
Maria Rowena M. Tomeldan*	440,000.00
Jaime Alfonso E. Zobel de Ayala**	320,000.00
Nathanael C. Go	280,000.00
Rex Maria. A. Mendoza	680,000.00
Renato O. Marzan	620,000.00
Cassandra Lianne S. Yap	620,000.00

<sup>\*</sup>Per diems were paid to ALI as their employer

# (ii) Other Arrangement

None of the non-executive directors has been contracted and compensated by the Company for services other than those provided as a director. The Company has no arrangement with regard to the compensation of the non-executive directors other that the compensation received as herein stated.

One of the Company's non-executive directors availed of the stock grant in 2018 under the ESOWN Plan of the Company. The details of the ESOWN Plan are discussed in Item 6 (d) – Warrants and Options Outstanding below.

# (b) Employment Contracts/Termination of Employment/Change-in Control Arrangements

The present executive officers of the Company are regular employees of ALI and are covered by their respective engagement/employment contracts with ALI which provide for their functions corresponding to their position/rank.

There are no special terms or compensatory plans or arrangements relative to the resignation, termination of employment of such executive officers. No executive officer has been granted an ESOWN benefit by the Company.

The Company has no change-in-control arrangements with its executive officers.

<sup>\*\*</sup> Per diems were paid to Ayala Corporation as his employer

# (c) Warrants and Options Outstanding

In August 2015, the Board of Directors of the Company approved the Terms and Conditions of its ESOWN Plan covering 250 million common shares of the Company for its directors and employees as of June 30, 2015. The ESOWN Shares were issued in two (2) tranches: (i) Tranche 1- covering 32 million shares; and (ii) Tranche 2-covering 218 million shares (First Availment - 43 million shares, and Second Availment- 175 million shares).

Total number of shares subscribed under the ESOWN Plan are as follows: Tranche 1- 29,161,115 shares (excluding 144,485 shares returned to the Plan Pool); Tranche 2- First Availment- 26,629,700 shares; Tranche 2- Second Availment – 103,692,268 shares. Exercise price was P1.00 per share for Tranche 1, and P1.68 per share for Tranche 2. Except for Mr. Felipe U. Yap, no other incumbent director or executive officer of the Company was granted any ESOWN Plan shares.

There were no stock grants after December 31, 2018.

# Item 11. Security Ownership of Certain Beneficial Owners and Management

# i. Security Ownership of Record and Beneficial Owners of more than 5% as of March 31, 2023:

Title of Class	Name & address of record owner & relationship with issuer	Name of Beneficial Owner & relationship with record owner	Citizenship	No. of Shares Held	Percent (%)
Common	Ayala Land, Inc. (ALI) <sup>2</sup> 31/F Tower One and Exchange Plaza, Ayala Triangle, Makati City -Stockholder	ALI <sup>3</sup>	Filipino	4,467,752,834 (direct)	70.899%
Common	PCD Nominee Corporation (Filipino) G/F MSE Bldg., Ayala Ave., Makati City	PCD Participants acting for themselves or for their customers <sup>4</sup>	Filipino	1,120,356,596	17.779%

# ii. Security Ownership of Directors and Management as of March 31, 2023

Title of Class	Name of Beneficial Owner	Amount and Nature of	Citizenship	Percent of Class
		Beneficial ownership-	·	(%)
		Direct (D) or Indirect (I)		,
Directors		. , , , , , , , , , , , , , , , , , , ,		
Common	Bernard Vincent O. Dy	2 (D)	Filipino	0.000%
Common	Felipe U. Yap	3,010,000 (D)	Filipino	0.492%
		28,000,000 (I)*		
Common	Jose Emmanuel H. Jalandoni	2 (D)	Filipino	0.000%
Common	Maria Rowena M. Tomeldan	2 (D)	Filipino	0.000%
		199,000 (Ì) **	·	
Common	Jaime Alfonso E. Zobel de Ayala	1 (D)	Filipino	0.000%
Common	Nathanael C. Go	1,025,000 (D)	Filipino	0.562%
		34,375,000 (I)	·	
Common	Rex Maria A Mendoza	1 (D)	Filipino	0.000%
Common	Renato O. Marzan	1 (D)	Filipino	0.000%
Common	Cassandra Lianne S. Yap	1,638,000 (I)	Filipino	0.026%

<sup>&</sup>lt;sup>2</sup> Ayala Land, Inc. is the parent of the Company.

<sup>&</sup>lt;sup>3</sup> Under the By-Laws and the Revised Corporation Code, the ALI Board has the power to decide how ALI's shares are to be voted.

<sup>&</sup>lt;sup>4</sup> Each beneficial owner of shares through a PCD participant is the beneficial owner to the extent of the number of shares in his account with the PCD Participant. There is no PCD Participant who owns more than 5% of the shares of the Company.

Title of Class	Name of Beneficial Owner	Amount and Nature of	Citizenship	Percent of Class
		Beneficial ownership-		(%)
		Direct (D) or Indirect (I)		
Officers				
Common	Augusto D. Bengzon	0	Filipino	0.000%
Common	Patrick John C. Avila <sup>^</sup>	110,000 (I)	Filipino	0.002%
Common	Francis M. Montojo	0	Filipino	0.000%
Common	June Vee D. Monteclaro-Navarro	0	Filipino	0.000%
Common	Nimfa Ambrosia L. Perez-Paras	0	Filipino	0.000%
Common	Amelia Ann T. Alipao	0	Filipino	0.000%
Common	Annabeth R. Bernardo	0	Filipino	0.000%
	Total	68,357,009		1.085%

<sup>\*</sup> Includes share subscriptions under the Employees Stock Ownership (ESOWN) Plan

There was no change in the shareholdings of the directors and officers in CY 2022 to date.

None of the Company's directors and management owns 2.0% or more of the outstanding capital stock of the Company.

# iii. Voting Trust Holders of 5% or More

The Company knows of no persons holding more than 5% of common shares under a voting trust or similar agreement.

# iv. Change in Control of Registrant

No change in control in the Company has occurred since the beginning of its last fiscal year.

# Item 12. Certain Relationships and Related Transactions

The Company and its subsidiaries in their normal course of business, have entered into transactions with related parties principally consisting of noninterest-bearing advances, reimbursement of expenses, purchase of real estate properties, construction contracts, marketing, leasing, management and administrative service agreements. In 2022, the Company's 60%-joint venture company, A-FLOW Land I Corp., acquired a real property located in Binan, Laguna, from Alveo Land Corp., a related party, in the amount of P629,475,000.00 (VAT exclusive). There were no material related party transactions in 2022. Information on the Company's related party transactions can be found in Note 19 of the Consolidated Audited Financial Statements.

The Company negotiates transactions with related parties on an arm's length basis, with due consideration of current market prices at the time of the transactions. The Company's employees are required to disclose any business or family-related transactions with the Company to ensure that potential conflicts of interest situations are brought to the attention of Management.

There was no transaction during the last two (2) years, without proper disclosure, to which the Company was a party, in which any of the following persons had or is to have a direct or indirect material interest:

- a. Any director or executive officer of the Company;
- b. Any nominee for election as a director;
- c. Any security holder named in Item 4 (d) (i) and (ii) above; and
- d. Any member of the immediate family (including spouse, parents, children, siblings and in-laws) of any of the persons named in the immediately preceding subparagraphs (a) (b) and (c) hereof.

# (2) Ownership Structure and Parent Company

As of March 31, 2023, ALI owns 70.90% of the total outstanding shares of the Company.

<sup>\*\*</sup> Includes shares held thru PCD and members of household

<sup>^</sup> Elected on April 21, 2022

# PART IV - CORPORATE GOVERNANCE

# Item 13. Corporate Governance

#### Compliance with Corporate Governance

In 2017, the Corporation adopted a Manual on Corporate Governance (the "Manual") in compliance with the SEC directive. The Manual was updated in 2019 and subsequently in 2020 and 2021.

In 2022, the Company updated the provision of the Manual on the rotation of the external auditor or key engagement partner in accordance with prevailing laws and regulations.

The Board also approved the updating of the company policies on insider trading and non-audit services.

The Board, together with top Management, reviews the Company's vision and mission and core values. The Board sets the strategic objectives of the Company and ensures that the implementation of the strategies are in accordance with good governance practices and that internal control mechanism and procedures are in place. To evaluate performance, the Board and the committees conduct an annual self-assessment. The self-assessment forms are collated by the Compliance Officer and the results are reported to the Board and the respective committees. Every three (3) years, the Company will engage an external facilitator for the assessment of the Board's performance as provided in the Manual, starting in 2019. The results of the Board assessment are presented to the Board. For 2022, the Company engaged Aon Solutions Singapore Pte. Ltd.to conduct the Board and Board Committee assessment.

The Company's website, <u>www.ayalalandlogistics.com</u>, is updated regularly and contains the corporate information on the business and management of the Group, company policies, corporate governance reports and disclosures of the Company for the investors, stakeholders and public in general.

The Board and the committees meet such number of times as prescribed in the Manual, Board and committee charters. Materials are sent, as far as practicable, to the directors several days before the meeting. The non-executive directors meet at least twice a year without the presence of any executive director.

There was no material deviation from the Company's Manual. Notwithstanding a provision in the Manual setting 80 years old as the retirement age of directors, the Corporate Governance and Nomination Committee and the Board approved the nomination of Mr. Felipe U. Yap, now aged 85 years, in consideration of his qualifications, experience and contribution to the Company. He was elected director during the 2022 stockholders' meeting and then elected Vice Chairman of the Company. The Company has complied with the provisions of the Code of Corporate Governance for Publicly-Listed Companies (SEC Memorandum Circular No. 19, Series of 2016).

For the ensuing year, the Company will continue to improve its systems and procedures by aligning with any new updates to corporate governance policies within the Ayala Group, and new rules, regulations and directives from the SEC on corporate governance, if any.

#### PART V - EXHIBITS AND SCHEDULES

# Item 14. Exhibits and Reports on SEC Form 17-C

(a) Exhibits - See accompanying Index to Exhibits.

The 2022 Audited Consolidated Financial Statements are filed with this report:

The other exhibits, as indicated in the Index to Exhibits are either not applicable to the Company or require no answer.

(b) Reports on SEC Form 17-C

The reports on Form 17-C (Current Report) filed with the SEC/PSE in 2022 were as follows:

Date Reported	Subject of Disclosure
February 3, 2022	Notice of holding virtual annual stockholders' meeting (ASM) on April 21, 2022

February 4, 2022	EPMI's acquisition of a ready-built facility and land located in Light Industry & Science Park III in Sto. Tomas, Batangas from Shen Long Property Management,
	Inc. and Aibis Land Management, Inc.
February 4, 2022	Resignation of Assistant Corporate Secretary Francis Paolo P. Tlopianco effective 4 February 2022
February 18, 2022	Detailed Notice and agenda of the ASM on April 21, 2022
February 22, 2022	<ol> <li>Results of the Board meeting:</li> <li>Increase in authorized capital stock up to Php10 Bn through creation of non-voting preferred shares, and increase of common shares from 7.5 Bn to 12.5 Bn shares; and corresponding amendment of the Seventh Article of the Articles of Incorporation; final terms of the issuance of shares and features of the preferred shares shall be delegated to the Board.</li> <li>Change in stock transfer agent from BDO Unibank, Inc. to BPI Stock Transfer Office (BPI STO) effective 1 July 2022</li> <li>Amendment of the Manual on Corporate Governance provision pertaining to rotation of external auditor or key engagement partner.</li> </ol>
February 27, 2022	Amended detailed notice and agenda for ASM on April 21, 2022
April 26, 2022	Results of the ASM and organizational meeting of the Board
June 2, 2022	Acquisition of 55-hectare land in Padre Garcia, Batangas for future Batangas Technopark
December 6, 2022	Results of the Board meeting:  1. Setting of the 2023 ASM on April 19, 2023 at 9 am; record date on March 6, 2023; deadline for nomination of directors on March 3, 2023 and submission on proxies on April 5, 2023;  2. Change of stock transfer agent from BPI STO to Stock Transfer Service, Inc. effective 1 February 2023

The Company also filed the following reports:

Date Reported	Subject of Disclosure
January 6, 2022	Record of attendance of directors in Board meetings in 2021
February 23, 2022	Press release on ALLHC's 2022 fiscal year results
April 29, 2022	Press release on 1st quarter 2022 financial and operating results
May 6, 2022	Execution of Framework Agreement between ALLHC and FLOW Digital Infrastructure for the development and operation on carrier-neutral data centers in the Philippines
May 31, 2022	Acquisition of 55-hectare property in Padre Garcia, Batangas
July 29, 2022	Press release on first half of 2022 financial and operating results
October 4, 2022	Agreements to commence activities of intended joint venture partnership between ALLHC and FLOW Digital Infrastructure for data center development
October 28, 2022	Press release on first nine months of 2022 financial and operating results

# B. Sustainability Report

A copy of ALLHC's Integrated Report is accessible through the link below and will be available on or before the Annual Stockholders' Meeting on April 19, 2023:

https://www.ayalalandlogistics.com/wp-content/uploads/2023/04/ALLHC-2022-Integrated-Report.pdf

#### **SIGNATURES**

Pursuant to the requirements of Section 17 of the Code and Section 141 of the Corporation Code, this report to be signed on behalf of the issuer by the undersigned, thereunto duly authorized, in Makati City on April 13, 2023.

AYALALAND LOGISTICS HOLDINGS CORP.

Issuer

By:

JOSE EMMANUEL H. JALANDONI President/ Chief Executive Officer

AUGUSTO D. BENGZON

Treasurer

PATRICK JOHN C. AVILA Chief Operating Officer

FRANCIS M. MONTOJO

Chief Finance Officer/Compliance Officer

JUNE VE∉ D. MONTECLARO-NAVARRO

Corporate Secretary

SUBSCRIBED AND SWORN to before me on APR 1 3 2023 at Makati City, affiants exhibited to me their passports as competent evidence of their identities, as follows:

Name	Competent Evidence of Identity	Date/Place issued
Jose Emmanuel H. Jalandoni	Ppt No.P6984078B	6-15-2021/DFA Manila
Augusto D. Bengzon	Ppt No.P4323352B	1-8-2020/DFA NNCR East
Patrick John C. Avila	Ppt No.P0331932B	1-21-2019/DFA NCR South
Francis M. Montojo	Ppt No.P9901740B	5-04-2022/DFA NCR South
June Vee D. Monteclaro-Navarro	Ppt No.P2934191B	9-2-2019/DFA Manila

Doc. No. 366 Page No. 15 Book No. 5 Series of 2023.

Notarial DST pursuant to Sec. 188 of the Tax Code Affixed on Notary Public's copy



Notary Public – Makati City
Appt. No. M-090 until December 31, 2023
Roll of Attorneys No. 59635
IBP No. 297576; 02/03/2023; Makati City
PTR No. MKT9567694; 01/04/2023; Makati City
MCLE Compliance No. VII-0025445; 01/9/23
3rd Floor, Giorietta 5, Aydia Center, Makati City

# AYALALAND LOGISTICS HOLDINGS CORP. INDEX TO EXHIBITS

Form 17 – A- Item 7

\_\_\_\_\_

	Exhibit Number	Page No.
(3)	Plan of Acquisition, Reorganization, Arrangements, Liquidation or Succession	*
(5)	Instruments Defining the Rights of Security Holders, including Indentures	*
(8)	Voting Trust Agreement	*
(9)	Material Contracts	*
(10)	2022 Consolidated Financial Statements of ALLHC and Subsidiaries (with notarized Statement of Management Responsibility)	*
(13)	Letter re Change in Certifying Accountant	*
(16)	Report Furnished to Security Holders	*
(18)	Subsidiaries of the Registrant	39
(19)	Published Report regarding Matters Submitted to Vote of Security Holders	*
(20)	Consent of Experts and Independent Counsel	*
(21)	Power of Attorney	*
(29)	Additional Exhibit	*

<sup>\*</sup> These Exhibits are either not applicable to the Company or require no answer.

# Exhibit (18) Subsidiaries of the Registrant

\_\_\_\_\_

As of 31 December 2022, ALLHC has the following wholly-owned subsidiaries:

Name	Jurisdiction
Orion Land Inc. Tutuban Properties, Inc. TPI Holdings Corporation* Orion Property Development, Inc. Orion Beverage, Inc.* Orion I Holdings Philippines, Inc.* LCI Commercial Ventures, Inc. Orion Solutions, Inc.* Orion Maxis Inc.* Unity Realty & Development Corporation	Philippines
,	

<sup>\*</sup>for dissolution

#### AYALALAND LOGISTICS HOLDINGS CORP.

Index to Consolidated Financial Statements and Supplementary Schedules Form 17-A, Item 7

\_\_\_\_\_

#### 2022 Consolidated Financial Statements

Statement of Management's Responsibility for Financial Statements Report of Independent Auditor

Consolidated Statements of Financial Position as of December 31, 2022 (one year) and December 31, 2021

Consolidated Statements of Income for the Years Ended December 31, 2022 (one year) and December 31, 2021 (one year)

Consolidated Statements of Comprehensive Income as of December 31, 2022 (one year) and December 31, 2021 (one year)

Consolidated Statements of Changes in Equity as at December 31, 2022 and December 31, 2021

Consolidated Statements of Cash Flows as of December 31, 2022 (one year) and December 31, 2021 (one year) and December 31, 2020 (one year) Notes to Consolidated Financial Statements

# Supplementary Schedules to 2022 Consolidated Financial Statements

Report of Independent Auditor on Components of Financial Soundness Indicators Schedule of Financial Ratios

Report of Independent Auditor on Supplementary Schedules

Annex A- Reconciliation of Retained Earnings Available for Dividend Declaration

Annex B- Map Showing the Relationships between and among the Company and its Ultimate Parent Company, Middle Parent, Subsidiaries or Co-subsidiaries, Associates

# Supplementary Schedules

- A- Financial Assets
- B- Amounts Receivable from Directors, Officers, Employees, Related Parties and Principal Stockholders (Other than Related Parties)
- C- Amounts Receivable from Related Parties which are Eliminated During Consolidation of Financial Statements
- D- Long-Term Debt
- E- Indebtedness to Related Parties
- F- Guarantees of Securities of Other Issuers
- G- Capital Stock

# STATEMENT OF MANAGEMENT'S RESPONSIBILITY FOR FINANCIAL STATEMENTS

The management of AyalaLand Logistics Holdings Corp. (the Company) is responsible for the preparation and fair presentation of the consolidated financial statements including the schedules attached therein for the years ended December 31, 2022, 2021 and 2020, in accordance with the prescribed financial reporting framework indicated therein, and for such internal control as management determines is necessary to enable the preparation of the consolidated financial statements that are free from material misstatement, whether due to fraud or error.

In preparing the consolidated financial statements, management is responsible for assessing the Company's ability to continue as a going concern, disclosing, as applicable matters related to going concern and using the going concern basis of accounting unless management either intends to liquidate the Company or to cease operations, or has no realistic alternative but to do so.

The Board of Directors is responsible for overseeing the Company's financial reporting process.

The Board of Directors reviews and approves the consolidated financial statements including the schedules attached therein, and submits the same to the stockholders.

SyCip Gorres Velayo & Co., the independent auditor appointed by the stockholders, has audited the consolidated financial statements of the Company and its subsidiaries in accordance with Philippine Standards on Auditing, and in its report to the stockholders, has expressed its opinion on the fairness of presentation upon completion of such audit.

> BERNARD VINC Chairman, Board of Directors

JOSE ENIMANUEL H. JALANDONI President and Chief Executive Officer

**Chief Finance Officer** 

SUBSCRIBED AND SWORN to before me this exhibiting to me their respective Passports, to wit:

Name Bernard Vincent O. Dy Jose Emmanuel H. Jalandoni Francis M. Montojo

Passport No. P7090533B P6984078B

Doc. No. 206 Page No 43 Book No.xxxVII Series of 2023.

" 104 45 I pursuant to Sec. 61 ii the TRAIN Act (amending Sec. 188 of the NIRC) athers on Notary Public's copy.

P9901740B

Date & Place of Issue July 1, 2021 - DFA Manila June 15, 2021 - DFA Manila May 4, 2022 DFA NCR South

G. ROMERO-BAUTISTA ary Public - Makati City -0 9 until December 31, 2023 Roll of Attorneys No. 58335

IBP No. 264594 - 01/03/2023 - Makati City TR No. 9566341MM - 01/03/2023 - Makati City MCLE Compliance No. VII-0020268 - 06/02/2022 4th Floor Tower One and Exchange Plaza

Ayala Triangle, Ayala Avenue Makati City, Philippines

# COVER SHEET

AUDITED FINANCIAL STATEMENTS

	SEC Registration Number																												
																			1	6	3	6	7	1					
																				<u> </u>	٠		<u> </u>	.1				•	
co	COMPANY NAME																												
Α	Y	Α	L	Α	L	Α	N	D		L	0	G	_	S	Т	١	C	S		Н	0	L	D	ı	N	G	S		
С	0	R	P.		Α	N	D		S	U	В	s	ı	D	1	Α	R	I	Е	s									
							<u> </u>	l			L <u></u>																		
			•																										
			OFF			/ St.			anga			1		Prov.	T							_		_				_	
3	R	D.		F	L	0	0	R		G	L	0	R	I	E	T	T	Α		5		Α	Υ	Α	L	Α		С	E
N	T	Ε	R	,		M	Α	Κ	Α	_	ı		C		Т	Υ													
<u> </u>											<u> </u>			_	<u> </u>	<u>.                                    </u>													
	Form Type  Department requiring the report  A A F S  Secondary License Type, !f  Applicable  N / A  N / A																												
										С	ΟM	1 P A	NY	IN	IFC	RN	1 A 1	ГΙО	N										
		С	omp	any's	Em	ail A	ddre	ss		7	Co	ompa	ny's	Tel	epho	ne N	lumb	er	1			N	/lobil	e Nı	ımbe	r			1
	COI	rpoi	rate(	@ay ——	om	land	llog	istic	s.c			(	632	88 (	84-	110	6							lon	е				
			No	of S	Stack	cholo	lers				Δ	ทกบร	al Me	etin	n (M	onth	/ Da	v١			Fi	scal	Yea	r (Mi	onth	/ Da	v)		
			110		31001	117010					Ĺ				/19			· , , , , , , , , , , , , , , , , , , ,						2/3			,,		]
	<u> </u>									]									1	L									j
										(	CON	TAC	T PE	RS	II NC	VFO	RMA	T101	N										
									ignat	ted o	onta	•				је аг	ı Off				•								
						erso			1 [				mail •							<u>'                                    </u>			er/s	r		/lobil			
		Frai	ncis	M.	Mor	ntoje	<b>-</b>			moı	ntoje	o.fra	ınci	s@a .ph	ayal	alan	id.c	om	(63	2) 8	388	4-11	106		(63	91	7 8	579′	190
Г											СО	NTA	CT F	ER	SON	's AE	DDR	ESS							•				
	_																					-					•	•	
	3 <sup>rd</sup> Floor Glorietta 5, Ayala Center, Makati City																												

- NOTE 1 in case of death, resignation or cessation of office of the officer designated as contact person, such incident shall be reported to the Commission within thirty (30) calendar days from the occurrence thereof with information and complete contact details of the new contact person designated.
- of the new contact person designated.

  2 All Boxes must be properly and completely filled-up. Failure to do so shall cause the delay in updating the corporation's records with the Commission and/or non-receipt of Notice of Deficiencies. Further, non-receipt of Notice of Deficiencies shall not excuse the corporation from liability for its deficiencies.



# AyalaLand Logistics Holdings Corp. and Subsidiaries

Consolidated Financial Statements
December 31, 2022 and 2021
and Years Ended December 31, 2022, 2021
and 2020

and

**Independent Auditor's Report** 





SyCip Gorres Velayo & Co. Tel: (632) 8891 0307 6760 Ayala Avenue Fax: (632) 8819 0872 1226 Makati City Philippines

ey.com/ph

#### INDEPENDENT AUDITOR'S REPORT

The Stockholders and the Board of Directors AyalaLand Logistics Holdings Corp.

#### **Opinion**

We have audited the consolidated financial statements of AyalaLand Logistics Holdings Corp. (the Parent Company) and its subsidiaries (collectively referred to as "the Group"), which comprise the consolidated statements of financial position as at December 31, 2022 and 2021, and the consolidated statements of income, consolidated statements of comprehensive income, consolidated statements of changes in equity and consolidated statements of cash flows for each of the three years in the period ended December 31, 2022, and notes to the consolidated financial statements, including a summary of significant accounting policies.

In our opinion, the accompanying consolidated financial statements of AyalaLand Logistics Holdings Corp and Subsidiaries as at December 31, 2022 and 2021, and for each of the three years in the period ended December 31, 2022 are prepared in all material respects, in accordance with Philippine Financial Reporting Standards (PFRSs), as modified by the application of the financial reporting reliefs issued and approved by the Securities and Exchange Commission (SEC), as described in Note 2 to the consolidated financial statements.

# **Basis for Opinion**

We conducted our audits in accordance with Philippine Standards on Auditing (PSAs). Our responsibilities under those standards are further described in the Auditor's Responsibilities for the Audit of the Consolidated Financial Statements section of our report. We are independent of the Group in accordance with the Code of Ethics for Professional Accountants in the Philippines (Code of Ethics) together with the ethical requirements that are relevant to our audit of the consolidated financial statements in the Philippines, and we have fulfilled our other ethical responsibilities in accordance with these requirements and the Code of Ethics. We believe that the audit evidence we have obtained is sufficient and appropriate to provide a basis for our opinion.

## **Emphasis of Matter**

We draw attention to Note 2 to the consolidated financial statements which indicates that the consolidated financial statements have been prepared in accordance with PFRSs, as modified by the application of the financial reporting reliefs issued and approved by the SEC in response to the COVID-19 pandemic. The impact of the application of the financial reporting reliefs on the 2022 consolidated financial statements are discussed in detail in Note 2. Our opinion is not modified in respect of this matter.

#### **Key Audit Matters**

Key audit matters are those matters that, in our professional judgment, were of most significance in our audit of the consolidated financial statements of the current period. These matters were addressed in the context of our audit of the consolidated financial statements as a whole, and in forming our opinion





thereon, and we do not provide a separate opinion on this matter. For matter below, our description of how our audit addressed the matter is provided in that context.

We have fulfilled the responsibilities described in the *Auditor's Responsibilities for the Audit of the Consolidated Financial Statements* section of our report, including in relation to this matter. Accordingly, our audit included the performance of procedures designed to respond to our assessment of the risks of material misstatement of the consolidated financial statements. The results of our audit procedures, including the procedures performed to address the matter below, provide the basis for our audit opinion on the accompanying consolidated financial statements.

# **Provisions and Contingencies**

The Group is involved in certain disputes for which the Group has recognized provisions for probable expenses, which may be incurred, and disclosed relevant information about such contingencies. This matter is important to our audit because the assessment of the potential outcome or liability involves significant management judgment and estimation.

The Group's disclosures about provisions and contingencies are included in Note 30 to the consolidated financial statements.

# Audit Response

We reviewed management's assessment on whether any provisions should be recognized, and the estimation of such amounts and performed inspection of relevant supporting documents. We discussed with management the status of the disputes. We also reviewed the disclosures on provisions in the Group's consolidated financial statements.

#### Other Information

Management is responsible for Other Information. The Other Information comprises the information included in SEC Form 20 IS (Definitive Information Statement), SEC Form 17-A and Annual Report for the year ended December 31, 2022 but does not include the consolidated financial statements and our auditor's report thereon. The SEC Form 20 IS (Definitive Information Statement), SEC Form 17-A and Annual Report for the year ended December 31, 2022 are expected to be made available to us after the date of this auditor's report.

Our opinion on the consolidated financial statements does not cover Other Information and we will not express any form of assurance conclusion thereon.

In connection with our audits of the consolidated financial statements, our responsibility is to read Other Information identified above when it becomes available and, in doing so, consider whether such information is materially inconsistent with the consolidated financial statements or our knowledge obtained in the audits, or otherwise appears to be materially misstated.

# Responsibilities of Management and Those Charged with Governance for the Consolidated Financial Statements

Management is responsible for the preparation and fair presentation of the consolidated financial statements in accordance with PFRSs, as modified by the application of financial reporting reliefs issued and approved by the SEC, as described in Note 2 to the consolidated financial statements, and for such internal control as management determines is necessary to enable the preparation of consolidated financial statements that are free from material misstatement, whether due to fraud or error.





In preparing the consolidated financial statements, management is responsible for assessing the Group's ability to continue as a going concern, disclosing, as applicable, matters related to going concern and using the going concern basis of accounting, unless management either intends to liquidate the Group or to cease operations, or has no realistic alternative but to do so.

Those charged with governance are responsible for overseeing the Group's financial reporting process.

# Auditor's Responsibilities for the Audit of the Consolidated Financial Statements

Our objectives are to obtain reasonable assurance about whether the consolidated financial statements as a whole are free from material misstatement, whether due to fraud or error, and to issue an auditor's report that includes our opinion. Reasonable assurance is a high level of assurance, but is not a guarantee that an audit conducted in accordance with PSAs will always detect a material misstatement when it exists.

Misstatements can arise from fraud or error and are considered material if, individually or in the aggregate, they could reasonably be expected to influence the economic decisions of users taken on the basis of these consolidated financial statements.

As part of an audit in accordance with PSAs, we exercise professional judgment and maintain professional skepticism throughout the audit. We also:

- Identify and assess the risks of material misstatement of the consolidated financial statements,
  whether due to fraud or error, design and perform audit procedures responsive to those risks, and
  obtain audit evidence that is sufficient and appropriate to provide a basis for our opinion. The risk of
  not detecting a material misstatement resulting from fraud is higher than for one resulting from error,
  as fraud may involve collusion, forgery, intentional omissions, misrepresentations, or the override of
  internal control.
- Obtain an understanding of internal control relevant to the audit in order to design audit procedures
  that are appropriate in the circumstances, but not for the purpose of expressing an opinion on the
  effectiveness of the Group's internal control.
- Evaluate the appropriateness of accounting policies used and the reasonableness of accounting estimates and related disclosures made by management.
- Conclude on the appropriateness of management's use of the going concern basis of accounting and, based on the audit evidence obtained, whether a material uncertainty exists related to events or conditions that may cast significant doubt on the Group's ability to continue as a going concern. If we conclude that a material uncertainty exists, we are required to draw attention in our auditor's report to the related disclosures in the consolidated financial statements or, if such disclosures are inadequate, to modify our opinion. Our conclusions are based on the audit evidence obtained up to the date of our auditor's report. However, future events or conditions may cause the Group to cease to continue as a going concern.
- Evaluate the overall presentation, structure and content of the consolidated financial statements, including the disclosures, and whether the consolidated financial statements represent the underlying transactions and events in accordance with PFRSs, as modified by the application of financial reporting reliefs issued and approved by the SEC, as described in Note 2 to the consolidated financial statements.







 Obtain sufficient appropriate audit evidence regarding the financial information of the entities or business activities within the Group to express an opinion on the consolidated financial statements.
 We are responsible for the direction, supervision and performance of the audit. We remain solely responsible for our audit opinion.

We communicate with those charged with governance regarding, among other matters, the planned scope and timing of the audit and significant audit findings, including any significant deficiencies in internal control that we identify during our audit.

We also provide those charged with governance with a statement that we have complied with relevant ethical requirements regarding independence, and to communicate with them all relationships and other matters that may reasonably be thought to bear on our independence, and where applicable, related safeguards.

From the matters communicated with those charged with governance, we determine those matters that were of most significance in the audit of the consolidated financial statements of the current period and are therefore the key audit matters. We describe these matters in our auditor's report unless law or regulation precludes public disclosure about the matter or when, in extremely rare circumstances, we determine that a matter should not be communicated in our report because the adverse consequences of doing so would reasonably be expected to outweigh the public interest benefits of such communication.

The engagement partner on the audit resulting in this independent auditor's report is Carlo Paolo V. Manalang

SYCIP GORRES VELAYO & CO.

Carlo Paolo V. Manalang

Partner

CPA Certificate No. 111947

Tax Identification No. 210-730-804

BOA/PRC Reg. No. 0001, August 25, 2021, valid until April 15, 2024

SEC Partner Accreditation No. 111947-SEC (Group A)

Canto Parlo V. Monalang

Valid to cover audit of 2019 to 2023 financial statements of SEC covered institutions SEC Firm Accreditation No. 0001-SEC (Group A)

Valid to cover audit of 2021 to 2025 financial statements of SEC covered institutions BIR Accreditation No. 08-001998-127-2023, January 25, 2023, valid until January 24, 2026 PTR No. 9564656, January 3, 2023, Makati City

February 28, 2023



# **CONSOLIDATED STATEMENTS OF FINANCIAL POSITION**

(Amounts in Thousands)

	December 31			
	2022	2021		
ASSETS				
Current Assets				
Cash and cash equivalents (Notes 4 and 32)	<b>₽</b> 450,618	₽81,253		
Receivables - current (Notes 5 and 32)	1,810,919	1,154,576		
Real estate held for sale and development (Note 6)	4,384,142	3,398,017		
Amounts owed by related parties (Notes 19 and 32)	509,777	1,244,921		
Financial assets at fair value through profit or loss	000,777	1,244,021		
(Notes 8 and 32)	4,616	4,801		
Other current assets (Note 9)	1,757,381	1,061,403		
Total Current Assets	8,917,453	6,944,971		
Total Guiterit Assets	0,317,433	0,344,371		
Noncurrent Assets				
Receivables - net of current portion (Notes 5 and 32)	2,193,044	1,128,026		
Financial assets at fair value through other comprehensive income				
(Notes 7 and 32)	124,158	144,259		
Investments in joint venture (Note 10)	181,145	_		
Right-of-use asset (Note 29)	1,135,820	1,200,703		
Investment properties (Note 11)	11,691,549	9,710,510		
Property and equipment (Note 12)	1,090,015	723,459		
Net pension assets (Note 25)	10,716	11,822		
Deferred income tax assets - net (Note 26)	124,021	69,843		
Other noncurrent assets (Notes 13 and 32)	173,582	451,743		
Total Noncurrent Assets	16,724,050	13,440,365		
	₽25,641,503	₽20,385,336		
LIABILITIES AND EQUITY				
Current Liabilities				
Accounts payable and accrued expenses (Notes 15, 16 and 32)	₽1,930,191	₽1,411,170		
Current portion of:				
Rental and other deposits (Notes 17 and 32)	483,761	370,043		
Lease liabilities (Note 29)	597,711	221,072		
Deferred rent income (Note 29)	6,702	10,649		
Amounts owed to related parties (Notes 19 and 32)	3,675,169	1,594,424		
Income tax payable	_	29,282		
Total Current Liabilities	6,693,534	3,636,640		
Noncurrent Liabilities				
Rental and other deposits - net of current portion (Notes 17 and 32)	298,342	351,907		
Nontrade payable - noncurrent (Notes 11 and 14)	977,319	260,371		
Long-term debt (Note 16)	2,463,160	1,965,297		
Lease liabilities - net of current portion (Note 29)	1,134,842	1,549,509		
Retention payable	1,134,642	75,034		
, ,	•	4,887		
Deferred rent income - net of current portion (Note 29)	6,068 244 195	•		
Deferred income tax liabilities - net (Note 26)	244,195 494,675	92,371		
Subscriptions payable (Notes 20 and 32)	481,675	481,675		
Total Noncurrent Liabilities	5,725,997	4,781,051		
Total Liabilities	12,419,531	8,417,691		

(Forward)



**December 31** 2022 2021 Equity (Note 18) Equity attributable to equity holders of the parent Paid-in capital **₽**6,201,777 ₽6,195,318 Additional paid-in capital 6,020,123 6,015,733 Shares held by a subsidiary (Note 18) (144,377)(144,377)Equity reserves (Note 31) (1,693,307)(1,693,307)Revaluation increment (Note 11) 182,750 189,779 Unrealized loss on financial assets at fair value through other (1,097,151)(1,089,687)comprehensive income (Note 7) Loss on remeasurement of retirement benefits (Note 25) (46,045)(51,492)Retained earnings 3,539,322 2,525,714 12,963,092 11,947,681 Non-controlling interests (Notes 1 and 18) 258,880 19,964 Total Equity 13,221,972 11,967,645 **₽25,641,503** ₽20,385,336



# **CONSOLIDATED STATEMENTS OF INCOME**

(Amounts in Thousands, Except Earnings Per Share)

	Years Ended December 31					
	2022	2021	2020			
REVENUE	B0 054 000	D0 050 050	D4 075 544			
Real estate sales (Note 28)	<b>₽</b> 2,354,266	<b>₽</b> 2,052,859	₽1,275,511			
Rental (Note 11)	1,071,145	781,557	851,975			
Sale of electricity (Note 28)	274,675	1,066,185	1,568,434			
Sale of storage services (Note 28)	115,527	47,745	20.767			
Others (Note 29)	392,509 4,208,122	348,220 4,296,566	20,767 3,716,687			
	4,200,122	4,290,300	3,7 10,007			
COSTS AND EXPENSES						
Cost of real estate sold (Notes 6 and 23)	1,368,081	1,236,559	666,758			
Cost of rental services (Notes 11 and 23)	1,018,779	881,126	555,087			
Cost of purchased power and services	256,794	1,034,034	1,510,110			
Operating expenses (Note 21)	174,089	199,846	205,579			
<u> </u>	2,817,743	3,351,565	2,937,534			
OTHER INCOME (CHARGES)						
Interest expense on lease liabilities (Note 29)	(150,160)	(151,409)	(150,240)			
Discount on sale of financial asset (Note 5)	-	(56,264)	(29,550)			
Interest income (expense) and bank charges -						
net (Note 24)	(68,136)	(24,316)	(67,990)			
Dividend income (Notes 7 and 8)	-	235	131			
Unrealized gain (loss) on financial assets at						
FVPL (Note 8)	(185)	60	262			
Reversal of probable losses (Note 30)	-	5,135	31,000			
Provision for probable losses (Note 30)	(6,000)	-	(5,000)			
Gain on sale of investment property (Note 11)	-	_	94,064			
Others - net	32,256	141,533	182,002			
	(192,225)	(85,026)	54,679			
INCOME BEFORE INCOME TAX	1,198,154	859,975	833,832			
INCOME BEFORE INCOME TAX	1,190,134	039,973	033,032			
PROVISION FOR INCOME TAX (Note 26)	191,273	80,009	131,024			
NET INCOME	₽1,006,881	₽779,966	₽702,808			
ATTRIBUTABLE TO:						
Equity holders of the Parent	₽1,006,579	₽784,114	₽681,962			
Non-controlling interests	302	(4,148)	20,846			
	₱1,006,881	₽779,966	₽702,808			
EARNINGS PER SHARE (Note 27)						
Basic and diluted, for income for the year						
attributable to ordinary equity holders of the						
Parent	₽0.16	₽0.13	₽0.11			



# CONSOLIDATED STATEMENTS OF COMPREHENSIVE INCOME

(Amounts in Thousands)

Years Ended December 31 2022 2021 2020 **NET INCOME ₽1,006,881** ₽779,966 ₽702,808 OTHER COMPREHENSIVE INCOME (LOSS) Items that may not to be reclassified to profit or loss in subsequent periods: Unrealized loss on equity financial assets at fair value through other (9,670)comprehensive income (Note 7) (458,540)(50,631)Gain (loss) on remeasurement of retirement benefits liability - net of tax (Note 25) 5,447 (34)(951)Items that may be reclassified to profit or loss in subsequent years: Unrealized gain (loss) on debt financial assets at fair value through other comprehensive income (Note 7) 15,425 (6,487)(4,223)(465,061)(36, 157)**TOTAL COMPREHENSIVE INCOME ₽1,002,658** ₽314,905 ₽666,651 **ATTRIBUTABLE TO:** Equity holders of the Parent **₽1,004,562** ₽321,044 ₽642,914 23,737 Non-controlling interests (1,904)(6,139)**P1,002,658** ₽314,905 ₽666,651



(Formerly Prime Orion Philippines, Inc.)

# **CONSOLIDATED STATEMENTS OF CHANGES IN EQUITY**

(Amounts in Thousands)

			EQUITY	ATTRIBUTABL	E TO THE OWN	ERS OF THE PAI	RENT				
	Capital Stock	Additional Paid-in Capital	Shares Held by a Subsidiary (Note 18)	Equity Reserves (Note 31)	Revaluation	(Losses) on		Retained Earnings	Total	Non- controlling Interests	Total
Balances at January 1, 2022	₽6,195,318	₽6,015,733	(P144,377)	(₱1,693,307)	₽189,779	(₱1,089,687 <u>)</u>		₽2,525,714	₽11,947,681	₽19,964	₽11,967,645
Net income	· -	· · · -	` -		-		` -	1,006,579	1,006,579	302	1,006,881
Other comprehensive income											
Unrealized valuation loss on financial assets at FVOCI (Note 7)	_		_		_	(7,464)		_	(7,464)	(2,206)	(9,670)
Loss on remeasurement of retirement						(7,404)			(7,404)	(2,200)	(9,070)
benefit plan (Note 25)	_	_	_	_	_	_	5,447	_	5,447	_	5,447
Total comprehensive income	_	_	_	_	_	(7,464)	5,447	1,006,579	1,004,562	(1,904)	1,002,658
Collection of subscription receivable (Note 18)	6,459	4,390	-	-	-	-	-		10,849	_	10,849
Additions to NCI (Note 1)	· -	· -	-	-	-	-	-	-	· -	240,820	240,820
Transfer of realized valuation increment											
(Note 11)	-	-	-	_	(7,029)	_	_	7,029	-	-	
Balances at December 31, 2022	₽6,201,777	₽6,020,123	(₱144,377)	(₱1,693,307)	₽182,750	(₱1,097,151)	(₱46,045)	₽3,539,322	₱12,963,092	₽258,880	₽13,221,972

			EQUIT	Y ATTRIBUTABL	E TO THE OWNE	ERS OF THE PAR	RENT				
					,	Unrealized Valuation Gains	Losses on Remeasurement				
		Additional Paid-in	Shares Held by a Subsidiary	Equity Reserves	Revaluation Increment	(Losses) on Financial Assets at FVOCI	of Retirement Benefits Plan – net of tax	Retained		Non- controlling	
	Capital Stock	Capital	(Note 18)	(Note 31)	(Note 11)	(Note 7)	(Note 25)	Earnings	Total	Interests	Total
Balances at January 1, 2021	₽6,184,835	₽6,007,133	(₽144,377)	(₽1,601,567)	₽196,808	(₱626,651)	(₽51,458)	₽1,737,718	₽11,702,441	₽138,333	₽11,840,774
Net income	-	-	_	_	-	_	_	784,114	784,114	(4,148)	779,966
Other comprehensive income											
Unrealized valuation loss on financial											
assets at FVOCI (Note 7)	-	-	-	-	-	(463,036)	-	-	(463,036)	(1,991)	(465,027)
Loss on remeasurement of retirement											
benefit plan (Note 25)	-	-	-	-	-	_	(34)	-	(34)	_	(34)
Total comprehensive income	-	-	-	-	-	(463,036)	(34)	784,114	321,044	(6,139)	314,905
Collection of subscription receivable (Note 18)	10,483	5,138	-	-	-	-	-	-	15,621	-	15,621
Transfer of equity reserve due to ESOWN											
shares subscription (Note 31)	-	3,462	-	(3,462)	-	_	-	-	-	-	-
Acquisition of noncontrolling interest	-	-	-	(88,278)	-	-	-	-	(88,278)	(112,230)	(200,508)
Payment of stock transaction costs (Note 1)	-	-	-	-	-	-	-	(3,147)	(3,147)	-	(3,147)
Transfer of realized valuation increment											
(Note 11)	-	-	-	-	(7,029)	-	-	7,029	-	_	
Balances at December 31, 2021	₽6,195,318	₽6,015,733	(₽144,377)	(₱1,693,307)	₽189,779	(₱1,089,687)	(₽51,492)	₽2,525,714	₽11,947,681	₽19,964	₽11,967,645



#### **EQUITY ATTRIBUTABLE TO THE OWNERS OF THE PARENT** Unrealized Losses on Valuation Gains Remeasurement (Losses) on of Retirement Shares Additional Held by a Equity Revaluation Financial Benefits Plan -Non-Paid-in Subsidiary Reserves Increment Assets at FVOCI net of tax Retained controlling **Capital Stock** Capital (Note 18) (Note 31) (Note 11) (Note 7) (Note 25) **Earnings** Total Interests Total Balances at January 1, 2020 ₽6,173,305 ₽5,999,868 (₽144,377) (₱1,598,198) ₽203,836 (₱587,704) (₱50,507) ₽1,065,378 ₽11,061,601 ₽114,596 ₽11,176,197 681,962 681,962 20,846 702,808 Net income Other comprehensive income Losses on remeasurement of retirement (951)(951)(951)benefit plan (Note 25) Unrealized valuation (loss) on financial assets (38,097)(38,097)at FVOCI (Note 7) 2,891 (35,206)Total comprehensive income (38,097)(951) 681,962 642,914 23,737 666,651 Collection of subscription receivable (Note 17) 11,530 4,390 15,920 15,920 Transfer of equity reserve due to ESOWN shares 3,369 (3,369)subscription (Note 31) Declaration of dividends (17,500)(17,500)(17,500)Payment of stock transaction costs (Note 1) (494)(494) (494) Realized valuation gain transferred from equity to retained earnings (Note 7) (850)850 Transfer of realized valuation increment (Note 11) (7.028)7,028 Balances at December 31, 2020 ₽6,184,835 ₽6,007,133 (₽144,377) (₱1,601,567) ₽196,808 (₱626,651) (₱51,458) ₽1,737,718 ₽11,702,441 ₽138,333 ₽11,840,774



(Formerly Prime Orion Philippines, Inc.)

# **CONSOLIDATED STATEMENTS OF CASH FLOWS**

(Amounts in Thousands)

	Vacro	Endad Dagambar 21	
	2022	Ended December 31 2021	2020
	2022	2021	2020
CASH FLOWS FROM OPERATING ACTIVITIES			
Income before income tax	₽1,198,154	₽859,975	₽833,832
Adjustments for:			
Depreciation and amortization (Notes 11, 12,			
13, 21 and 23)	385,802	351,071	309,768
Discount on sale of financial asset (Note 5)		56,264	29,550
Interest expense on lease liabilities (Note 29)	150,160	151,409	150,240
Interest expense and bank charges (Note 24)	157,033	75,806	104,755
Depreciation of right-of-use assets (Note 21, 23		00.000	05.400
and 29)	64,883	66,669	65,192
Provision for probable losses (Note 30)	6,000	-	5,000
Provision for (reversal of) impairment losses on:		00.407	04.040
Receivables (Note 5)	-	29,137	31,619
Other current assets (Notes 9 and 21)	-	6,206	- (404)
Dividend income (Notes 7 and 8)	-	(235)	(131)
Unrealized loss (gain) on financial assets at FVPL		(00)	(222)
(Note 8)	185	(60)	(262)
Reversal of provision for probable losses (Note 30)	- (00.00=)	(5,135)	(31,000)
Interest income (Note 24)	(88,897)	(51,490)	(36,765)
Gain on sale of investment property (Note 11)		-	(94,064)
Operating income before working capital changes	1,873,320	1,539,617	1,367,734
Decrease (increase) in:	(4.000.000)	(4 500 000)	(000,000)
Receivables	(1,668,909)	(1,529,032)	(339,863)
Real estate held for sale and development	(986,125)	(160,756)	(2,489)
Other current assets	(695,978)	(93,069)	3,161
Pension assets	7,108	(262)	1,367
Other noncurrent assets	279,040	(23,071)	119,744
Increase (decrease) in:	42.022	(200.270)	(4 444 007)
Accounts payable and accrued expenses	42,932	(289,379)	(1,111,907)
Amounts owed to related parties Rental and other deposits	368,546 59,799	(16,822)	313,884 (51,823)
	· ·	(18,052)	, ,
Deferred rent income (Note 29)	(2,766)	(6,597)	13,237
Net cash flows generated from operations Interest received	(723,033)	(597,423)	313,045
	3,664	3,267	25,422
Interest paid	(4,650)	(7,814)	(39,028)
Income tax paid	(122,910)	(90,317)	(174,085)
Net cash flows from operating activities	(846,929)	(692,287)	125,354
CASH FLOWS FROM INVESTING ACTIVITIES			
Deductions from (additions to) amounts owed by			
related parties	767,370	(291,544)	(124,634)
Investment in joint venture (Note 10)	(181,145)		· -
Settlement of nontrade payable relating to asset	, , ,		
acquisition (Note 14)	(65,093)	_	-
Dividends received (Notes 7 and 8)	` <i>'</i>	235	131
Acquisitions through business combination (Note 14)	-	(381,456)	-
Acquisition of:		,	
Investment properties (Note 11)	(1,212,322)	(473,723)	(694,745)
Property and equipment (Note 12)	(329,749)	(49,873)	(5,821)
Financial assets at FVOCI (Note 7)	·	· · · · ·	(1,522)
,			( //

(Forward)



Years Ended December 31 2020 2022 2021 Proceeds from sale and maturity of: ₽-₽-₽130,123 Investment properties Financial assets at FVOCI (Note 7) 9,500 4,632 (1,196,361) Net cash flows used in investing activities (1,011,439)(691,836)**CASH FLOWS FROM FINANCING ACTIVITIES** Proceeds from loan availment 496,250 1,965,150 688,752 Proceeds from sale of receivables 1,254,653 Collection of subscription receivables and ESOWN 10,849 subscription (Note 18) 15,621 15,920 Proceeds from amounts owed to related parties 1,760,835 501,160 4,895 (Notes 19 and 33) Payment of amounts owed to related parties (92,833)(1,608,198)(4,895)(Notes 19 and 33) Payment of subscription cost (Note 1) (3,147)(494)(188, 188)(132,200)Payment of principal portion of lease liabilities (Note 29) (137,918)Acquisition of non-controlling interest (Note 1) 240,820 (200,508)566,260 Net cash flows from financing activities 2,227,733 1,792,531 NET INCREASE (DECREASE) IN CASH AND CASH **EQUIVALENTS** 369,365 (96,117)(222)**CASH AND CASH EQUIVALENTS** AT BEGINNING OF YEAR 81,253 177,370 177,592 **CASH AND CASH EQUIVALENTS** AT END OF YEAR (Note 4) ₽450,618 ₽81,253 ₽177,370



(Formerly Prime Orion Philippines, Inc.)

# NOTES TO CONSOLIDATED FINANCIAL STATEMENTS

# 1. Corporate and Group Information

#### Corporate Information

AyalaLand Logistics Holdings Corp. (ALLHC; the Parent Company) was incorporated and registered with the Philippine Securities and Exchange Commission (SEC) on May 19, 1989. The Parent Company's registered office address is 3<sup>rd</sup> Floor Glorietta 5, Ayala Center, Makati City. The Parent Company is a subsidiary of Ayala Land, Inc. (ALI). ALI's parent company is Ayala Corporation (AC). AC is 47.91% owned by Mermac, Inc. and the rest by the public as at December 31, 2022. Both ALI and AC are publicly-listed companies incorporated in the Philippines. The Parent Company is listed in the Philippine Stock Exchange.

ALLHC and its subsidiaries, collectively referred to as "the Group", have principal business interests in holding companies, commercial leasing, industrial lot sales and development, and retail electricity supply (see Note 28).

The accompanying consolidated financial statements of the Group as of December 31, 2022 and 2021, and for the years ended December 31, 2022, 2021 and 2020 were approved by the Board of Directors (BOD) in a meeting dated February 28, 2023.

#### **Group Information**

The consolidated financial statements include the accounts of the Parent Company and the following subsidiaries of the Group:

		Percentage of Ownership				
Subsidiaries	Nature of Business	2022	2021	2020		
Laguna Technopark, Inc. (LTI)	Real Estate Development	100%	100%	95%		
Ecozone Power Management, Inc.	Purchase, Supply and Delivery of					
(EPMI)	Electricity and Cold Storage Operations	100%	100%	95%		
Unity Realty & Development Corporation						
(URDC)	Real Estate Development	100%	100%	100%		
	Real Estate and Investment Holding					
Orion Land, Inc. (OLI)	Company	100%	100%	100%		
Tutuban Properties, Inc. (TPI)	Real Estate, Mall Operations	100%	100%	100%		
TPI Holdings Corporation (TPIHC)	Investment Holding Company	100%	100%	100%		
Orion Property Developments, Inc.						
(OPDI)	Real Estate Development	100%	100%	100%		
Orion Beverage, Inc. (OBI)*	Manufacturing	100%	100%	100%		
1010	Real Estate, Warehouse Leasing		1000/	1000/		
LCI Commercial Ventures, Inc. (LCVI)	Operations	100%	100%	100%		
Luck Hock Venture Holdings, Inc.	011 5 1 4 11 111	000/	000/	000/		
(LHVHI)*	Other Business Activities	60%	60%	60%		
Orion Maxis, Inc. (OMI)*	Marketing and Administrative Services	100%	100%	100%		
Orion I Holdings Philippines, Inc. (OIHPI)*	Financial Holding Company	100%	100%	100%		
FLT Prime Insurance Corporation (FPIC)	Non-Life Insurance Company	78.77%	78.77%	78.77%		
A-FLOW Land I Corp	Real Estate Leasing	60.00%	-	_		
0.1	Management Information Technology		1000/	1000/		
Orion Solutions, Inc. (OSI)*	Consultancy Services	100%	100%	100%		

<sup>\*</sup> Inactive companies approved by their respective BOD for liquidation

All of the entities in the Group are incorporated in the Philippines.

The voting rights held by the Parent Company in its investments in subsidiaries are in proportion to its ownership interest.



#### LTI

LTI was incorporated on November 15, 1990 and is based in Laguna. LTI develops industrial parks and leases ready-built factory units and sells industrial lots to local and company locators.

On June 7, 2010, the BOD of LTI approved the setting up of a wholly owned subsidiary, EPMI, primarily to engage in the purchase, supply and delivery of electricity. EPMI was registered with the SEC on August 20, 2010.

In 2021, LTI infused additional capital to EPMI amounting to ₱314.75 million. The additional capital was used for acquisitions of cold storage facilities (see Note 14). Accordingly, EPMI paid documentary stamp tax amounting to ₱3.15 million on the original issuance of shares offset against retained earnings.

#### **URDC**

URDC owns a property in Pampanga, a prime location for the new industrial park of ALLHC, which caters to light and medium, non-polluting enterprises, from both global and local markets. The development will complement the overall plans of the Group as it envisions Pampanga Technopark to be a world-class industrial township.

On July 19, 2019, the Parent Company acquired from previous individual stockholders their entire outstanding shares of URDC representing 100% ownership.

The Parent Company partially paid the previous individual stockholders amounting to ₱1,184.70 million representing 50% of the total value of the shares. In September 2020, the Parent Company paid the first installment amounting to ₱716.84 million. The Parent Company has settled the remaining balance amounting to ₱477.89 million on September 16, 2021. This is accounted for as acquisition of an asset that does not constitute a business because the Group did not acquire a substantive process that significantly contribute to the ability to create outputs in order to be classified as a business.

The Group allocated the acquisition cost to inventory and investment property based on relative fair values (see Notes 6 and 11).

#### OLI

OLI operates a commercial building composed of a 5-storey shopping center and a 6-storey business processing outsourcing office with a gross leasable area of 60,000 square meters located along National Road, Alabang, Muntinlupa City.

# TPI

TPI operates the Tutuban Center, a 20-hecater commercial complex located in Manila City. The Tutuban Center will be the location of the North-South Railway Project (NSRP) Transfer Station which will interconnect with the LRT 2 West Station (see Note 11).

On April 1, 2015, TPI signed a Memorandum of Understanding (MOU) with the Department of Transportation and Communication (DOTC) (now the Department of Transportation or DOTr) and Philippine National Railways (PNR) to formalize the agreement to cooperate in the finalization and implementation of plans of the North-South Railway Project (NSRP).

#### I CVI

LCVI was a top manufacturer of ceramic floor and wall tiles in the Philippines and has a manufacturing plant in Laguna. In 2012, LCVI suspended its manufacturing operations and started renting out its warehouses in July 2014.



#### **FPIC**

In March 2017, FPIC surrendered its Certificate of Authority as it was no longer compliant with the net worth requirement of ₱550.00 million of the Insurance Commission (IC) as of December 31, 2016.

On April 20, 2017, the IC issued a Servicing License to FPIC, with authority limited to the following:

- a. accepting contract price payments from the policy holders;
- b. paying or settling claims arising under its non-life coverage; and/or,
- c. such other related services.

On September 7, 2018, the IC approved the Servicing Plan of FPIC. Based on the approved plan, FPIC has until April 19, 2019 to service policies expiring in 2019 and 2020 and to settle outstanding liabilities and obligations of FPIC.

On July 11, 2019, FPIC has submitted to the IC its request for the release of the security deposit. Based on IC Circular Letter No. 2013-35 (Guidelines on the Release of Security Deposit), the following applicability conditions have to be met before such request can be made:

- 1. The Company has no license to do insurance business; and
- 2. The Company is not under conservatorship, receivership or liquidation of the IC.

The above two (2) conditions have been met by FPIC.

On November 22, 2019, FPIC applied for the renewal of its Servicing License with the IC for one year or until December 31, 2020. The said renewal of license was made to conform with one year 'waiting period' for the claimants to file, submit or report to the IC any claim against FPIC. The waiting period will commence from the last publication date of the 'Notice to the Public' regarding FPIC's request for the release of its security deposit.

On January 4, 2021, the Insurance Commission approved FPIC's request for the termination of the servicing proceedings and withdrawal of the security deposit, subject to the following conditions,

- 1. FPIC, through its President, shall submit to the Commission a duly Notarized Undertaking and Quit Claim;
- 2. With respect to FPIC's request for the withdrawal of security deposit, it is worth stressing that though the said fund is exclusively earmarked for the payment of the company's liabilities to its policyholders, as distinguished from its corporate liabilities, the Commission has opined that the same may be applied to the latter, since any excess in the security deposit will in effect convert the same to its corporate assets.
- 3. The Commission has approved FPIC's withdrawal of security deposit, which shall be less by the value of the company's outstanding liabilities to its policyholders and other creditors, subject to the company's submission of the original or certified true copy of the notarized list of all outstanding liabilities.

FPIC's full compliance to the above conditions will trigger the Commission to proceed in the processing of the said request by publishing the required Notice of Withdrawal, as well as its issuance of the Certificate of Withdrawal, declaring FPIC's insurance business in the Philippines as officially withdrawn.

On May 27, 2021, FPIC received approval from the IC for the release of the security deposit.



### Inactive Companies

On September 2, 2016, the BOD of OMI and OSI approved and authorized the dissolution and liquidation of OMI and OSI by shortening their corporate term up to December 31, 2016.

On October 20, 2017, the BOD of OIHPI, OBI, LHVHI and TPIHC approved and authorized the dissolution and liquidation of these companies by shortening their corporate term up to December 31, 2017.

#### A-FLOW Land I Corp.

A-FLOW Land I Corp (A-FLOW Land) was incorporated and registered with the Philippine Securities and Exchange Commission (SEC) on August 12, 2022. On October 4, 2022, ALLHC entered into subscription agreement with Flow Luna I Property Pte. Ltd (FLOW) representing 60% interest in A-FLOW Land. A-FLOW Land's primary purpose is to invest in, deal, purchase or otherwise acquire and own, hold, use, lease, develop, manage, sell, assign, transfer, mortgage, pledge, hypothecate, exchange or otherwise dispose of real property of every kind and description, including lands, buildings, machines, whether for residential, commercial, agricultural, industrial or other purpose; construct or cause to be constructed on any such real property buildings, structures, improvements, and other appurtenances; and to rebuild, enlarge, alter, develop or improve any such buildings, structures, improvements, and appurtenances. Incorporation of A-FLOW Land resulted to the increase in the Group's non-controlling interest amounting to \$\mathbb{P}240.82\$ million.

#### Acquisition of Non-controlling Interest

On March 19, 2021, ALLHC purchased additional 2,013 LTI shares from non-controlling interests of Mitsubishi Corporation. The transaction was accounted as an equity transaction since there was no change in control. The movements within equity are accounted for as follows:

	(	Carrying value		
		of Non-	Difference	
	Consideration	controlling	recognized	
	Paid	interests	within Equity	
	(In Tho	(In Thousands, except for %)		
5% in MC	₽200.51	₽112.23	₽88.28	

Material Partly-Owned Subsidiaries with Material Economic Ownership Interest Information of the subsidiary that have material non-controlling economic interests follows:

LTI

	2022	2021	2020
	(In Thouse	ands, except fo	or %)
Proportion of equity interests held by	·	•	,
non-controlling interest	-%	-%	1.21%
Voting rights held by non-controlling interest	-%	-%	5%
Accumulated balances of non-controlling interest	₽-	₽-	₽143,033
Net income allocated to non-controlling interest	_	2,032	21,436
Comprehensive income allocated to material			
non-controlling interest	_	-	21,436



#### A-FLOW Land I Corp

	2022	2021	2020
	(In Thousands, except for %)		
Proportion of equity interests held by	•	-%	-%
non-controlling interest	40%		
Voting rights held by non-controlling interest	40%	-%	-%
Accumulated balances of non-controlling interest	<b>₽</b> 240,820	₽-	₽-
Net income allocated to non-controlling interest	62.88	_	_
Comprehensive income allocated to material			
non-controlling interest	62.88	-	_

# 2. Summary of Significant Accounting and Financial Reporting Policies

#### **Basis of Preparation**

The consolidated financial statements have been prepared on a historical cost basis, except for the debt and equity financial assets measured at fair value. The consolidated financial statements are presented in Philippine Peso, which is the Parent Company's functional currency. All amounts are rounded off to the nearest thousand (P1,000), except when otherwise indicated.

The consolidated financial statements provide comparative information in respect of the previous period.

# Statement of Compliance

The consolidated financial statements of the Group have been prepared in accordance with Philippine Financial Reporting Standards (PFRSs), as modified by the application of the financial reporting relief on the accounting for significant financing components as issued and approved by the SEC in response to the COVID-19 pandemic.

The Group has availed of the relief granted by the SEC under Memorandum Circular (MC) No. 34-2020 which further extended the deferral of PIC Q&A 2018-12-D (assessment if the transaction price includes a significant financing component) until December 31, 2023.

The details and the impact of the adoption of the above financial reporting reliefs are discussed in the Adoption of New and Amended Accounting Standards and Interpretations section of Note 2.

PFRSs include Philippine Financial Reporting Standards, Philippine Accounting Standards and Interpretations issued by the Philippine Interpretations Committee (PIC).

#### Basis of Consolidation

The consolidated financial statements comprise the financial statements of the Group as of December 31, 2022 and 2021 and for each of the three years in the period ended December 31, 2022.

Subsidiaries are consolidated from the date on which control is transferred to the Group and cease to be consolidated from the date on which control is transferred out of the Group. Assets, liabilities, income and expenses of a subsidiary acquired or disposed of during the year are included in the consolidated financial statements from the date the Group gains control until the date the group ceases control over a subsidiary.

Control is achieved when the Group is exposed, or has rights, to variable returns from its involvement with the investee and has the ability to affect those returns through its power over the investee. Specifically, the Group controls an investee if and only if the Group has:

a. power over the investee (i.e., existing rights that give it the current ability to direct the relevant activities of the investee);



- b. exposure, or rights, to variable returns from its involvement with the investee; and
- c. the ability to use its power over the investee to affect its returns.

Generally, there is a presumption that a majority of voting rights result in control.

When the Group has less than a majority of the voting or similar rights of an investee, the Group considers all relevant facts and circumstances in assessing whether it has power over an investee, including:

- a. the contractual arrangement with the other vote holders of the investee;
- b. rights arising from other contractual arrangements; and
- c. the Group's voting rights and potential voting rights.

The Group reassesses whether or not it controls an investee if facts and circumstances indicate that there are changes to one or more of the three elements of control.

The financial statements of the subsidiaries are prepared for the same accounting period as the Parent Company using uniform accounting policies. All significant intercompany transactions and balances between and among the Group, including intercompany profits and unrealized profits, are eliminated in the consolidation.

Non-controlling interests represent the portion of profit or loss and net assets in the subsidiaries not held by the Group and are presented separately in the consolidated statement of income, consolidated statement of comprehensive income and within equity in the consolidated statement of financial position, separately from the equity holders of the parent.

A change in the ownership interest of a subsidiary, without a loss of control, is accounted for as an equity transaction. Any difference between the amount by which the non-controlling interests are adjusted and the fair value of the consideration paid or received is recognized directly in equity as "Equity reserve" and attributed to the owners of the Parent Company.

If the Group losses control over a subsidiary, it derecognizes the related assets (including goodwill), liabilities, non-controlling interests and other components of equity, while the resultant gain or loss is recognized in profit or loss. Any investment retained is recognized at fair value.

# Changes in Accounting Policies and Disclosures

The accounting policies adopted are consistent with those of the previous financial year, except for the adoption of new standards effective as at January 1, 2022. The Group has not early adopted any standard, interpretation or amendment that has been issued but is not yet effective.

Unless otherwise indicated, adoption of these new standards did not have an impact on the consolidated financial statements of the Group.

• Amendments to PFRS 3, Reference to the Conceptual Framework

The amendments are intended to replace a reference to the Framework for the Preparation and Presentation of Financial Statements, issued in 1989, with a reference to the Conceptual Framework for Financial Reporting issued in March 2018 without significantly changing its requirements. The amendments added an exception to the recognition principle of PFRS 3, *Business Combinations* to avoid the issue of potential 'day 2'gains or losses arising for liabilities and contingent liabilities that would be within the scope of PAS 37, *Provisions, Contingent Liabilities and Contingent Assets* or Philippine-IFRIC 21, *Levies*, if incurred separately.

At the same time, the amendments add a new paragraph to PFRS 3 to clarify that contingent assets do not qualify for recognition at the acquisition date.



Amendments to PAS 16, Property, Plant and Equipment: Proceeds before Intended Use

The amendments prohibit entities deducting from the cost of an item of property, plant and equipment, any proceeds from selling items produced while bringing that asset to the location and condition necessary for it to be capable of operating in the manner intended by management. Instead, an entity recognizes the proceeds from selling such items, and the costs of producing those items, in profit or loss.

• Amendments to PAS 37, Onerous Contracts - Costs of Fulfilling a Contract

The amendments specify which costs an entity needs to include when assessing whether a contract is onerous or loss-making. The amendments apply a "directly related cost approach". The costs that relate directly to a contract to provide goods or services include both incremental costs and an allocation of costs directly related to contract activities. General and administrative costs do not relate directly to a contract and are excluded unless they are explicitly chargeable to the counterparty under the contract.

- Annual Improvements to PFRSs 2018-2020 Cycle
  - Amendments to PFRS 1, First-time Adoption of Philippines Financial Reporting Standards, Subsidiary as a first-time adopter

The amendment permits a subsidiary that elects to apply paragraph D16(a) of PFRS 1 to measure cumulative translation differences using the amounts reported in the parent's consolidated financial statements, based on the parent's date of transition to PFRS, if no adjustments were made for consolidation procedures and for the effects of the business combination in which the parent acquired the subsidiary. This amendment is also applied to an associate or joint venture that elects to apply paragraph D16(a) of PFRS 1.

 Amendments to PFRS 9, Financial Instruments, Fees in the '10 per cent' test for derecognition of financial liabilities

The amendment clarifies the fees that an entity includes when assessing whether the terms of a new or modified financial liability are substantially different from the terms of the original financial liability. These fees include only those paid or received between the borrower and the lender, including fees paid or received by either the borrower or lender on the other's behalf.

• Amendments to PAS 41, Agriculture, Taxation in fair value measurements

The amendment removes the requirement in paragraph 22 of PAS 41 that entities exclude cash flows for taxation when measuring the fair value of assets within the scope of PAS 41.

#### Future Changes in Accounting Policies

Pronouncements issued but not yet effective are listed below. Unless otherwise indicated, the Group does not expect that the future adoption of the said pronouncements will have a significant impact on its consolidated financial statements. The Group intends to adopt the following pronouncements when they become effective.

Effective beginning on or after January 1, 2023

- Amendments to PAS 1 and PFRS Practice Statement 2, Disclosure of Accounting Policies
- Amendments to PAS 8, Definition of Accounting Estimates
- Amendments to PAS 12, Deferred Tax related to Assets and Liabilities arising from a Single Transaction



Effective beginning on or after January 1, 2024

- Amendments to PAS 1, Classification of Liabilities as Current or Non-current
- Amendments to PFRS 16, Lease Liability in a Sale and Leaseback

Effective beginning on or after January 1, 2025

PFRS 17, Insurance Contracts

# Deferred effectivity

 Amendments to PFRS 10, Consolidated Financial Statements, and PAS 28, Sale or Contribution of Assets between an Investor and its Associate or Joint Venture

# **Current versus Noncurrent Classification**

The Group presents assets and liabilities in its statement of financial position based on a current and noncurrent classification.

An asset is current when it is:

- a. Expected to be realized or intended to be sold or consumed in normal operating cycle;
- b. Held primarily for the purpose of trading;
- c. Expected to be realized within twelve months after the reporting period; or
- d. Cash or cash equivalent unless restricted from being exchanged or used to settle a liability for at least twelve months after the reporting period.

All other assets are classified as non-current.

A liability is current when:

- a. It is expected to be settled in normal operating cycle;
- b. It is held primarily for the purpose of trading;
- c. It is due to be settled within twelve months after the reporting period; or
- d. There is no unconditional right to defer the settlement of the liability for at least twelve months after the reporting period.

The Group classifies all other liabilities as noncurrent.

Deferred tax assets and liabilities are classified as noncurrent assets and liabilities.

#### Fair Value Measurement

Fair value is the price that would be received to sell an asset or paid to transfer a liability in an orderly transaction between market participants at the measurement date. The fair value measurement is based on the presumption that the transaction to sell the asset or transfer the liability takes place either: (i) in the principal market for the asset or liability, or (ii) in the absence of a principal market, the most advantageous market for the asset or liability.

The principal or the most advantageous market must be accessible to the Group. The fair value of an asset or a liability is measured using the assumptions that market participants would use when pricing the asset or liability, assuming that market participants act in their economic best interest.

The Group uses valuation techniques that are appropriate in the circumstances and for which sufficient data are available to measure fair value, maximizing the use of relevant observable inputs and minimizing the use of unobservable inputs.

All assets and liabilities for which fair value is measured or disclosed in the consolidated financial statements are categorized within the fair value hierarchy, described as follows, based on the lowest level input that is significant to the fair value measurement as a whole:

- Level 1 Quoted (unadjusted) market prices in active markets for identical assets or liabilities
- Level 2 Valuation techniques for which the lowest level input that is significant to the fair value measurement is directly or indirectly observable



 Level 3 - Valuation techniques for which the lowest level input that is significant to the fair value measurement is unobservable

For financial assets and liabilities that are recognized in the consolidated financial statements on a recurring basis, the Group determines whether transfers have occurred between Levels in the hierarchy by re-assessing categorization (based on the lowest level input that is significant to the fair value measurement as a whole) at each end of the reporting period.

The fair value of financial instruments that are actively traded in organized financial markets is determined by reference to quoted market close prices at the close of business at the end of the reporting period. Financial instruments for which the fair value cannot be reasonably determined are carried at cost less any impairment in value.

For financial instruments where there is no active market, fair value is determined using valuation techniques. Such techniques include comparison to similar investments for which market observable prices exist and discounted cash flow analysis or other valuation models.

For the purpose of fair value disclosures, the Group has determined the classes of assets and liabilities on the basis of the nature, characteristics and risks of the asset or liability and the level of the fair value hierarchy.

#### Cash and Cash Equivalents

Cash includes cash on hand and in banks. Cash equivalents are short-term, highly liquid investments that are readily convertible to known amounts of cash with original maturities of three (3) months or less from dates of placement and that are subject to an insignificant risk of change in value.

#### **Financial Instruments**

# Date of recognition

The Group recognizes a financial asset or a financial liability in the consolidated statement of financial position when it becomes a party to the contractual provisions of the instrument. Purchases or sales of financial assets that require delivery of assets within the time frame established by regulation or convention in the marketplace are recognized on the settlement date.

#### Financial assets

# Initial recognition and measurement

Financial assets are classified, at initial recognition, as subsequently measured at amortized cost, fair value through other comprehensive income (OCI), and fair value through profit or loss.

The classification of financial assets at initial recognition depends on the financial asset's contractual cash flow characteristics and the Group's business model for managing them. The Group initially measures a financial asset at its fair value plus, in the case of a financial asset not at fair value through profit or loss, transaction costs.

In order for a financial asset to be classified and measured at amortized cost or fair value through OCI, it needs to give rise to cash flows that are 'solely payments of principal and interest (SPPI)' on the principal amount outstanding. This assessment is referred to as the SPPI test and is performed at an instrument level.

The Group's business model for managing financial assets refers to how it manages its financial assets in order to generate cash flows. The business model determines whether cash flows will result from collecting contractual cash flows, selling the financial assets, or both.

# Subsequent measurement

For purposes of subsequent measurement, financial assets are classified in four categories:

- Financial assets at amortized cost (debt instruments)
- Financial assets at fair value through OCI with recycling of cumulative gains and losses (debt instruments)



- Financial assets designated at fair value through OCI with no recycling of cumulative gains and losses upon derecognition (equity instruments)
- Financial assets at fair value through profit or loss

#### Financial assets at amortized cost

This category is the most relevant to the Group. The Group measures financial assets at amortized cost if both of the following conditions are met:

- The financial asset is held within a business model with the objective to hold financial assets in order to collect contractual cash flows; and
- The contractual terms of the financial asset give rise on specified dates to cash flows that are solely payments of principal and interest on the principal amount outstanding.

Financial assets at amortized cost are subsequently measured using the effective interest (EIR) method and are subject to impairment. Gains and losses are recognized in profit or loss when the asset is derecognized, modified or impaired.

The Group's financial assets at amortized cost includes cash and cash equivalents, short-term Investments, receivables and amounts owed to related parties.

### Disposal of financial assets at amortized cost

When financial assets at amortized cost are disposed, these are assessed whether the Group is consistent with its objective of collecting contractual cash flows until maturity. In the event that disposals have been concluded as infrequent and insignificant, the financial assets continue to be accounted at amortized cost (see Note 5).

# Financial assets at fair value through OCI (debt instruments)

The Group measures debt instruments at fair value through OCI if both of the following conditions are met:

- (a) The financial asset is held within a business model with the objective of both holding to collect contractual cash flows and:
- (b) Selling and the contractual terms of the financial asset give rise on specified dates to cash flows that are solely payments of principal and interest on the principal amount outstanding

For debt instruments at fair value through OCI, interest income, foreign exchange revaluation and impairment losses or reversals are recognized in profit or loss and computed in the same manner as for financial assets measured at amortized cost. The remaining fair value changes are recognized in OCI. Upon derecognition, the cumulative fair value change recognized in OCI is recycled to profit or loss.

The Group's debt instruments at fair value through OCI includes government securities owned by the Group.

Financial assets designated at fair value through OCI (equity instruments)

Upon initial recognition, the Group can elect to classify irrevocably its equity investments as equity instruments designated at fair value through OCI when they meet the definition of equity under PAS 32, *Financial Instruments: Presentation* and are not held for trading. The classification is determined on an instrument-by-instrument basis.

Gains and losses on these financial assets are never recycled to profit or loss. Dividends are recognized as other income in profit or loss when the right of payment has been established, except when the Group benefits from such proceeds as a recovery of part of the cost of the financial asset, in which case, such gains are recorded in OCI. Equity instruments designated at fair value through OCI are not subject to impairment assessment.

The Group's financial assets at fair value through OCI includes investments in quoted and unquoted equity instruments.



# Financial assets at fair value through profit or loss

Financial assets at fair value through profit or loss include financial assets held for trading, financial assets designated upon initial recognition at fair value through profit or loss, or financial assets mandatorily required to be measured at fair value. Financial assets are classified as held for trading if they are acquired for the purpose of selling or repurchasing in the near term. Derivatives, including separated embedded derivatives, are also classified as held for trading unless they are designated as effective hedging instruments. Financial assets with cash flows that are not solely payments of principal and interest are classified and measured at fair value through profit or loss, irrespective of the business model. Notwithstanding the criteria for debt instruments to be classified at amortized cost or at fair value through OCI, as described above, debt instruments may be designated at fair value through profit or loss on initial recognition if doing so eliminates, or significantly reduces, an accounting mismatch.

Financial assets at fair value through profit or loss are carried in the consolidated statement of financial position at fair value with net changes in fair value recognized in profit or loss.

#### Derecognition

A financial asset (or, where applicable, a part of a financial asset or part of a group of similar financial assets) is primarily derecognized (i.e., removed from the consolidated statement of financial position) when:

- The rights to receive cash flows from the asset have expired, or,
- The Group has transferred its rights to receive cash flows from the asset or has assumed an obligation to pay the received cash flows in full without material delay to a third party under a 'pass-through' arrangement; and either (a) the Group has transferred substantially all the risks and rewards of the asset, or (b) the Group has neither transferred nor retained substantially all the risks and rewards of the asset, but has transferred control of the asset

When the Group has transferred its rights to receive cash flows from an asset or has entered into a pass-through arrangement, it evaluates if, and to what extent, it has retained the risks and rewards of ownership. When it has neither transferred nor retained substantially all of the risks and rewards of the asset, nor transferred control of the asset, the Group continues to recognize the transferred asset to the extent of its continuing involvement. In that case, the Group also recognized an associated liability. The transferred asset and the associated liability are measured on a basis that reflects the rights and obligations that the Group has retained.

Continuing involvement that takes the form of a guarantee over the transferred asset is measured at the lower of the original carrying amount of the asset and the maximum amount of consideration that the Group could be required to repay.

# Impairment of financial assets

The Group recognizes an allowance for expected credit losses (ECLs) for all debt instruments not held at fair value through profit or loss. ECLs are based on the difference between the contractual cash flows due in accordance with the contract and all the cash flows that the Group expects to receive, discounted at an approximation of the original effective interest rate. The expected cash flows will include cash flows from other credit enhancements (e.g., lessee's deposit) that are integral to the contractual terms.

For trade receivables except real estate receivable, the Group applies a simplified approach in calculating ECLs. The Group does not track changes in credit risk, instead, recognizes a loss allowance based on lifetime ECLs at each reporting date. The Group has established a provision matrix that is based on its historical credit loss experience, adjusted for forward-looking factors specific to the debtors and the economic environment.

Vintage approach accounts for expected credit losses by calculating the cumulative loss rates of a given real estate receivable pool. It derives the probability of default from the historical data of a homogenous portfolio that share the same origination period. The information on the number of defaults during fixed time intervals of the accounts is utilized to create the probability of default model.



It allows the evaluation of the loan activity from its origination period until the end of the contract period. In addition to primary drivers like macroeconomic indicators of qualitative factors such as, but not limited to, forward-looking data on inflation rate was added to the expected loss calculation to reach a forecast supported by both quantitative and qualitative data points.

The probability of default is applied to the estimate of the loss arising on default which is based on the difference between the contractual cash flows due and those that the Group would expect to receive, including from the repossession of the subject real estate property, net of cash outflows. For purposes of calculating loss given default, accounts are segmented based on the type of facility. In calculating the recovery rates, the Group considered collections of cash and/or cash from resale of real estate properties after foreclosure, net of direct costs of obtaining and selling the real estate properties after the default event such as commission and refurbishment. As these are future cash flows, these are discounted back to the time of default using the appropriate effective interest rate, usually being the original effective interest rate (EIR) or an approximation thereof.

The Group considers a financial asset in default generally when contractual payments are 30 days past due for commercial leasing and 90 days past due for real estate and property development or when sales are cancelled supported by a notarized cancellation letter executed by the Group and customer. However, in certain cases, the Group may also consider a financial asset to be in default when internal or external information indicates that the Group is unlikely to receive the outstanding contractual amounts in full before taking into account any credit enhancements held by the Group.

For other financial assets such as nontrade receivables, insurance receivables, amounts owed by related parties, refundable deposits and other receivables, ECLs are recognized in two stages. For credit exposures for which there has not been a significant increase in credit risk since initial recognition, ECLs are provided for credit losses that result from default events that are possible within the next 12-months (a 12-month ECL). For those credit exposures for which there has been a significant increase in credit risk since initial recognition, a loss allowance is required for credit losses expected over the remaining life of the exposure, irrespective of the timing of the default (a lifetime ECL).

For cash and cash equivalents and short-term investments, the Group applies the low credit risk simplification. The Group uses the ratings from Standard and Poor's (S&P), Moody's and Fitch to determine whether the debt instrument has significantly increased in credit risk (i.e., no longer low credit risk). The probability of default and loss given defaults are publicly available and are used by the Group to estimate ECLs. It is the Group's policy to measure ECLs on such instruments on a 12-month basis. However, when there has been a significant increase in credit risk since origination, the allowance will be based on the lifetime ECL.

The Group's debt instruments at fair value through OCI comprise solely of government securities. The Group considers a debt investment security to have low credit risk when its credit risk rating is equivalent to the globally understood definition of 'investment grade'.

#### Financial liabilities

# Initial recognition and measurement

Financial liabilities are classified, at initial recognition, as financial liabilities at fair value through profit or loss, loans and borrowings, payables, or as derivatives designated as hedging instruments in an effective hedge, as appropriate.

All financial liabilities are recognized initially at fair value and, in the case of loans and borrowings and payables, net of directly attributable transaction costs.

The Group's financial liabilities include "Accounts payable and accrued expenses" (other than "Taxes payable" which is covered by other accounting standard), "Amounts owed to related parties", "Subscriptions payable", "Rental and other deposits" and "Lease liabilities".



# Subsequent measurement

The measurement of financial liabilities depends on their classification, as described below:

#### Financial liabilities at fair value through profit or loss

Financial liabilities at fair value through profit or loss include financial liabilities held for trading and financial liabilities designated upon initial recognition as at fair value through profit or loss.

Financial liabilities are classified as held for trading if they are incurred for the purpose of repurchasing in the near term. This category also includes derivative financial instruments entered into by the Group that are not designated as hedging instruments in hedge relationships as defined by PFRS 9. Separated embedded derivatives are also classified as held for trading unless they are designated as effective hedging instruments.

Gains or losses on liabilities held for trading are recognized in profit or loss.

Financial liabilities designated upon initial recognition at fair value through profit or loss are designated at the initial date of recognition, and only if the criteria in PFRS 9 are satisfied. The Group has not designated any financial liability as at fair value through profit or loss.

#### Other Financial Liabilities

This is the category most relevant to the Group and includes liabilities arising from operations.

Other financial liabilities are recognized initially at fair value and are subsequently carried at amortized cost, taking into account the impact of applying the effective interest method of amortization (or accretion) for any related premium, discount and any directly attributable transaction costs. Gains and losses on other financial liabilities are recognized in the consolidated statement of income when the liabilities are derecognized, as well as through the amortization process.

The Group's long-term debt, amounts owed to related parties, accounts payable and accrued expenses and rental and other deposits are classified under this category.

# Derecognition

A financial liability is derecognized when the obligation under the liability is discharged or cancelled or expires. When an existing financial liability is replaced by another from the same lender on substantially different terms, or the terms of an existing liability are substantially modified, such an exchange or modification is treated as the derecognition of the original liability and the recognition of a new liability. The difference in the respective carrying amounts is recognized in profit or loss.

### Offsetting of financial instruments

Financial assets and financial liabilities are offset and the net amount is reported in the consolidated statement of financial position if there is a currently enforceable legal right to offset the recognized amounts and there is an intention to settle on a net basis, to realize the assets and settle the liabilities simultaneously.

#### Real Estate Held for Sale and Development

Real estate held for sale and development is carried at the lower of cost and NRV. NRV is the selling price in the ordinary course of business, less the costs of completion, marketing and distribution. Cost includes acquisition cost of the land plus development and improvement costs.

# Other Current Assets

Other current assets are resources that the Group expects to consume or realize within its operating cycle. These are carried at cost, less any impairment in value. Included under these are creditable withholding taxes (CWTs), input value added tax (VAT), and prepayments.

#### **CWTs**

CWTs represent taxes withheld by the Group's customer on sale of goods and services which are claimed against income tax due. The excess over the income tax payable is either carried over in the succeeding period for the same purpose or claimed for refund.



#### VAT

Revenues, expenses, and assets are recognized net of the amount of VAT, if applicable.

When VAT from sales of goods and/or services (output VAT) exceeds VAT passed on from purchases of goods or services (input VAT), the excess is recognized as payable in the consolidated statement of financial position. When VAT passed on from purchases of goods or services (input VAT) exceeds VAT from sales of goods and/or services (output VAT), the excess is recognized as an asset in the consolidated statement of financial position to the extent of the recoverable amount.

The net amount of VAT recoverable from the taxation authority is included as part of "Other current assets" and Other noncurrent assets" in the consolidated statement of financial position.

#### **Prepayments**

Prepayments are expenses paid in advance and recorded as asset before they are utilized. Prepaid expenses are apportioned to expense over the period covered by the payment and charged to the appropriate expense accounts when incurred.

#### <u>Investments in Joint Ventures</u>

Investments in joint ventures are accounted under the equity method of accounting. A joint arrangement is a contractual arrangement whereby two or more parties undertake an economic activity that is subject to joint control, and a joint venture is a joint arrangement that involves the establishment of a separate entity in which each venturer has an interest.

An investment is accounted using the equity method from the day it becomes a joint venture. On acquisition of investment, the excess of the cost of investment over the investor's share in the net fair value of the investee's identifiable assets, liabilities and contingent liabilities is accounted for as a subsumed goodwill and included in the carrying amount of the investment and not amortized. Any excess of the investor's share of the net fair value of the investee's identifiable assets, liabilities and contingent liabilities over the cost of the investment is excluded from the carrying amount of the investment, and instead included in the determination of the share in the earnings of the investees.

Under the equity method, the investments in the investee companies are carried in the consolidated statement of financial position at cost plus pose-acquisition changes in the Group's share in the net assets of the investee companies, less any impairments in values. The consolidated statement of income reflects the share of the results of the operations of the investee companies. The Group's share of post-acquisition movements in the investee's equity reserves is recognized directly in equity. Profits and losses resulting from transactions between the Group and the investee companies are eliminated to the extent of the interest in the investee companies and for unrealized losses to the extent that there is no evidence of impairment of the asset transferred. Dividends received are treated as a reduction of the carrying value of the investment.

The Group discontinues applying the equity method when their investments in the investee companies are reduced to zero. Unless otherwise, additional losses are not recognized when the group has guaranteed certain obligations of the investee companies. When the investee companies subsequently report net income, the Group will resume applying the equity method but only after its share of that net income equals the share of net losses not recognized during the period the equity method was suspended.

The reporting dates of the investee companies and the Group are identical and the investee companies' accounting policies conform to those used by the Group for like transactions and events in similar circumstances.

Upon loss of joint control over the joint venture, the Group measures and recognizes any retaining investment at its fair value. Any difference between the carrying amount of the joint venture upon loss of joint control and the fair value of the retaining investment and proceeds from disposal is recognized in the consolidated statement of income.



#### **Investment Properties**

The Group's investment properties include properties utilized in its mall operations, commercial building and certain land and land improvements which are held for rentals while the rest of the land is held for capital appreciation.

Investment properties are stated at cost less accumulated depreciation and any accumulated impairment losses. Land is stated at cost less any impairment in value.

Expenditures incurred after the investment property has been put in operation, such as repairs and maintenance costs, are normally charged against income in the period in which the costs are incurred.

Depreciation and amortization of investment properties are computed using the straight-line method over the estimated useful lives of the investment properties as follows:

	Useful life in years
Land improvements	30
Buildings and improvements	7-40
Machineries and equipment	9-25

Leasehold improvements are amortized on a straight-line basis over the estimated useful lives or the term of the lease, whichever is shorter.

The estimated useful lives and the depreciation and amortization method are reviewed periodically to ensure that the period and method of depreciation and amortization are consistent with the expected pattern of economic benefits from items of investment properties.

Investment properties are derecognized when they have been disposed of or when the investment property is permanently withdrawn from use and no future economic benefit is expected from its disposal. The difference between the net disposal proceeds and the carrying amount of the asset is recognized in profit or loss in the period of derecognition.

Transfers are made to or from investment property only when there is a change in use. For a transfer from investment property to owner-occupied property, the deemed cost for subsequent accounting is the fair value at the date of change in use. If owner-occupied property becomes an investment property, the Group accounts for such property in accordance with the policy stated under property and equipment up to the date of change in use.

The Group classifies its buildings and improvements and land and improvements either as investment property or owner-occupied property based on its current intentions where it will be used. When buildings and improvements as well as land and improvements are held for capital appreciation or when management is still undecided as to its future use, it is classified as investment property. Buildings and improvements and land and improvements which are held for rent are classified as investment properties.

# Constructions-in-progress

The Group's constructions-in-progress are carried at cost and transferred to the related investment property account when the construction and related activities to prepare the property for its intended use are complete, and the property is ready for occupation.

# Property and Equipment

Property and equipment are carried at cost, less accumulated depreciation, amortization and any impairment in value. The initial cost of property and equipment consists of its purchase price, including import duties, taxes and any directly attributable costs of bringing the asset to its working condition and location for its intended use. Expenditures incurred after the property and equipment have been put into operation, such as repairs and maintenance and overhaul costs, are normally charged to operations in the year in which the costs are incurred. In situations where it can be clearly



demonstrated that the expenditures have resulted in an increase in the future economic benefit expected to be obtained from the use of an item of property and equipment beyond its originally assessed standard of performance, the expenditures are capitalized as an additional cost of property and equipment. Land is stated at cost less any impairment in value.

Depreciation and amortization are calculated on a straight-line basis over the estimated useful life of the property and equipment as follows:

	Useful life in years
Leasehold improvements	3-5
Buildings	30
Machinery and equipment	5-10
Transportation equipment	5
Furniture, fixtures and equipment	3-5

Leasehold improvements are amortized on a straight-line basis over three (3) to five (5) years or the term of the lease, whichever is shorter.

An item of property and equipment is derecognized upon disposal or when no future economic benefits are expected from its use or disposal. Any gain or loss arising on derecognition of the asset (calculated as the difference between the net disposal proceeds and the carrying amount of the asset) is included in profit or loss in the year the asset is derecognized.

The residual values, useful lives and depreciation and amortization method are reviewed and adjusted if appropriate, at each end of the reporting period.

Fully depreciated assets are retained in the accounts until these are no longer in use. When assets are sold or retired, the cost and the related accumulated depreciation and amortization and any impairment in value are derecognized and any gain or loss resulting from their disposal is included in profit or loss.

# Software Costs

Acquired software license is capitalized on the basis of costs incurred to acquire and bring to use the specific software. Software license is amortized on a straight-line basis over its estimated useful life of three (3) to four (4) years. Costs associated with the development or maintenance of computer software programs are recognized as expense when incurred in profit or loss.

An item of software license is derecognized upon disposal or when no future economic benefits are expected to arise from the continued use of the asset. Any gain or loss arising on de-recognition of the asset is included in profit or loss in the year the items is derecognized.

The Group's capitalized software costs includes purchase price payments for new software and other directly related costs necessary to bring the asset to its intended use.

## Other Noncurrent Assets

Other noncurrent assets consist of advance rental, deferred acquisition cost, refundable deposits, deferred input VAT, spare parts and supplies and other prepayments that will be consumed twelve (12) months after each end of the reporting period.

# Deferred Acquisition Costs

Costs incurred in relation to the acquisition of insurance contracts such as commissions are deferred and charged to commission expense in proportion to premium revenue recognized.

Subsequent to initial recognition, these costs are amortized using the 24th method where the deferred acquisition cost pertains to the commissions for the last two months of the year. Amortization is charged to profit or loss. The unamortized acquisition costs are shown as "Deferred acquisition cost" under "Other noncurrent assets".



## Advances to suppliers and contractors

These are carried at cost less impairment losses, if any.

# **Impairment of Nonfinancial Assets**

# Inventories and Real Estate Held for Sale and Development

The Group recognizes provision for inventory losses when the net realizable values of inventory items become lower than the costs due to obsolescence or other causes. Obsolescence is based on the physical and internal condition of inventory items. Obsolescence is also established when inventory items are no longer marketable. Obsolete goods, when identified, are written down to their net realizable values.

Investment Properties, Property and Equipment, Software Costs and Right-of-use Assets
The Group assesses at each end of the reporting period whether there is an indication that
investment properties, property and equipment and software costs may be impaired. If any such
indication exists and where the carrying values exceed the estimated recoverable amounts, the
assets or cash-generating units (CGU) are written down to their estimated recoverable amounts. The
estimated recoverable amount of an asset is the greater of fair value less cost to sell and value in
use. The fair value less cost to sell is the amount obtainable from the sale of an asset in an arm'slength transaction less the costs of disposal while value in use is the present value of estimated future
cash flows expected to arise from the continuing use of an asset and from its disposal at the end of its
useful life. In assessing value in use, the estimated future cash flows are discounted to their present
value using a pre-tax discount rate that reflects current market assessments of the time value of
money and the risks specific to the asset.

For an asset that does not generate largely independent cash inflows, the estimated recoverable amount is determined for the CGU to which the asset belongs. Impairment losses of continuing operations are recognized in profit or loss in those expense categories consistent with the function of the impaired asset.

Recovery of impairment losses recognized in prior years is recorded when there is an indication that the impairment losses recognized for the asset no longer exist or have decreased. The recovery is recorded in the consolidated statement of income. However, the increased carrying amount of an asset due to a recovery of an impairment loss is recognized to the extent that it does not exceed the carrying amount that would have been determined had no impairment loss been recognized for that asset in prior years.

#### Nonfinancial Other Current and Noncurrent Assets

The Group first assesses whether there are indications of impairment on nonfinancial other current and noncurrent assets. When indicators exist, the Group estimates the recoverable amount of the asset and recognizes impairment loss in profit or loss to reduce the carrying amount to the recoverable value.

# Rental and Other Deposits

Customer rental and other deposits represent payments from tenants on leased properties which are refundable at the end of the lease contract. These are initially measured at fair value and subsequently measured at amortized cost.

#### Subscriptions Payable

Subscriptions payable pertains to the Group's unpaid subscription of shares of stock of other entities. These are recognized and carried in the books at the original subscription price in which shares of stock will be issued upon payment.



# Combinations of Entities Under Common Control

Business combinations of entities under common control are accounted for using the pooling of interest method. The pooling of interest method is generally considered to involve the following:

- The assets and liabilities of the combining entities are reflected in the consolidated financial statements at their carrying amounts as of date of acquisition. No adjustments are made to reflect fair values, or recognize any new assets or liabilities, at the date of the combination. The only adjustments that are made are those adjustments to harmonize accounting policies.
- No new goodwill is recognized as a result of the combination. The only goodwill that is recognized is any existing goodwill relating to either of the combining entities. Any difference between the consideration paid or transferred and the equity acquired is reflected within equity.

The financial information in the consolidated financial statements are not restated for periods prior to the combination of the entities under common control as allowed by the Philippine Interpretations Committee (PIC) Q&A No. 2012-01.

#### **Asset Acquisitions**

If the assets acquired and liabilities assumed in an acquisition transaction do not constitute a business as defined under PFRS 3, the transaction is accounted for as an asset acquisition. The Group identifies and recognizes the individual identifiable assets acquired (including those assets that meet the definition of, and recognition criteria for, intangible assets) and liabilities assumed. The acquisition cost is allocated to the individual identifiable assets and liabilities on the basis of their relative fair values at the date of purchase. Such transaction or event does not give rise to goodwill. Where the Group acquires a controlling interest in an entity that is not a business, but obtains less than 100% of the entity, after it has allocated the cost to the individual assets acquired, it notionally grosses up those assets and recognizes the difference as non-controlling interests.

#### Capital Stock

Common shares are classified as equity.

Incremental costs directly attributable to the issuance of new shares are shown in equity as a deduction, net of tax, from the proceeds. The excess of proceeds from issuance of shares over the par value of shares are credited to "Additional paid-in capital". Subscription receivables pertains to the uncollected portion of the subscribed shares and is presented net against capital stock.

# **Retained Earnings**

Retained earnings represent accumulated earnings of the Group.

#### **Equity Reserves**

Equity reserves pertain to the excess of the cost of business combinations over the net carrying amounts of the assets and liabilities of the acquired companies.

#### Treasury Shares and Shares Held by a Subsidiary

Treasury shares are own shares (ALLHC and subsidiaries) acquired by the Group. These are measured at acquisition cost and presented as deduction against equity. No gain or loss is recognized in profit or loss on the purchase, sale, issuance or cancellation of the Parent Company's own equity instruments. Any difference between the carrying amount and the consideration, if reissued, is recognized in additional paid-in capital.

The Parent Company's shares acquired by a subsidiary is presented as "Shares held by a subsidiary" under the equity section.

#### Share-based Payments

The Group has equity-settled, share-based compensation plan with its employees. The Group has an employee stock ownership plan (ESOWN) which allows the grantees to purchase the Group's shares at a discounted price. The Group recognizes stock compensation expense over the holding period. These are accounted for as limited-recourse loan-type share plans. Dividends paid on the awards are treated as installment payment against the exercise price of the options. The cost of



equity-settled transactions is determined by the fair value at the date when the grant is made using an appropriate valuation model. That cost is recognized, together with a corresponding increase in "Equity reserves" in equity, in "Personnel expense" account

#### Other Comprehensive Income (Loss)

Other comprehensive income (loss) comprises items of income and expense that are not recognized in the consolidated statement of income for the year in accordance with PFRS.

#### Revenue Recognition

#### Revenue from Contract with Customers

Revenue from contracts with customers is recognized when control of the goods or services are transferred to the customer at an amount that reflects the consideration to which the Group expects to be entitled in exchange for those goods or services. The Group has generally concluded that it is the principal in its revenue arrangements, except for the provisioning of water, electricity, air- conditioning and common use service area in its mall retail spaces, wherein it is acting as agent.

The disclosures of significant accounting judgements, estimates and assumptions relating to revenue from contracts with customers are provided in Note 3.

# Sale of Electricity Revenue

The Group recognizes revenue from electricity services over time using the output method as the customer receives and consumes the benefit from the performance of the related utility service. As a practical expedient allowed under PFRS 15, the Group recognizes revenue in the amount to which the Group has a right to invoice since the Group bills a fixed amount for every kilowatt hour of electricity delivered. Electricity is billed every month according to the billing cycles of the customer.

#### Rental

Rental income arising from operating leases on investment properties is accounted for on a straight-line basis over the lease terms.

#### Rent Concessions

Rental concessions are treated as reductions to the rental income granted to lessees and accounted for as variable rent.

#### Real estate sales

The Group derives its real estate revenue from sale of industrial lots. Revenue from sale of industrial lots are recognized over time during the development period (or percentage of completion) since based on the terms and conditions of its contract with the customers, the Group's performance does not create an asset with an alternative use and the Group has an enforceable right to payment for performance completed to date.

In measuring the progress of its performance obligation over time, the Group uses the output method. The Group recognizes revenue based on direct measurements of the value to customers of the goods or services transferred to date, relative to the remaining goods or services promised under the contract. Progress is measured using survey of performance completed to date. This is based on the monthly project accomplishment report prepared by the third-party surveyor as approved by the construction manager which integrates the surveys of performance to date of the construction activities for both sub-contracted and those that are fulfilled by the developer itself.

Contract costs include all direct materials and labor costs and those indirect costs related to contract performance. Expected losses on contracts are recognized immediately when it is probable that the total contract costs will exceed total contract revenue. Changes in contract performance, contract conditions and estimated profitability are recognized in the year in which the changes are determined.



#### Cold Storage Revenue

The Group recognizes revenue from cold storage services over time using the output method as the customer receives and consumes the benefit from the performance of the related storage service. As a practical expedient allowed under PFRS 15, the Group recognizes revenue in the amount to which the Group has a right to invoice since the Group bills a fixed and variable amount every month.

#### Insurance Premiums and Commissions - net

Premiums from short-duration insurance contracts are recognized as revenue over the period of the contracts using the 24th method, except for premiums arising from marine cargo where the provision for unearned premiums pertains to the premiums for the last two months of the year. The portion of the premiums written that relates to the unexpired periods of the policies at financial reporting dates is accounted for as "Reserve for unearned premiums" and shown as part of "Accounts payable and accrued expenses" in the consolidated statement of financial position. The related reinsurance premiums ceded that pertain to the unexpired periods at financial reporting dates are accounted for as "Deferred reinsurance premiums" and shown under "Other noncurrent assets" in the consolidated statement of financial position. The net changes in these accounts between financial reporting dates are charged to or credited against income for the period.

Reinsurance commissions are recognized as revenue over the period of the contracts using the 24th method, except for marine cargo where the deferred reinsurance commission pertains to the premiums for the last two months of the year.

The portion of the commissions that relates to the unexpired periods of the policies at the financial reporting date is accounted for as "Due to reinsurers and ceding companies" and shown as part of "Accounts payable and accrued expenses" in the consolidated statement of financial position.

#### Interest Income

For all financial instruments measured at amortized cost and interest-bearing financial assets classified as financial assets at FVOCI and AFS financial assets, interest income is recorded using the EIR, which is the rate that exactly discounts estimated future cash receipts through the expected life of the financial instrument or a shorter period, where appropriate, to the net carrying amount of the financial asset.

#### Dividend Income

Dividend income is recognized when the Group's right to receive the payment is established.

#### Cost and Expenses

#### Cost recognition for real estate sales

The Group recognizes costs relating to satisfied performance obligations as these are incurred. These include costs of land, land development, professional fees, depreciation, permits and licenses. These costs are allocated to the saleable area, with the portion allocable to the sold area being recognized as costs of sales while the portion allocable to the unsold area being recognized as part of real estate inventories.

# Cost of purchased power and services

Purchased power represents the cost of electricity supplied to contestable customers. This includes generation charges, transmission line fees, capacity fees and systems losses which are recognized in profit or loss when the electricity purchased is consumed.

#### Cost of rental services

Cost of rental services are direct costs incurred in the normal course of the business, are recognized when incurred and generally measured in the amount paid or payable. These comprise cost of rent, utilities, depreciation and others.



#### Operating expenses

Operating expenses consist of all expenses associated with the development and execution of marketing and promotional activities and expenses incurred in the direction and general administration of day-to-day operations of the Group. These are generally recognized when the service is incurred, or the expense arises.

#### Costs to obtain contract

The incremental costs of obtaining a contract with a customer are recognized as an asset if the Company expects to recover them. The Company has determined that commissions paid to brokers on the sale of completed real estate units are deferred when recovery is reasonably expected and are charged to expense in the period in which the related revenue is recognized as earned. Commission expense is included in the "Cost of real estate sold" account in the statement of income.

Costs incurred prior to obtaining contract with customer are not capitalized but are expensed as incurred.

#### Earnings Per Share

Basic earnings per share amounts are calculated by dividing net profit for the year attributable to ordinary equity holders of the Parent Company by the weighted average number of ordinary shares outstanding during the year.

Diluted earnings per share amounts are calculated by dividing the net profit attributable to ordinary equity holders of the Parent Company (after adjusting for interest on any convertible preference shares) by the weighted average number of ordinary shares outstanding during the year plus the weighted average number of ordinary shares that would be issued on conversion of all the dilutive potential ordinary shares into ordinary shares.

#### Income Tax

#### Current Income Tax

Current income tax assets and liabilities for the current and prior periods are measured at the amount expected to be recovered from or paid to the taxation authorities. The income tax rates and income tax laws used to compute the amount are those that are enacted or substantively enacted as at the end of the reporting period.

Current income tax relating to items recognized directly in equity is recognized in equity and not in profit or loss. Management periodically evaluates positions taken in the tax returns with respect to situations in which applicable tax regulations are subject to interpretation and establishes provisions where appropriate.

#### Deferred Income Tax

Deferred income tax is provided using the liability method on temporary differences between the tax bases of assets and liabilities and their carrying amounts for financial reporting purposes at the end of the reporting period.

Deferred income tax liabilities are recognized for all taxable temporary differences, except:

- when the deferred income tax liability arises from the initial recognition of goodwill or an asset or liability in a transaction that is not a business combination and, at the time of the transaction, affects neither the accounting profit nor taxable profit or loss; and
- in respect of taxable temporary differences associated with investments in subsidiaries, associates and interests in joint ventures, when the timing of the reversal of the temporary differences can be controlled and it is probable that the temporary differences will not reverse in the foreseeable future.



Deferred income tax assets are recognized for all deductible temporary differences, carry forward benefits of unused net operating loss carryover (NOLCO) and unused tax credits from excess minimum corporate income tax (MCIT), to the extent that it is probable that sufficient future taxable profits will be available against which the deductible temporary differences, and the carry forward of unused NOLCO and MCIT can be utilized, and except if it arises from initial recognition and those associated with the investments in subsidiaries, associates and joint ventures as discussed above.

The carrying amount of deferred income tax assets is reviewed at each end of the reporting period and reduced to the extent that it is no longer probable that sufficient future taxable profits will be available to allow all or part of the deferred income tax asset to be utilized. Unrecognized deferred income tax assets are reassessed at each end of the reporting period and are recognized to the extent that it has become probable that sufficient future taxable profits will allow the deferred income tax asset to be recovered.

Deferred income tax assets and liabilities are measured at the income tax rates that are expected to apply to the year when the asset is realized or the liability is settled, based on income tax rates (and income tax laws) that have been enacted or substantively enacted at each end of the reporting period.

Deferred income tax relating to items recognized outside profit or loss is recognized outside profit or loss. Deferred income tax items are recognized in correlation to the underlying transaction either in the profit or loss or directly in equity.

Deferred income tax assets and deferred income tax liabilities are offset if, and only if, a legally enforceable right exists to set off current income tax assets against current income tax liabilities and the deferred income tax assets and liabilities relate to income taxes levied by the same taxation authority on either the same taxable entity or different taxable entities which intend to either settle current tax liabilities and assets on a net basis, or to realize the assets and settle the liabilities simultaneously, in each future period in which significant amounts of deferred tax assets or liabilities are expected to be settled or recovered. Subsidiaries operating in the Philippines file income tax returns on an individual basis. Thus, the deferred tax assets and deferred tax liabilities are offset on a per entity basis.

# Retirement Benefits Costs

The Group has a funded, non-contributory defined benefit retirement plan.

The net defined benefit liability or asset is the aggregate of the present value of the defined benefit obligation at the end of the reporting period reduced by the fair value of plan assets (if any), adjusted for any effect of limiting a net defined benefit asset to the asset ceiling. The asset ceiling is the present value of any economic benefits available in the form of refunds from the plan or reductions in future contributions to the plan.

The cost of providing benefits under the defined benefit plans is actuarially determined using the projected unit credit method. This method reflects service rendered by employees to the date of valuation and incorporates assumptions concerning the employees' projected salaries.

Defined benefit costs comprise the following:

- Service cost
- Net interest on the net defined benefit liability or asset
- Remeasurements of net defined benefit liability or asset

Service costs which include current service costs, past service costs and gains or losses on non-routine settlements are recognized as retirement benefits costs under "Personnel expenses" in the consolidated statement of income. Past service costs are recognized when plan amendment or curtailment occurs. These amounts are calculated periodically by independent qualified actuaries.



Net interest on the net defined benefit liability or asset is the change during the period in the net defined benefit liability or asset that arises from the passage of time which is determined by applying the discount rate based on government bonds to the net defined benefit liability or asset. Net interest on the net defined benefit liability or asset is recognized as "Interest income (expense)" in the consolidated statement of income.

Remeasurements comprising actuarial gains and losses and any change in the effect of the asset ceiling (excluding net interest on defined benefit liability) are recognized immediately in OCI in the period in which they arise. Remeasurements are not reclassified to profit or loss in subsequent periods.

Plan assets are assets that are held by a long-term employee benefit fund or qualifying insurance policies. Plan assets are not available to the creditors of the Group, nor can they be paid directly to the Group. Fair value of plan assets is based on market price information. When no market price is available, the fair value of plan assets is estimated by discounting expected future cash flows using a discount rate that reflects both the risk associated with the plan assets and the maturity or expected disposal date of those assets (or, if they have no maturity, the expected period until the settlement of the related obligations). If the fair value of the plan assets is higher than the present value of the defined benefit obligation, the measurement of the resulting defined benefit asset is limited to the present value of economic benefits available in the form of refunds from the plan or reductions in future contributions to the plan.

The Group's right to be reimbursed of some or all of the expenditure required to settle a defined benefit obligation is recognized as a separate asset at fair value when and only when reimbursement is virtually certain.

#### Employee Leave Entitlement

Employee entitlements to annual leave are recognized as a liability when they are accrued to the employees. The undiscounted liability for leave expected to be settled wholly before twelve (12) months after the end of the reporting period is recognized for services rendered by employees up to the end of the reporting period.

# **Leases**

The Group assesses at contract inception whether a contract is, or contains, a lease. That is, if the contract conveys the right to control the use of an identified asset for a period of time in exchange for consideration.

# Group as a lessee

The Group applies a single recognition and measurement approach for all leases, except for short-term leases and leases of low-value assets. The Group recognizes lease liabilities to make lease payments and right-of-use assets representing the right to use the underlying assets.

#### a) Right-of-use assets

The Group recognizes right-of-use assets at the commencement date of the lease (i.e., the date the underlying asset is available for use). Right-of-use assets are measured at cost, less any accumulated depreciation and impairment losses, and adjusted for any remeasurement of lease liabilities. The cost of right-of-use assets includes the amount of lease liabilities recognized, initial direct costs incurred, and lease payments made at or before the commencement date less any lease incentives received and estimate of costs to be incurred by the lessee in dismantling and removing the underlying asset, restoring the site on which it is located or restoring the underlying asset to the condition required by the terms and conditions of the lease. Unless the Group is reasonably certain to obtain ownership of the leased asset at the end of the lease term, the recognized right-of-use assets are depreciated on a straight-line basis over the shorter of its estimated useful life and the lease term of 20 to 40 years.

The right-of-use assets are also subject to impairment. Refer to the accounting policies in impairment of non-financial assets.



#### b) Lease liabilities

At the commencement date of the lease, the Group recognizes lease liabilities measured at the present value of lease payments to be made over the lease term. The lease payments include fixed payments (including in-substance fixed payments) less any lease incentives receivable, variable lease payments that depend on an index or a rate, and amounts expected to be paid under residual value guarantees. The lease payments also include the exercise price of a purchase option reasonably certain to be exercised by the Group and payments of penalties for terminating the lease, if the lease term reflects the Group exercising the option to terminate. Variable lease payments that do not depend on an index or a rate are recognized as expense in the period in which the event or condition that triggers the payment occurs.

In calculating the present value of lease payments, the Group uses its incremental borrowing rate at the lease commencement date because the interest rate implicit in the lease is not readily determinable. After the commencement date, the amount of lease liabilities is increased to reflect the accretion of interest and reduced for the lease payments made. In addition, the carrying amount of lease liabilities is remeasured if there is a modification, a change in the lease term, a change in the in-substance fixed lease payments or a change in the assessment to purchase the underlying asset.

#### c) Short-term leases and leases of low-value assets

The Group applies the short-term lease recognition exemption to its short-term leases (i.e., those leases that have a lease term of 12 months or less from the commencement date and do not contain a purchase option). It also applies the lease of low-value assets recognition exemption to leases that are low value. Lease payments on short-term leases and leases of low-value assets are recognized as expense on a straight-line basis over the lease term.

#### Group as a lessor

Leases in which the Group does not transfer substantially all the risks and rewards incidental to ownership of an asset are classified as operating leases. Rental income arising is accounted for on a straight-line basis over the lease terms and is included in revenue in profit or loss due to its operating nature. Initial direct costs incurred in negotiating and arranging an operating lease are added to the carrying amount of the leased asset and recognized over the lease term on the same basis as rental income. Contingent rents are recognized as revenue in the period in which they are earned.

#### Foreign Currency Translation

Transactions in foreign currencies are initially recorded in Philippine Peso based on the exchange rates prevailing at the dates of the transactions. Monetary assets and liabilities denominated in foreign currencies are retranslated at the functional currency exchange rate at the end of the reporting period. All differences arising on settlement or translation of monetary items are taken to the consolidated statement of income. Non-monetary items that are measured in terms of historical cost in a foreign currency are translated using the exchange rates as at the dates of the initial transactions.

# **Provisions**

Provisions are recognized when the Group has a present obligation (legal or constructive) as a result of past event, it is probable that an outflow of resources embodying economic benefits will be required to settle the obligation and a reliable estimate can be made of the amount of the obligation.

When the Group expects some or all of a provision to be reimbursed, for example, under an insurance contract, the reimbursement is recognized as a separate asset, but only when the reimbursement is virtually certain. The expense relating to any provision is presented in the consolidated statement of income, net of any reimbursement.



#### Contingencies

Contingent liabilities are not recognized in the consolidated financial statements. These are disclosed unless the possibility of an outflow of resources embodying economic benefits is remote. Contingent assets are not recognized in the consolidated financial statements but are disclosed when an inflow of economic benefit is probable.

#### Segment Reporting

The Group's operating businesses are recognized and managed according to the nature of the products or services offered, with each segment representing a strategic business unit that serves different markets. The BOD is the chief operating decision maker of the Group. Segment assets and liabilities reported are those assets and liabilities included in measures that are used by the BOD.

Segment revenue, expenses and performance include transfers between business segments. The transfers are accounted for at competitive market prices charged to unaffiliated customers for similar products. Such transfers are eliminated in consolidation.

## Events After the End of the Reporting Period

Post year-end events that provide additional information about the Group's financial position at the end of the reporting period (adjusting events) are reflected in the consolidated financial statements. Post year-end events that are not adjusting events are disclosed in the consolidated financial statements when material.

#### 3. Significant Accounting Judgments, Estimates and Assumptions

The preparation of the consolidated financial statements in accordance with PFRS requires the Group to make judgments and estimates that affect the reported amounts of assets, liabilities, revenues and expenses and disclosures, at the end of the reporting period. Future events may occur which will cause the assumptions used in arriving at the estimates to change. The effects of any change in judgments and estimates are reflected in the consolidated financial statements as they become reasonably determinable.

Judgments, estimates and assumptions are continually evaluated and are based on historical experience and other factors, including expectations of future events that are believed to be reasonable under the circumstances. However, actual outcome can differ from these estimates.

# **Judgments**

In the process of applying the Group's accounting policies, management has made the following judgments, apart from those involving estimations, which have the most significant effect on the amounts recognized in the consolidated financial statements:

Determining the lease term of contracts with renewal and termination options – Group as lessee The Group determines the lease term as the non-cancellable term of the lease, together with any periods covered by an option to extend the lease if it is reasonably certain to be exercised, or any periods covered by an option to terminate the lease, if it is reasonably certain not to be exercised. The renewal periods for leases of land with longer non-cancellable periods (i.e., 10 to 15 years) are not included as part of the lease term since it is reasonably certain that the Group will exercise the option to renew or not exercise the option to terminate. Renewal or termination of lease is subject to mutual agreement with the lessors.

# Business combination or acquisition of group of assets

The Group acquired a group of assets that relate to a line of business of another legal entity. At the time of acquisition, the Group considers whether the acquisition represents the acquisition of a business under PFRS 3. The Group accounts for the acquisition as a business combination where an integrated set of activities is acquired in addition to the properties. The Group concluded that the acquisition included inputs (such as facilities, customers, etc.), substantive processes (storage and maintenance services, and other operational processes), and the ability to produce outputs (storage and leasing revenues). The relevant disclosures are presented in Note 14.



#### Classification of joint venture

The Group's investment in joint venture is structured in separate incorporated entity. The respective joint arrangement agreement requires unanimous consent from all parties to the agreement for the relevant activities identified. The Group and the party to the agreement only have the rights to the net assets of the joint venture through the terms of contractual arrangements.

# Assessing Operating Lease Commitments - Group as Lessor

The Group has entered into commercial property leases on its investment properties portfolio. The Group has determined that it retains all the significant risks and rewards of ownership of these properties which are leased out under operating lease arrangements.

#### Assessment Whether Rental Concessions fall under Lease Modification

In line with the rental relief framework implemented by the government to support businesses and the broader economy due to the impact of COVID-19, the Group waived its right to collect rent and other charges as part of various rent concessions it granted to lessees such as rent payment holiday or rent payment reductions.

The Group applies judgment when assessing whether the rent concessions granted is considered a lease modification under PFRS 16.

In making the judgment, the Group determines whether the rent concessions granted has changed the scope of the lease, or the consideration thereof, that was not part of the original terms and conditions of the lease. The Group assessed that the rent concessions it granted to lessees do not qualify as lease modifications since the term and conditions under the corresponding lease contracts have not been modified by the waiver and therefore, is not a lease modification under PFRS 16.

The rent concession granted by the Group for the years ended December 31, 2022 and 2021 amounted to ₱129.90 million and ₱215.69 million, respectively.

# Definition of default and credit-impaired financial assets

The Group defines a financial instrument as in default, which is fully aligned with the definition of credit-impaired, when it meets one or more of the following criteria:

Quantitative criteria – for trade receivables from real estate sales, the customer receives a notice of cancellation and does not continue the payments. For rental receivables, the customers receive letter of collection.

#### Qualitative criteria

The customer meets unlikeliness to pay criteria, which indicates the customer is in significant financial difficulty. These are instances where:

- a. The customer is experiencing financial difficulty or is insolvent
- b. The customer is in breach of financial covenant(s)
- c. An active market for that financial asset has disappeared because of financial difficulties
- d. Concessions have been granted by the Group, for economic or contractual reasons relating to the customer's financial difficulty
- e. It is becoming probable that the customer will enter bankruptcy or other financial reorganization

The criteria above have been applied to the financial instruments held by the Group and are consistent with the definition of default used for internal credit risk management purposes. The default definition has been applied consistently throughout the Group's expected loss calculation.

#### Sale of real estate receivables

The Group entered into arrangements with banks wherein it discounted its real estate receivables without recourse. The Group believes that the sales transactions are not more than infrequent. Accordingly, the Group continues to present trade receivables at amortized cost as it remains to hold trade receivables with the objective of collecting contractual cash flows until maturity.



#### Estimates and Assumptions

The key estimates and assumptions concerning the future and other key sources of estimation uncertainty at the end of the reporting period, that have a significant risk of causing a material adjustment to the carrying amounts of assets and liabilities within the next financial year are discussed below. The Group based its assumptions and estimates on parameters available when the consolidated financial statements were prepared. Existing circumstances and assumptions about future developments, however, may change due to market changes in circumstances arising beyond the control of the Group. Such changes are reflected in the assumptions when they occur.

#### Leases - Estimating the incremental borrowing rate

The Group cannot readily determine the interest rate implicit in the lease, therefore, it uses its incremental borrowing rate (IBR) to measure lease liabilities. The IBR is the rate of interest that the Group would have to pay to borrow over a similar term, and with a similar security, the funds necessary to obtain an asset of a similar value to the right-of-use asset in a similar economic environment. The IBR therefore reflects what the Group 'would have to pay', which requires estimation when no observable rates are available (such as for subsidiaries that do not enter into financing transactions) or when they need to be adjusted to reflect the terms and conditions of the lease. The Group estimates the IBR using observable inputs (such as market interest rates) when available and is required to make certain entity-specific estimates.

The Group's lease liabilities amounted to ₱1,732.55 million and ₱1,770.58 million as at December 31, 2022 and 2021, respectively (see Note 29).

# Provision for expected credit losses of trade and other receivables

The Group uses a provision matrix to calculate ECLs for trade receivables except for receivables from real estate. The provision rates are based on days past due for groupings of various customer segments that have similar loss patterns.

The provision matrix is initially based on the Group's historical observed default rates. The Group will calibrate the matrix to adjust the historical credit loss experience with forward-looking information such as Gross Domestic Product growth rate and inflation rate. At every reporting date, the historical observed default rates are updated and changes in the forward-looking estimates are analyzed.

The Group uses vintage analysis approach to calculate ECLs for real estate receivable. The vintage analysis accounts for expected losses by calculating the cumulative loss rates of a given loan pool. It derives the probability of default from the historical data of a homogenous portfolio that share the same origination period. The information on the number of defaults during fixed time intervals of the accounts is utilized to create the PD model. It allows the evaluation of the loan activity from its origination period until the end of the contract period.

The assessment of the correlation between historical observed default rates, forecast economic conditions (gross domestic product and inflation rate) and ECLs is also significant estimate. The amount of ECLs is sensitive to changes in circumstances and of forecast economic conditions. The Group's historical credit loss experience and forecast of economic conditions may also not be representative of customer's actual default in the future. The information about the ECLs on the Group's trade receivables is disclosed in Notes 5 and 32.

Estimating Useful Lives of Depreciable Investment Properties and Property and Equipment
The estimated useful lives used as bases for depreciating and amortizing the Group's investment
properties and property and equipment were determined on the basis of management's assessment
of the period within which the benefits of these asset items are expected to be realized taking into
account actual historical information on the use of such assets as well as industry standards and
averages applicable to the Group's assets. The Group estimates the useful lives of its investment
properties and property and equipment based on the period over which the assets are expected to be
available for use. The estimated useful lives of investment properties and property and equipment
are reviewed, at least, annually and are updated if expectations differ from previous estimates due to
physical wear and tear and technical or commercial obsolescence on the use of these assets. It is



possible that future results of operations could be materially affected by changes in these estimates brought about by changes in the factors mentioned above. A reduction in the estimated useful lives of these assets increases depreciation and amortization and decreases the carrying value of investment properties and property and equipment.

The carrying value of property and equipment amounted to ₱1,090.02 million and ₱723.46 million as at December 31, 2022 and 2021, respectively, net of accumulated depreciation, amortization and impairment amounting to ₱139.14 million and ₱107.95 million as at December 31, 2022 and 2021, respectively (see Note 12).

The carrying value of investment properties amounted to ₱11,691.55 million and ₱9,710.51 million as at December 31, 2022 and 2021, respectively (see Note 11).

Information on the estimated useful life of investment properties and property and equipment is included in Note 2.

# Determining Retirement Benefits Liability

The cost of defined retirement obligation as well as the present value of the defined benefit obligation is determined using actuarial valuations. The actuarial valuation involves making various assumptions. These include the determination of the discount rates, future salary increases, mortality rates and future retirement increases. Due to the complexity of the valuation, the underlying assumptions and its long-term nature, defined benefit obligation are highly sensitive to changes in these assumptions. The assumptions are reviewed at each end of the reporting period.

Current service costs amounted to ₱3.50 million, ₱4.14 million and ₱1.37 million for the years ended December 31, 2022, 2021 and 2020, respectively. As at December 31, 2022 and 2021, net pension assets of the Group amounted to ₱10.72 million and ₱11.82 million, respectively (see Note 25).

In determining the appropriate discount rate, management considers the interest rates of government bonds that are denominated in the currency in which the benefits will be paid, with extrapolated maturities corresponding to the expected duration of the defined benefit obligation. Further details about the assumptions used are provided in Note 25.

# Assessing Realizability of Deferred Income Tax Assets

The Group reviews the carrying amounts of deferred income tax assets at each end of the reporting period and reduces it to the extent that it is no longer probable that sufficient future taxable profits will be available to allow all or part of the deferred income tax assets to be utilized. Judgments and estimation are required to determine the amount of deferred income tax assets that can be recognized based upon the likely timing and level of future taxable income together with future tax planning strategies. However, there is no assurance that the Group will generate sufficient future taxable profits to allow all or part of its deferred income tax assets to be utilized.

Deferred income tax assets recognized in the books amounted to ₱559.66 million and ₱584.39 million as at December 31, 2022 and 2021, respectively (see Note 26).

The temporary differences, NOLCO and MCIT for which no deferred income tax assets were recognized, as the management has assessed that it is not probable that sufficient future taxable income will be available for which the benefit of the deferred income tax assets can be utilized, are disclosed in Note 26.

#### Assessing and Estimating Contingencies and Provisions

The Group is involved in certain disputes for which the Group has recognized provisions for probable expenses, which may be incurred, and disclosed relevant information about such contingencies. Total provision for probable losses amounted to ₱6.00 million, nil and ₱5.00 million in 2022, 2021 and 2020, respectively. Total reversal of provision for probable losses amounted to nil, ₱5.14 million and ₱31.00 million in 2022, 2021 and 2020, respectively (see Note 30).



# 4. Cash and Cash Equivalents

This account consists of:

	2022	2021
	(In Thousand	s)
Cash on hand	₽288	₽270
Cash in banks	439,191	80,983
Cash equivalent	11,139	_
	<b>₽</b> 450,618	₽81,253

Cash in banks earn interest at the respective bank deposit rates. Cash equivalents are made for varying periods of up to three months depending on the immediate cash requirements of the Company and earn interest at the respective short-term deposit rates.

Cash equivalents pertain to short-term, highly liquid investments that are readily convertible to known amounts of cash with original maturities of three (3) months or less from date of acquisition and subject to an insignificant risk of changes in value. Interest rates ranges from 2.5% to 4.0% in 2022.

Interest earned from cash and cash equivalents amounted to ₱0.85 million, ₱0.67 million, and ₱3.73 million, in 2022, 2021 and 2020, respectively (see Note 24).

#### 5. Receivables

This account consists of:

	2022	2021
	(In Thous	ands)
Trade debtors		
Land sales	₽3,239,104	₽1,405,980
Receivables from tenants	541,741	624,114
Retail electricity	21,333	123,041
Nontrade receivables	92,758	120,484
Insurance receivables	29,305	29,305
Others	353,699	276,398
	4,277,940	2,579,322
Less allowance for expected credit losses	273,977	296,720
	4,003,963	2,282,602
Less noncurrent portion	2,193,044	1,128,026
	₽1,810,919	₽1,154,576

Receivables from land sales represent amounts arising from sale of industrial lots, which are collectible in monthly installments within two to five years from the date of sale. The Group sold receivables on a without recourse basis to partner mortgage bank amounting to nil and ₱1,373.61 million (gross of unamortized discount) in 2022 and 2021, respectively. 2021 receivables were sold at a discount of ₱56.26 million with total net proceeds ₱1,254.65 million.



Movements in the unamortized discount of the Group's receivables follow:

	2022	2021
	(In Thousands)	
Trade receivables at nominal amount	<b>P</b> 3,459,809	₽1,487,311
Less unearned interest:		_
Balance at beginning of year	81,331	68,978
Additions during the year	191,826	91,592
Accretion for the year (Note 24)	(52,452)	(16,543)
Unamortized discount on sold receivables	-	(62,696)
Balance at end of year	220,705	81,331
Trade receivables at discounted amount	₽3,239,104	₽1,405,980

Receivables from tenants represent the outstanding receivables arising from the lease of warehouse units, mall and office spaces and cold storage operations and are collectible within 30 days from billing date. This includes both the fixed and variable portion of lease.

Receivables from retail electricity consist of uncollected and unbilled electricity to customers which are consumed after meter reading cut-off dates. The credit term of these receivables is from 9 to 15 days from the date of billing. This account also consists of electricity sales made by the Group to customers traded through Wholesale Electricity Spot Market (WESM).

Nontrade receivables consist mainly of receivables from the government related to expropriation against certain properties of the Group in Laguna. Nontrade receivables are noninterest-bearing and are due and demandable.

Insurance receivables consist of premium receivables from policyholders, insurance agents and reinsurance companies and reinsurance recoverable on paid and unpaid losses from facultative and treaty reinsurers. These accounts are generally on 90 days term. This is fully provided with an allowance.

Other receivables include noninterest-bearing receivables of OLI from Cosco Land Corporation (CLC) which are due and demandable amounting to ₱160.45 million as at December 31, 2022 and 2021. These receivables are collateralized by the shares of stock of Cyber Bay owned by CLC. The receivables from CLC are fully provided with an allowance.

The movements of allowance for expected credit losses on receivables follow:

	Trade debtors	Insurance receivables	Non-trade receivables	Others	Total
			(In Thou	sands)	
At December 31, 2020	₽106,988	₽8,848	₽39,691	₽165,741	₽321,268
Provisions (Note 21)	8,680	20,457	-	_	29,137
Reversal during the year	_	-	(39,691)	_	(39,691)
Write-off	(13,994)	_	` -'	_	(13,994)
At December 31, 2021	101,674	29,305	_	165,741	296,720
Write-off	(22,743)	_	-	· -	(22,743)
At December 31, 2022	₽78,931	₽29,305	P-	₽165,741	₽273,977



# 6. Real Estate Held for Sale and Development

The details of this account follow:

	2022	2021
	(In Thousa	ands)
Land	₽4,423,990	₽3,437,865
Less allowance for impairment losses	39,848	39,848
	₽4,384,142	₽3,398,017

Land consists of parcels of land located in Cavite, Misamis Oriental, Laguna, Batangas, Palawan, Tarlac and Pampanga.

The composition of inventoriable costs as at December 31 follows:

	2022	2021
	(In Thouse	ands)
Land cost	₽3,858,590	₽2,913,247
Construction overhead and other related costs	565,400	524,618
	₽4,423,990	₽3,437,865

The rollforward analysis of real estate held for sale and development follows:

	2022	2021
	(In Thousands)	
Balance at the beginning of the year	₽3,437,865	₽3,277,109
Acquisition	1,711,692	506,695
Development costs incurred	387,589	685,709
Cost of real estate sales (Note 23)	(1,113,156)	(1,031,648)
	4,423,990	3,437,865
Less allowance for impairment loss	39,848	39,848
	₽4,384,142	₽3,398,017

There is no movement in allowance for impairment losses as of December 31, 2022 and 2021.

Lot sales recognized in 2022 and 2021 amounted to P2,354.27 million and P2,052.86 million, respectively (P1,275.51 in 2020) (see Note 28).

Lot inventories recognized as cost of real estate sales amounted to ₱1,113.16 million and ₱1,031.65 million in 2022 and 2021, respectively (₱561.80 million in 2020) (see Note 23).

There are no real estate inventories held as collateral as at December 31, 2022 and 2021.

# 7. Financial Assets at FVOCI

The details of this account follow:

	2022	2021
	(In Thousar	nds)
Listed equity securities (Note 18)	₽51,567	₽49,568
Quoted debt securities	72,591	94,691
	₽124,158	₽144,259



Financial assets at FVOCI pertain to investments in equity securities and debt instruments which are not held for trading and which the Group has irrevocably designated at FVOCI, as the Group considers these investments to be strategic in nature.

Equity securities include 1,388,101,405 shares of Cyber Bay valued at nil both in 2022 and 2021, (see Note 20). In 2021, the shares of Cyber Bay were suspended from trading for an indefinite period and the investment in Cyber Bay was revalued based on net asset values as of reporting date.

Quoted debt securities pertain to government securities owned by the Group. These are reserved investments in accordance with the provisions of the Insurance Commission as security for the benefit of policy holders and creditors of FPIC.

Movements of unrealized valuation gain (losses) on financial assets at FVOCI follows:

	N	on-controlling	
	Equity Holders	Interests	Total
	(In	Thousands)	
At December 31, 2020	(₽626,651)	₽2,891	(₱623,760)
Fair value changes	(463,036)	(1,991)	(465,027)
At December 31, 2021	(1,089,687)	900	(1,088,787)
Fair value changes	(7,464)	(2,206)	(9,670)
At December 31, 2022	(1,097,151)	(₱1,306)	(P1,098,456)

Proceeds from the sale of financial assets at FVOCI amounted to ₱9.50 million, nil and ₱4.63 million for the years ended December 31, 2022, 2021 and 2020, respectively.

The Group made additional investments in equity instruments amounting to nil, nil and ₱1.52 million for the years ended December 31, 2022, 2021 and 2020, respectively.

Interest earned from financial assets at FVOCI amounted to ₱2.81 million, ₱2.60 million and ₱0.11 million in 2022, 2021 and 2020, respectively (see Note 24).

#### 8. Financial Assets at FVPL

This account pertains to investments in redeemable preferred shares and Unit Investment Trust Fund (UITF) designated as financial assets at FVPL.

Fair value of financial assets at FVPL as at December 31, 2022 and 2021 amounted to ₱4.62 million and ₱4.80 million, respectively. Unrealized (gain) loss from financial assets at FVPL amounted to ₱0.18 million, (₱0.06 million) and (₱0.26 million) in 2022, 2021 and 2020, respectively.

Dividend income earned from these shares amounted to nil, P0.24 million and P0.13 million in 2022, 2021 and 2020.

#### 9. Other Current Assets

This account consists of:

	2022	2021
	(In Thousa	nds)
Input VAT	₽1,090,001	₽542,756
CWTs	387,668	354,616
Advances to suppliers and contractors	175,968	45,195



	2022	2021	
	(In Thousands)		
Prepayments	₽99,612	₽60,392	
Refundable deposits	8,160	63,242	
Ice and beverages	4,925	4,155	
	1,766,334	1,070,356	
Less allowance for impairment losses	8,953	8,953	
	₽1,757,381	₽1,061,403	

Input VAT pertains to VAT passed on from purchases of goods or services which is applied against output VAT.

Creditable withholding taxes (CWTs) are available for offset against income tax payable in the future periods.

Advances to suppliers and contractors pertain to advance payment to service contractors for construction services of the Group's real estate held for sale and development.

Prepayments pertain to prepaid insurance, taxes and licenses and other prepaid expenses that are to be amortized over a period of one (1) year.

Refundable deposits pertain to EPMI's utility deposit for the initial set-up of electricity supply by public utility companies and interest earned from these deposits accrue to the customers of EPMI. These deposits earn interest equivalent to the Peso Savings Account Interest rate of Land Bank of the Philippines on the first working day of the year, or other government banks subject to approval of ERC and may be refunded or applied to outstanding bill balance or differential billing upon termination of contract. The said deposits are equivalent to one (1) month estimated monthly billing and shall be adjusted annually to reflect the average billing during a one year period; or to replace any deposit previously applied; or to reflect the increase or decrease in load, or the number of the customers.

Movements in the allowance for impairment losses follow:

	2022	2021
	(In Thousands)	1
Balances at beginning of year	₽8,953	₽2,747
Provisions (Note 21)	-	6,206
Balances at end of year	₽8,953	₽8,953

#### 10. Investments in Joint Venture

On October 4, 2022, ALLHC entered into Joint Venture agreement with Flow Luna I Property Pte. Ltd (FLOW) representing 50% interest in A-FLOW Properties I Corp (AFLOW PropCo), a joint venture involved in the establishing, developing, operating, leasing, and owning digital, critical, and physical infrastructure of and for data center facilities and other digital transformative technologies, as well as to render and provide services ancillary to the foregoing. Its registered office and principal place of business is at Unit 2B Administration Building 1, Annex North Main Avenue Laguna Technopark Biñan (Poblacion) Laguna, Region IV-A Calabarzon..



Set out below is the summarized financial information for A-FLOW PropCo as of December 31, 2022 (in thousands):

Current assets	₽232,643
Noncurrent assets	66,092
Current liabilities	(770)
Equity	297,966
Proportion of groups ownership	50%
Group's share in identifiable net assets	₽148,983
Carrying amount of the investment	181,145
Capitalized transaction costs	32,162

ALLHC has not incurred any contingent liabilities as at December 31, 2022 in relation to its interest in the joint ventures, nor do the joint ventures themselves have any contingent liabilities for which the ALLHC is contingently liable.

ALLHC's capital commitments is to fund equity required for the joint venture *pari passu* and on a *pro rata* basis to their agreed ownership ratio and in accordance with the terms of the joint venture agreement, provided that if there are shareholders of the company other than FLOW, ALLHC and where applicable, their respective affiliates, the shareholders will fund equity based on their prevailing ownership ration. ALLHC did not receive any dividends from the joint venture.

Investment in joint venture includes professional fees amounting to ₱32.16 million.

# 11. Investment Properties

The details of this account follow:

	2022				
	<b>Buildings and</b>	Land and	Construction		
	Improvements	Improvements	in Progress	Total	
		(In Tho	usands)		
Cost					
At beginning of year	₽10,779,379	₽1,948,321	₽347,940	₱13,075,640	
Additions (Note 14)	761,905	1,341,137	232,554	2,335,596	
Reclassifications	39,620	-	(39,620)	-	
At end of year	11,580,904	3,289,458	540,874	15,411,236	
Accumulated Depreciation and Amortization					
At beginning of year	3,334,710	27,211	-	3,361,921	
Depreciation and amortization (Notes 21 and 23)	353,881	676	_	354,557	
At end of year	3,688,591	27,887	_	3,716,478	
Balance before impairment	7,892,313	3,261,571	540,874	11,694,758	
Less allowance for impairment losses	-	3,209	· -	3,209	
Net book values	₽7,892,313	₽3,258,362	₽540,874	₽11,691,549	

	2021				
	Buildings and	Land and	Construction in		
	Improvements	Improvements	Progress	Total	
		(In Tho	usands)		
Cost					
At beginning of year	₽9,863,186	₽1,921,699	₽817,032	₽12,601,917	
Additions	175,495	26,622	271,606	473,723	
Reclassifications	740,698	_	(740,698)	-	
At end of year	10,779,379	1,948,321	347,940	13,075,640	
Accumulated Depreciation and Amortization					
At beginning of year	3,008,679	26,605	-	3,035,284	
Depreciation and amortization (Notes 21 and 23)	326,031	606	-	326,637	
At end of year	3,334,710	27,211	-	3,361,921	
Balance before impairment	7,444,669	1,921,110	347,940	9,713,719	
Less allowance for impairment losses	-	3,209	-	3,209	
Net book values	₽7,444,669	₽1,917,901	₽347,940	₽9,710,510	



#### TPI

Investment properties of TPI substantially represent buildings and leasehold improvements on the land leased from PNR which are utilized in the TPI's mall operations and held for rentals.

#### LCI

The excess of appraised values over the acquisition costs of the properties is shown under the "Revaluation increment" account in the consolidated statement of financial position and in the consolidated statement of changes in equity. An amount corresponding to the difference between the depreciation based on the revalued carrying amount of the asset and depreciation based on the original cost is transferred annually from "Revaluation increment" to "Retained earnings" account in the consolidated statement of financial position.

#### Fair Value of Investment Properties

The aggregate fair value of the Group's investment properties of buildings, land and improvements amounted to ₱18,829.96 million and ₱20,906.73 million as of December 31, 2022 and 2021, respectively. The fair values of the buildings, land and improvements of the Group is determined using income approach method (except URDC where sales comparison approach method has been used) considers rental escalation rate for the minimum rental guaranteed for the remaining life of the buildings and building improvements using the discount rate and terminal capitalization rate ranging from 10% to 11% and 5% to 10%, respectively.

The fair values of the investment properties were determined by independent professionally qualified appraisers from Cuervo Appraisers Inc. The following table provides the fair value hierarchy of the Group's investment properties as of December 31, 2022 and 2021:

#### 2022

LULL					Fair value meas	surement using	
					Quoted prices	Significant	Significant
					in active	observable	unobservable
		Valuation			markets	inputs	inputs
	Observable Inputs	Technique	Date of Valuation	Total	(Level 1)	(Level 2)	(Level 3)
					(In Thou	sands)	
Land properties							
LCVI	Expected rents and		lulu 04 0000	B4 040 C47	P_	₽_	₽1,342,647
LCVI	expenses Comparable selling	Income Approach	July 21, 2020	₽1,342,647	F-	<b>F-</b>	F1,342,647
URDC	price	approach	March 10, 2020	3,562,976	_	_	3,562,976
Building	price	арргоасп	March 10, 2020	0,002,570			0,002,070
Dullulling	Expected rents and						
OLI	expenses	Income approach	December 15, 2022	6,750,728	_	_	6,750,728
	Expected rents and			.,,			,,
TPI	expenses	Income approach	December 13, 2022	3,432,623	_	_	3,432,623
	Expected rents and	• • • • • • • • • • • • • • • • • • • •	,	, ,			
LCVI	expenses	Income approach	July 21, 2020	996,117			996,117
	Expected rents and						
LTI	expenses	Income approach	February 5, 2021	2,744,874	-	_	2,744,874
2021							
<u> 202 1</u>					Fair value mea	eurement using	
					i ali value illea	Significant	Significant
					Quoted prices in	observable	unobservable
					active markets	inputs	inputs
	Observable Inputs	Valuation Technique	Date of Valuation	Total	(Level 1)	(Level 2)	(Level 3)
-	OBCOLVADIO III PALO	· anadion i ooningao	Date of Variation	· otai	(In Thou		(2010.0)
Land properties					(111 11100	ourrac)	
	Expected rents and						
LCVI	expenses	Income Approach	July 21, 2020	₽1,342,647	₽_	₽_	₽1,342,647
	Comparable selling	Sales Comparison	•				
URDC	price	approach	March 10, 2020	3,562,976	-	-	3,562,976
Building							
	Expected rents and						
OLI	expenses	Income approach	January 28, 2022	9,089,011	_	_	9,089,011
TD:	Expected rents and		D 1 00 0001	0.474.400			0.474.400
TPI	expenses	Income approach	December 23, 2021	3,171,102	_	_	3,171,102
LCVI	Expected rents and	Incomo approcab	July 24 2020	006 117			996,117
LCVI	expenses Expected rents and	Income approach	July 21, 2020	996,117			990,117
LTI	expenses	Income approach	February 5, 2021	2,744,874	_	_	2,744,874
LII	САРСПОСО	moonie approach	1 Sbruary 5, 2021	2,177,014			2,177,014



The appraised values of building, land and improvements were estimated using the following approach:

Income Approach - the fair value of all investment properties derived through converting anticipated future benefits into current property value.

Sales Comparison Approach - the value of the property that considers the sale of similar or substitute properties and related market data and establishes a value estimate by processes involving comparison. Listings and offerings may also be considered.

The fair value of the Construction-in-progress of the Group is equivalent to the total cost incurred to date in the development and construction of the project amounting to ₱540.87 million and ₱347.94 million as of December 31, 2022 and 2021, respectively.

#### **Revaluation Increment**

Movement of revaluation increment follows:

	2022	2021	
	(In Thousands)		
Beginning balance	₽189,779	₽196,808	
Transfer of realized valuation increment	(7,029)	(7,029)	
Balances at end of year	₽182,750	₽189,779	

Revaluation increment realized through depreciation and transferred to deficit (net of related tax) amounted to \$\mathbb{P}7.03\$ million in 2022 and 2021.

Consolidated rental revenue from investment properties amounted to ₱1,071.15 million, ₱781.56 million and ₱851.98 million in 2022, 2021, and 2020, respectively. Direct operating expenses incurred for investment properties amounted to ₱1,018.78 million, ₱881.13 million and ₱555.09 million in 2022, 2021 and 2020, respectively (see Note 23).

In 2020, the Group recognized gain on sale of investment properties amounting to ₱94.06 million.

Construction in progress pertain to two warehouses in Laguna under renovation. The construction period normally ranges from within one year to two years depending on the size of the asset.

The Group's budgeted total capital expenditures was ₱4.20 billion for projects and spent ₱3.68 billion as of December 31, 2022 for land development, building improvements, and land acquisition. This was financed through internally generated funds and advances.

The Group has no restriction on the realizability of its investment properties and no obligation to either purchase, construct or develop or for repairs, maintenance and enhancements.



# 12. Property and Equipment

The details of this account follow:

# 2022

			Machinery		Furniture,		
		Leasehold	and	Transportation	Fixtures and	Construction	
Land	Building	Improvements	Equipment	Equipment	Equipment	in Progress	Total
			(In Tho	usands)			
₽193,223	₽492,704	₽10,066	₽60,413	₽26,102	₽42,969	₽5,929	₽831,406
161,410	197,462	· <b>-</b>	668	4,182	16,643	17,384	397,749
354,633	690,166	10,066	61,081	30,284	59,612	23,313	1,229,155
_	6,999	2,418	47,172	10,886	40,472	_	107,947
-	18,334	506	6,230	4,137	1,986	_	31,193
_	25,333	2,924	53,402	15,023	42,458	_	139,140
₽354,633	₽664,833	₽7,142	₽7,679	₽15,261	₽17,154	₽23,313	₽1,090,015
	P193,223 161,410 354,633	P193,223       P492,704         161,410       197,462         354,633       690,166         -       6,999         -       18,334         -       25,333	Land         Building         Improvements           P193,223         P492,704         P10,066           161,410         197,462         —           354,633         690,166         10,066           —         6,999         2,418           —         18,334         506           —         25,333         2,924	Land         Building Improvements         Leasehold Equipment           P193,223         P492,704         P10,066         P60,413           161,410         197,462         —         668           354,633         690,166         10,066         61,081           —         6,999         2,418         47,172           —         18,334         506         6,230           —         25,333         2,924         53,402	Land         Building Building Improvements         Leasehold Equipment         and Equipment Equipment         Transportation Equipment           P193,223         P492,704         P10,066         P60,413         P26,102           161,410         197,462         -         668         4,182           354,633         690,166         10,066         61,081         30,284           -         6,999         2,418         47,172         10,886           -         18,334         506         6,230         4,137           -         25,333         2,924         53,402         15,023	Land         Building         Leasehold Improvements         and Equipment         Transportation Equipment         Fixtures and Equipment           (In Thousands)           P193,223         P492,704         P10,066         P60,413         P26,102         P42,969           161,410         197,462         -         668         4,182         16,643           354,633         690,166         10,066         61,081         30,284         59,612           -         6,999         2,418         47,172         10,886         40,472           -         18,334         506         6,230         4,137         1,986           -         25,333         2,924         53,402         15,023         42,458	Land         Building Improvements         Leasehold Improvements         and Equipment Equipment         Fixtures and Equipment Equipment         Construction in Progress           (In Thousands)           P193,223         P492,704         P10,066         P60,413         P26,102         P42,969         P5,929           161,410         197,462         —         668         4,182         16,643         17,384           354,633         690,166         10,066         61,081         30,284         59,612         23,313           -         6,999         2,418         47,172         10,886         40,472         —           -         18,334         506         6,230         4,137         1,986         —           -         25,333         2,924         53,402         15,023         42,458         —

# 2021

			Leasehold	Machinery and	Transportation	Furniture, Fixtures and	Construction	
	Land	Building	Improvements	Equipment	Equipment	Equipment	in Progress	Total
Cost		<u> </u>	•	(In Thou			<u> </u>	
At beginning of year	₽_	₽-	₽2,732	<b>₽</b> 55,625	<sup>^</sup> ₽10,968	₽41,868	<mark>₽</mark> -	₽111,193
Additions	4,226	11,305	7,334	4,750	15,134	1,195	5,929	49,873
Additions through business								
combination (Note 14)	188,997	481,399	_	-	_	-	_	670,396
Disposals	_	_	_	_	_	(56)	_	(56)
Reclassifications	_	_	_	38	_	(38)	_	-
At end of year	193,223	492,704	10,066	60,413	26,102	42,969	5,929	831,406
Accumulated Depreciation and Amortization								
At beginning of year	_	_	1,941	33,642	9,262	39,170	_	84,015
Depreciation and amortization								
(Notes 21 and 23)		6,999	477	13,227	1,624	1,661	_	23,988
Disposals	_	_	_	_	_	(56)	_	(56)
Reclassifications	_	_	_	303	_	(303)	_	_
At end of year	_	6,999	2,418	47,172	10,886	40,472	_	107,947
Net Book Values	₽193,223	₽485,705	₽7,648	₽13,241	₽15,216	₽2,497	<mark>₽</mark> 5,929	₽723,459



#### 13. Other Noncurrent Assets

This account consists of:

	2022	2021		
	(In Thousands)			
Deferred input VAT	₽99,584	₽387,606		
Refundable deposits	72,283	13,310		
Advances to suppliers and contractors	_	50,000		
Others	1,715	827		
	₽173,582	₽451,743		

Deferred input VAT arises from the purchase of capital goods by the Group for amortization for a period of 5 years.

Refundable deposits pertain to deposits made to utility companies, other suppliers and various miscellaneous deposits.

Advances to contractors and suppliers pertain to advance payment to service contractors for various renovation and rehabilitation services of the Group's buildings.

Others include software costs with depreciation expense recognized amounting to ₱0.05 million, ₱0.45 million and ₱0.99 million for the years 2022, 2021 and 2020, respectively (see Note 21).

# 14. Business Combinations / Acquisition of Group of Assets

Acquisition of Cold Storage Facilities

On April 8, 2021, in a Deed of Absolute Sale, the Group purchased a land with an area of 11,800 square meters located in the City of Biñan, Laguna, for a consideration amounting to ₱118.94 million, inclusive of VAT.

On the same day, in a Deed of Absolute Sale, the Group also purchased a building with an area of 7,868.02 square meters located in the City of Biñan, Laguna, for a consideration amounting to \$\mathbb{P}289.86\$ million, inclusive of VAT. The Group partially paid 82.75% of the purchase price and the remaining \$\mathbb{P}50.00\$ million was settled on January 15, 2022.

The Group assumed ownership of the following assets (in thousands):

Cost of acquisition	₽365,000
Land	106,200
Building and improvements	₽258,800
Assets	

On December 13, 2021, in a Deed of Absolute Sale, the Group purchased a land and building with an existing equipment with an area of 7,527 and 6,628 square meters, respectively located in the City of Biñan, Laguna, for a consideration amounting to ₱378.12 million, VAT Inclusive.



Of the total consideration of ₱378.12 million, only ₱22.66 million was paid on December 13, 2021, and the remaining ₱355.46 million will be paid based on the following terms:

Date	Payment
6/13/2022	₽30,000,000
12/13/2022	65,092,871
12/13/2023	65,092,871
12/13/2024	65,092,871
12/13/2025	65,092,871
12/13/2026	65,092,871

These outstanding balances are included as part of "Accounts payable and Accrued Expenses" (see Note 15) and "Nontrade payable - noncurrent".

The Group assumed ownership of the following assets (in thousands):

# **Assets** Building and improvements

₽254,811 82,797

 Land
 82,797

 Cost of acquisition
 P337,608

# Acquisition of Dry Warehouse Facilities

On February 4, 2022, in a Deed of Absolute Sale, the Group purchased a land from Aibis Land Management Inc. with an area of 96,980 square meters located in the City of Sto. Tomas, Province of Batangas, for a consideration amounting to ₱658.57 million, VAT Inclusive.

On the same day, in a Deed of Absolute Sale, the Company also purchased a building from Shen Long Property Management Inc. with an area of 69,435 square meters located in the City of Sto. Tomas, Province of Batangas, for a consideration amounting to P578.66 million, inclusive of VAT.

Of the total consideration of ₱1,237.23 million, only ₱113.96 million was paid on February 4, 2022, and the remaining ₱1,123.27 million will be paid on the following terms:

Date	Payment
02/04/2022	113,955,405
02/04/2023	245,602,591
02/04/2024	219,417,991
02/04/2025	219,417,991
02/04/2026	219,417,991
02/04/2027	219,417,992

#### 15. Accounts Payable and Accrued Expenses

The details of this account follow:

	2022	2021
	(In Thousa	nds)
Accrued expenses		
Commissions	₽61,731	₽72,206
Rent (Note 29)	7,336	9,016
Contracted services	6,168	8,847
Professional and management fees	1,061	40,039
Light and water	714	89,492



	2022	2021
	(In Thousa	nds)
Repairs and maintenance	₽485	₽3,893
Others	3,073	5,313
	80,568	228,806
Nontrade payables (Notes 11 and 14)	841,378	333,219
Trade payables	935,311	786,164
Provisions (Note 30)	35,057	29,057
Retention payables (Note 14)	28,585	30,000
Dividend payable	1,720	1,720
Others	7,572	2,204
	₽1,930,191	₽1,411,170

Nontrade payables includes current portion of installment payable amounting to ₱352.51 and ₱65.10 million in 2022 and 2021, respectively. It also includes taxes and other payables normally settled within one (1) year.

Movements in the unamortized discount of the Group's long-term nontrade payable follows:

	2022	2021
	(In Thousan	ds)
Balance at beginning of year	₽31,654	₽-
Additions during the year	105,493	32,212
Accretion for the year (Note 24)	(41,514)	(558)
Balance at end of year	₽95,633	₽31,654

Retention payable pertain to retentions from the contractors' progress billings which will be released after the expiration of the project's warranty period. The retention serves as security from the contractor should there be defects in the project.

The terms and conditions of the above payables are as follows:

- Trade payables are noninterest-bearing and are normally settled on thirty (30) days' term.
- Accrued payables are noninterest-bearing and are normally settled on sixty (60) days' term or due and demandable.
- All other payables are noninterest-bearing and have an average term of one (1) year.

Dividend payable pertains to the unpaid portion of dividend declared attributable to the non-controlling interest of Laguna Technopark, Inc.

Other payables include claims payables pertaining to the estimated ultimate cost of incurred but not settled claims as at the reporting period.

# 16. Long-term Debt

#### Parent Company

In 2021, the Parent Company availed loan from a local bank amounting to ₱1,290.00 with a term of 10 years and interest rate of 3.27% per annum subject to repricing per annum. The loans were used for working capital requirements. Transaction cost related to the loan amounted to ₱9.67 million.

#### Laguna Technopark, Inc. (LTI)

In 2021, LTI availed loan from a local bank amounting ₱690.00 million with a term of 10 years and interest rate of 3.27% per annum subject to repricing per annum. The loans were used for working capital requirements. Transaction cost related to the loan amounted to ₱5.18 million.



# Ecozone Power Management Inc, Inc. (EPMI)

On September 27, 2022, EPMI availed loan from a local bank amounting ₱373.00 million with a term of 10 years and interest rate of 3.28% per annum subject to repricing per annum. Transaction cost related to the loan amounted to ₱2.80 million. Additional loan was availed in November 2022 amounting to ₱127.00 million with a term of 10 years and interest rate of 4.70% per annum subject to repricing per annum. Transaction cost related to the loan amounted to ₱0.95 million. The proceeds from the loans were used for working capital requirements.

The rollforward analysis of discount follows (in thousands):

	2022	2021
Balance at beginning of year	₽14,703	₽-
Additions	3,750	14,850
Discount amortization (Note 24)	(1,613)	(147)
Balance at end of year	₽16,840	₽14,703

Interest expense amounted to ₱66.32 million and ₱6.21 million for 2022 and 2021, respectively (see Note 24).

These loans require that the Group to comply with certain covenants including, among others, a bank debt to tangible net worth ratio of 3 is to 1 based on the latest audited financial statements of the Parent Company, LTI and EPMI. As of December 31, 2022, this ratio was complied with by the entities.

# 17. Rental and Other Deposits

The details of this account follow:

	December 31, 2022		December 31, 2021			
	Due within	Beyond		Due within	Beyond	
	One Year	One Year	Total	One Year	One Year	Total
		(In Thousands)				
Security deposits	₽376,986	₽149,320	₽526,306	₽239,149	₽231,511	₽470,660
Rental deposits	69,616	144,262	213,878	68,724	111,351	180,075
Construction bond	18,588	4,760	23,348	39,394	4,158	43,552
Customer deposits	9,381	_	9,381	9,427	-	9,427
Other deposits	9,190	_	9,190	13,349	4,887	18,236
	₽483,761	₽298,342	₽782,103	₽370,043	₽351,907	₽721,950

Tenants are required to post security deposits, which shall be refunded, without interest, within sixty (60) days after the expiration of the lease period, deducting the amount of damages to the leased premises, if any. Interest expense from accretion of security deposits amounted to ₱0.35 million, nil and nil for the years in 2022, 2021 and 2020, respectively.

Security deposits also include deposits that may be refunded or applied to any outstanding account of the customers at the end of the retail electricity supply term. The duration of these deposits ranges from three to six months.

Rental deposits are equivalent to tenant's three month's current rent and shall be increased annually or as is when the rental rate increases. These are paid upon signing of the contract of lease or possession of leased premises, whichever comes first and can be applied as payment for rent due for the last three months of the lease.

Construction bond is tenants' payments as security for repairs or any damaged caused to the Group's property arising out of or in connection to any loss, damage, or destruction to the leased premises as a result of the renovation or construction. The construction bond shall be equivalent to tenant's one month's minimum rent and can be applied as payment for outstanding accounts provided that they are in compliance with the construction guidelines and requirements imposed by the Group.



Customer deposits pertain to reservation deposits of the tenants which will form part of the payment of rent upon commencement of lease.

# 18. Equity

The details of the common shares of the Parent Company follows:

# <u>2022</u>

	Number of	
	Shares	Amount
Authorized, ₱1 par value	7,500,000,000	P7,500,000,000
Issued	6,158,660,192	P6,158,660,192
Subscribed	142,931,795	142,931,795
Less subscription receivables		99,815,504
Issued and outstanding		<b>P</b> 6,201,776,483

# 2021

	Number of Shares	Amount
Authorized, ₱1 par value	7,500,000,000	₽7,500,000,000
Issued	6,158,660,192	₽6,158,660,192
Subscribed	142,931,795	142,931,795
Less subscription receivables		106,274,191
Issued and outstanding	·	₽6,195,317,796

In 2022, the issued capital and additional paid-in capital increased by ₱6.46 million and ₱4.39 million, respectively, arising from the collection of subscription receivables.

In 2021, the issued and subscribed capital and additional paid-in capital increased by ₱10.48 million and ₱5.14 million, respectively, arising from the collection of subscription receivables and ESOWN subscription.

The Parent Company's track record of capital stock follows:

	Number of shares	Issue/offer		Number of holders as of
	registered	price	Date of approval	year end
January 1, 2020	6,148,081,534			785
Add:				
Additional issuance	3,072,000	₽1.00/share	November 10, 2015	
Additional issuance	29,038	₽1.68/share	November 10, 2015	
Additional issuance	2,270,200	₽1.00/share	May 19,1989	
December 31, 2020	6,153,452,772			784
Add:				
Additional issuance	3,584,000	₽1.00/share	November 10, 2015	
Additional issuance	1,277,400	₽1.68/share	November 10, 2015	
Additional issuance	346,000	₽1.00/share	May 19,1989	
December 31, 2021	6,158,660,172		-	740
December 31, 2022	6,158,660,172			727

## **Retained Earnings**

Retained earnings also include undistributed net earnings amounting to \$\mathbb{P}\$5,321.00 million and \$\mathbb{P}\$4,371.00 million as of December 31, 2022 and 2021, respectively, representing accumulated equity in the net earnings of subsidiaries. These are not available for dividend distribution unless declared by the subsidiaries.



In 2020, Laguna Technopark, Inc., the Parent Company's subsidiary, declared cash dividends for a total amount of ₱350.00 million of which ₱17.50 million is attributable to non-controlling interest.

In 2021, URDC declared cash dividends amounting to ₱200.00 million and appropriated ₱720.00 million retained earnings for future expansion.

In 2021, OLI declared cash dividends for a total amount of ₱460.00 million.

#### Shares held by a subsidiary

On September 5, 2019, OLI subscribed to 49,444,216 shares of the Parent Company in cash amounting to ₱144.38 million. As of December 31, 2022, the listing of these shares are still pending with the Philippine Stock Exchange.

# Capital Management

The primary objective of the Group's capital management is to optimize the use and earnings potential of the Group's resources and considering changes in economic conditions and the risk characteristics of the Group's activities.

The Group manages its capital structure and makes adjustments to it in light of changes in economic conditions. To maintain or adjust the capital structure, the Group may adjust the dividend payment to shareholders, return capital to shareholders or issue new shares. No changes were made in the objectives, policies or processes as at December 31, 2022 and 2021.

As at December 31, 2022 and 2021, the Group considers the following accounts as capital:

	2022	2021
	(In Thous	ands)
Capital stock	₽6,201,777	₽6,195,318
Additional paid-in capital	6,020,123	6,015,733
	₽12,221,900	₽12,211,051

The Group is not subject to externally imposed capital requirements.

# 19. Related Party Transactions

Related party relationship exists when one party has the ability to control, directly or indirectly through one or more intermediaries, the other party or exercise significant influence over the other party in making financial and operating decisions. Such relationship also exists between and/or among entities, which are under common control with the reporting enterprises and its key management personnel, directors or its stockholders. In considering each related party relationship, attention is directed to the substance of the relationship, and not merely the legal form. The Group has an approval requirement and limits on the amount and extent on any related party transactions.

The Parent Company and its subsidiaries, in their normal course of business, have entered into transactions with related parties principally consisting of interest and noninterest-bearing advances with no fixed repayment terms and are due and demandable. These transactions are normally settled in cash.

The assessment of impairment is undertaken at each financial year-end by examining the financial position of the related parties and the market in which the related parties operate. As of December 31, 2022 and 2021, the Group has not recognized any impairment on its amounts owed by related parties.



Account balances with related parties, other than intra-group balances which were eliminated in consolidation, follows:

# As at and for the year ended December 31, 2022

# Amounts owed by related parties

Category	Amount of transactions (In Thousands)	Outstanding Balance (In Thousands)	Terms	Conditions
Parent	,	,		
ALI (a)	₽9,765	₽50,599	To be settled in cash and collectible on demand	Unsecured, noninterest- bearing, not impaired, and unguaranteed
ALI (b)	(289,661)	8,192	To be settled in cash and collectible on demand	Unsecured, not impaired, and unguaranteed
Entities under common control Airswift Transport, Inc. (b)				
Principal Interest North Triangle Hote Ventures, Inc. (b)	(13,380) 1,653	32,620 5,075	To be settled in cash, 628-days; 5.5% to 5.68%	Unsecured, not impaired, and unguaranteed
Interest	-	87	To be settled in cash and collectible on demand	Unsecured, not impaired, and unguaranteed
Central Block Development, Inc. (b)				
· /			To be settled in cash and	
Interest HLC Development Corp. (b)	-	323	collectible on demand	Unsecured, not impaired, and unguaranteed
Interest	-	84	To be settled in cash and collectible on demand	Unsecured, not impaired, and unguaranteed
Amaia Land Corporation (b)				
Principal Interest	23,200 3,274	50,000 3,454	To be settled in cash, 28- days; 5.68%-5.68%	Unsecured, not impaired, and unguaranteed
Ayala Land Metro North, Inc. (d) ESTA Galleria, Inc. (b)	(10,779)	3,408	in cash and collectible on demand	Unsecured, noninterest- bearing, not impaired, and unguaranteed
(5)			To be settled	
Interest	-	366	in cash and collectible on demand To be settled	Unsecured, noninterest- bearing, not impaired, and unguaranteed
ESTA Galleria, Inc. (d)	51	132	in cash and collectible on demand To be settled	Unsecured, noninterest- bearing, not impaired, and unguaranteed
Nuevo Centro, Inc. (d)	2,511	4,139	in cash and collectible on demand To be settled	Unsecured, noninterest- bearing, not impaired, and unguaranteed
Ecosouth Hotel Ventures, Inc. (d)	(3)	_	in cash and collectible on demand	Unsecured, noninterest- bearing, not impaired, and unguaranteed
Crans Montana Property Holdings Corp. (b)				
Interest	-	5	To be settled in cash and collectible on demand	Unsecured, not impaired, and unguaranteed
(Forward)				



		Outstanding		
Category	Amount of transactions (In Thousands)	Balance (In Thousands)	Terms	Conditions
Bay City Commercial Corp. (b)	(iii iiiododiido)	(III TITOGOGITAG)		33700000
Principal Interest Sicogon Island Tourism Estate Corp. (b)	( <b>P</b> 518,625) 10,163	₱93,375 18,341	To be settled in cash, 522-days; 5.5%-5.91%	Unsecured, not impaired, and unguaranteed
Principal	(9,700)	8,500	To be settled in cash, 968-days; 5.68%-5.84% To be settled in cash	Unsecured, not impaired, and unguaranteed
latana at	70	202	and collectible on	Unsecured, not impaired, and
Interest Circuit Makati Hotel Ventures, Inc. (b)	73	223	demand  To be settled in cash and	unguaranteed
Interest	-	49	collectible on demand	Unsecured, not impaired, and unguaranteed
Amicassa Process Solutions, Inc. (c) Cagayan de Oro Gateway Corp. (b)	201	571	To be settled in cash and collectible on demand	Unsecured, not impaired, and unguaranteed
Interest Avida Land	(404)	135	To be pettled in each and	
Corporation (d) Avida Land Corporation (b)	771	771	To be settled in cash and collectible on demand	Unsecured, not impaired, and unguaranteed
Interest Arvo Commercial Corporation (b)	(2,640)	1,889	To be settled in cash and collectible on demand	Unsecured, not impaired, and unguaranteed
Principal Interest	7,000 511	23,000 5,266	To be settled in cash, 161-days; 5.5%-5.84%	Unsecured, not impaired, and unguaranteed
Ten Knots Development Corporation (b) Principal Interest	- 71	8,000 93	To be settled in cash, 42-days; 5.5%	Unsecured, not impaired, and unguaranteed
Ten Knots Philippines, Inc. (b) Principal Interest Soltea Commercial	(4,000) (305)	_ (220)	To be settled in cash and collectible on demand	Unsecured, not impaired, and unguaranteed
Corp (b)  Principal Interest	(17,400) (33)	3,000 799	To be settled in cash, 618-days; 5.84%	Unsecured, not impaired, and unguaranteed
Summerhill Commercial (b) Interest Ayala Group	(61)	52	To be settled in cash and collectible on demand	Unsecured, not impaired, and unguaranteed
Counselors Corp. (e) Leisure and Allied	-	241	To be settled in cash and collectible on demand	Unsecured, not impaired, and unguaranteed
Industries Phils., Inc (d)	_	(51)		
Makati Developmen Corp. (d)	t <b>6,273</b>	6,335	To be settled in cash and collectible on demand	Unsecured, not impaired, and unguaranteed
AMSI, Inc. (d)	_	270	To be settled in cash and collectible on demand	Unsecured, not impaired, and unguaranteed
Econorth Resort Ventures, Inc. (d)	_	38	To be settled in cash and collectible on demand	Unsecured, not impaired, and unguaranteed
North Triangle Depot Commercial Corp. (d)	600	601	To be settled in cash and collectible on demand	Unsecured, not impaired, and unguaranteed
North Eastern Commercial (d)	-	91	To be settled in cash and collectible on demand	Unsecured, noninterest- bearing, not impaired, and unguaranteed



Category	Amount of transactions (In Thousands)	Outstanding Balance (In Thousands)	Terms	Conditions
outcyony	(iii i iiousuiius)	(III THOUSUNUS)	To be settled	Conditions
North Ventures Commercial (d) PCM Formosa	₽_	₽274	in cash and collectible on demand To be settled	Unsecured, noninterest- bearing, not impaired, and unguaranteed
Company Limited (d)	-	606	in cash and collectible on demand To be settled	Unsecured, noninterest- bearing, not impaired, and unguaranteed
Horizon Wealth Holdings, Inc. (d)	-	1	in cash and collectible on demand To be settled	Unsecured, noninterest- bearing, not impaired, and unguaranteed
ALI Commercial Center (c) ALI Commercial Center (b)	269	943	in cash and collectible on demand	Unsecured, noninterest- bearing, not impaired, and unguaranteed
Principal	73,100	81,100	To be settled in cash, 225-days; 5.68%-5.84% To be settled in cash and	Unsecured, not impaired, and unguaranteed
Interest BellaVita Land Corp (b)	5,532	5,593	collectible on demand	Unsecured, not impaired, and unguaranteed
Interest Accendo Commercial Corp (b)	(133)	-	To be settled in cash and collectible on demand	Unsecured, not impaired, and unguaranteed
Principal	(2,000)	16,000	To be settled in cash, 39- days; 5.68% To be settled in cash and	Unsecured, not impaired, and unguaranteed
Interest Capitol Central Commercial Ventures Corp (b)	(8)	48	collectible on demand	Unsecured, not impaired, and unguaranteed
Principal	(73,000)	3,000	To be settled in cash, 631-days; 5.84% To be settled in cash and	Unsecured, not impaired, and unguaranteed
Interest Primavera Towncentre, Inc. (b)	232	754	collectible on demand	Unsecured, not impaired, and unguaranteed
Principal	49,005	49,005	To be settled in cash, 357-days; 5.84%-5.84% To be settled in cash and	Unsecured, not impaired, and unguaranteed
Interest	1,498	1,498	collectible on demand	Unsecured, not impaired, and unguaranteed
Cavite Commercial Town Center, Inc. (b)			To be settled in cash.	
Principal	6,500	16,500	160-days; 5.5%-5.68% To be settled in cash and	Unsecured, not impaired, and unguaranteed
Interest South Innovative Theater Management Inc. (b	<b>373</b> )	641	collectible on demand	Unsecured, not impaired, and unguaranteed
Interest Ayala Triangle Hote Ventures, Inc. (b)	-	35	To be settled in cash and collectible on demand	Unsecured, not impaired, and unguaranteed
Interest Station Square East Commercial Corp (b)	-	185	To be settled in cash and collectible on demand	Unsecured, not impaired, and unguaranteed
Interest Alveo Land	1,687	1,687	To be settled in cash and collectible on demand To be settled in cash and	Unsecured, not impaired, and unguaranteed
Corporation (d) Cebu District	14	14	collectible on demand	Unsecured, not impaired, and unguaranteed
Property Enterprise, Inc. (d) Ayala Property	83	83	To be settled in cash and collectible on demand  To be settled	Unsecured, not impaired, and unguaranteed
Management Corp. (d)	-	1	in cash and collectible on demand	Unsecured, noninterest- bearing, not impaired, and unguaranteed



	Amount of transactions	Outstanding Balance	_	
Category	(In Thousands)	(In Thousands)	Terms	Conditions
Other related parties	}			
Innove				
Communications,			To be settled in cash and	
Inc. (d)	₽ 73	₽196	collectible on demand	Unsecured, not impaired, and unquaranteed
Integrated				, , , ,
Microelectronics			To be settled in cash and	
Inc.(d)	494	494	collectible on demand	Unsecured, not impaired, and unquaranteed
Bank of the			To be settled in cash and	, , , ,
Philippine Islands (c	) 38	35	collectible on demand	Unsecured, not impaired, and unquaranteed
Globe Telecom Inc.	,		To be settled in cash and	- , , , , ,
(c)	1,686	1,231	collectible on demand	Unsecured, not impaired, and unquaranteed
Total	•	₽509 777		, <b>, , , , , , , , , , , , , , , , , , </b>

# Amounts owed to related parties

Category	Amount of transactions (In Thousands)	Outstanding Balance	Terms	Conditions
Parent				
			To be settled in cash and	Unsecured, not impaired, and
ALI (h)	₽812,658	₽1,513,250	collectible on demand	unguaranteed
Ayala Corporation	1		To be settled in cash and	Unsecured, not impaired, and
(g)	-	149,539	collectible on demand	unguaranteed
Entities under				
common control				
Ayalaland Malls,			To be settled in cash and	Unsecured, not impaired, and
Inc. (d)	571	765	collectible on demand	unguaranteed
Ayala Property				
Management				
Corp. (b)				
Principal			To be settled in cash,	Unsecured, not impaired, and
Timolpai	97,000	97,000	216-days; 5.5%-5.68%	unguaranteed
Interest			To be settled in cash and	Unsecured, not impaired, and
	1,584	1,673	collectible on demand	unguaranteed
Ayala Property			<del>-</del> 1	
Management			To be settled in cash and	Unsecured, not impaired, and
Corp. (d)	53	1,746	collectible on demand	unguaranteed
Makati				
Development				
Corp. (b)			T-	Unaccount and invadend and
Principal	44 000	44 000	To be settled in cash, 29-	Unsecured, not impaired, and
·	41,832	41,832	days; 5.81% To be settled in cash and	unguaranteed
Interest	2.040	2 0 4 0	collectible on demand	Unsecured, not impaired, and
Makati	3,848	3,848	collectible on demand	unguaranteed
Development			To be settled in cash and	Unsecured, not impaired, and
Corp. (e)	(27,452)	373,513	collectible on demand	unquaranteed
Nuevocentro, Inc		373,313	To be settled in cash and	Unsecured, not impaired, and
(d)	(2,578)	356	collectible on demand	unguaranteed
(u)	(2,010)	000	Due and demandable	Unsecured, not impaired, and
AMSI, Inc. (d)	(52)	3,579	noninterest bearing	unguaranteed
APRISA	(02)	0,010	normitoreet bearing	anguarantood
Business			Due and demandable	Unsecured, not impaired, and
Solutions (d)	(1,206)	418	noninterest bearing	unguaranteed
Amicassa	(1,=00)		g	angaaramosa
Process			Due and demandable	Unsecured, not impaired, and
Solutions, Inc. (d)	) 1	469	noninterest bearing	unquaranteed
Philippine			<u> </u>	<u>u</u>
Integrated Energy	/		Due and demandable	Unsecured, not impaired, and
Solutions, Inc. (d)	(17)	_	noninterest bearing	unguaranteed
Avencosouth				Unsecured, not impaired, and
Corp. (d)	(33)	_	Due and demandable	unguaranteed
Ayala Group			Due and demandable	Unsecured, not impaired, and
Counselors Corp.	. (1,083)	931	noninterest bearing	unguaranteed
Ayalaland Metro				
North, Inc. (b)				
			To be settled in cash,	Unsecured, not impaired, and
Principal	15,000	15,000	104-days; 5.5%	unguaranteed
			To be settled in cash and	Unsecured, not impaired, and
Interest	176	226	collectible on demand	unguaranteed
Station Square				
East Commoraid				
East Commercial Corp. (b)				



Category	Amount of transactions (In Thousands)	Outstanding Balance	Terms	Conditions
			To be settled in cash, 31-	Unsecured, not impaired, and
Principal	₽11,000	₽21,000	days; 5.81%-5.91%	unguaranteed
Interest	67	307	To be settled in cash and collectible on demand	Unsecured, not impaired, and
Avida Land Corp.		307	To be settled in cash and	unguaranteed Unsecured, not impaired, and
(d)	· _	320	collectible on demand	unguaranteed
Alveo Land Corp.			To be settled in cash and	Unsecured, not impaired, and
(d)	62,948	62,948	collectible on demand	unguaranteed
Alveo Land Corp.				
(b)				
Dringing	8 400	8,400	To be settled in cash, 17-	Unsecured, not impaired, and
Principal	8,400	0,400	days; 5.81% To be settled in cash and	unguaranteed Unsecured, not impaired, and
Interest	(4,633)	388	collectible on demand	unguaranteed
Solinea, Inc. (b)	(4,000)	000	concouble on domain	angaarantood
, , , ,			Due and demandable	
Interest	_	298	noninterest bearing	Unsecured and unguaranteed
Summerhill				
Commercial				
Ventures (b)			To be settled in cash, 72-	Unsecured, not impaired, and
Principal	(3,655)	3,590	davs: 5.68%-5.68%	unguaranteed
Tillopai	(0,000)	0,000	To be settled in cash and	Unsecured, not impaired, and
Interest	344	1,034	collectible on demand	unguaranteed
Taft Punta		,		<u>u</u>
Engano Property	,			
Inc. (b)				
1-44	505	4 004	To be settled in cash and	Unsecured, not impaired, and
Interest Ayala Hotels, Inc	535	1,231	collectible on demand	unguaranteed
(b)				
(5)			To be settled in cash, 41-	Unsecured, not impaired, and
Principal	48,880	51,880	days; 5.5%-5.68%	unguaranteed
·			To be settled in cash and	Unsecured, not impaired, and
Interest	658	5,926	collectible on demand	unguaranteed
Southportal				
Properties, Inc.				
(b)			To be settled in cash,	Unsecured, not impaired, and
Principal	11,800	20,800	377-days; 5.68%-5.68%	unguaranteed
pa.	11,000	_0,000	To be settled in cash and	Unsecured, not impaired, and
Interest	725	1,220	collectible on demand	unguaranteed
AREIT Fund				
Manager, Inc. (b)	)			
Dringing	(9.000)		To be settled in cash and collectible on demand	Unsecured, not impaired, and
Principal	(8,000)	-	To be settled in cash and	unguaranteed Unsecured, not impaired, and
Interest	(9)	7	collectible on demand	unguaranteed
Accendo	(5)	·		anguaramoou
Commercial				
Corp. (b)				
			To be settled in cash and	Unsecured, not impaired, and
Interest	(27)	-	collectible on demand	unguaranteed
ALI Commercial Center (b)			To be settled in cash and collectible on demand	Unsecured, not impaired, and
Center (b)			To be settled in cash and	unguaranteed Unsecured, not impaired, and
Interest	328	580	collectible on demand	unguaranteed
North Beacon				
Commercial				
Corp. (b)				
Dain sin si	2 222	40.000	To be settled in cash,	Unsecured, not impaired, and
Principal	6,000	12,000	371-days; 5.68% To be settled in cash and	unguaranteed Unsecured, not impaired, and
Interest	429	4,453	collectible on demand	unguaranteed
AREIT, Inc. (b)		4,400	concouble on domain	angaarantood
			To be settled in cash,	Unsecured, not impaired, and
Principal	85,000	85,000	205-days; 5.5%-5.91%	unguaranteed
			To be settled in cash and	Unsecured, not impaired, and
Interest	2,096	7,793	collectible on demand	unguaranteed
ALI-CII				
Development Corp. (b)				
Corp. (b)			To be settled in cash,	Unsecured, not impaired, and
Principal	9,680	15,680	818-days; 5.5%-5.84%	unguaranteed
•	•	·	To be settled in cash and	Unsecured, not impaired, and
Interest	294	362	collectible on demand	unguaranteed
(Forward)				
r=orward)				



Category	Amount of transactions (In Thousands)	Outstanding Balance	Terms	Conditions
MDBI Construction				
Corp. (b)				
Principal	₽51,000	₽86,000	To be settled in cash, 195-days; 5.49%-5.91%	Unsecured, not impaired, and unguaranteed
·	•	,	To be settled in cash and	Unsecured, not impaired, and
Interest North Triangle Depot Commercial Corp. (b)	559	631	collectible on demand	unguaranteed
Corp. (b)			Due and demandable	
Interest ALI Capital Corp. (b)	-	123	noninterest bearing  Due and demandable	Unsecured and unguaranteed
Interest UP North Property Holdings, Inc. (b)	(11)	-	noninterest bearing	Unsecured and unguaranteed
Principal	12,220	81,220	To be settled in cash, 407-days; 5.5%-5.84%	Unsecured, not impaired, and unguaranteed
·	•	•	To be settled in cash and collectible on demand	Unsecured, not impaired, and
Interest Glensworth Development, Inc. (b)	2,247	7,498		unguaranteed
Interest North Eastern Commercial Corp. (b)	-	1,246	Due and demandable noninterest bearing	Unsecured and unguaranteed
Interest Ayala Land Offices, Inc. (b)	2	9,997	Due and demandable noninterest bearing	Unsecured and unguaranteed
	275,718	303,518	To be settled in cash,	Unsecured, not impaired, and unguaranteed
Principal	·	•	398-days; 5.5%-5.68% To be settled in cash and	Unsecured, not impaired, and
Interest North Ventures Commercial Corp. (b)	4,982	12,141	collectible on demand	unguaranteed
Interest Asian I-Office Properties, Inc. (b)	-	285	To be settled in cash and collectible on demand	Unsecured and unguaranteed
Interest Direct Power Services, Inc. (b)	(2,281)	-	To be settled in cash and collectible on demand	Unsecured, not impaired, and unguaranteed
, , ,	0.070	0.070	To be settled in cash, 82-	Unsecured, not impaired, and
Principal	9,670	9,670	days; 5.5%-5.5% To be settled in cash and	unguaranteed Unsecured, not impaired, and
Interest Subic Bay Town Center, Inc. (b)	359	370	collectible on demand	unguaranteed
Principal	(10,000)	-	To be settled in cash and	Unsecured, not impaired, and
Interest Vesta Property Holdings, Inc. (b)	775	869	collectible on demand	unguaranteed
Principal	(11,000)	-	To be settled in cash and	Unsecured, not impaired, and
Interest CECI Realty Corp. (b)	674	13,592	collectible on demand	unguaranteed
Principal	5,000	10,000	To be settled in cash, 30- days; 5.91%-5.91%	Unsecured, not impaired, and unguaranteed
Interest Makati	220	808	To be settled in cash and collectible on demand	Unsecured, not impaired, and unguaranteed
Cornerstone Leasing (b)				



Category	Amount of transactions (In Thousands)	Outstanding Balance	Terms	Conditions	
Principal	(P10,000)	P-	ionna	Conditions	
Interest First Gateway	(57)	277	To be settled in cash and collectible on demand	Unsecured, not impaired, and unguaranteed	
Real Estate Corp. (b)					
Principal	2,500	2,500	To be settled in cash, 104-days; 5.5%-5.5% To be settled in cash and	Unsecured, not impaired, and unguaranteed Unsecured, not impaired, and	
Interest Soltea	(4)	59	collectible on demand	unguaranteed	
Commercial Corp. (b)					
Interest Alabang Commercial	-	32	Due and demandable noninterest bearing	Unsecured and unguaranteed	
Corp. (b)	4.445	02.000	To be settled in cash, 42-	Unsecured, not impaired, and	
Principal Interest	4,145 698	23,000 830	days; 5.49%-5.91% To be settled in cash and collectible on demand	unguaranteed Unsecured, not impaired, and unguaranteed	
Ayala Land Sales, Inc. (b)	090	630	To be settled in cash,	Unsecured, not impaired, and	
Principal Interest	(5,000) 970	5,000 1,013	30-days; 2.00%	unguaranteed	
Adauge Commercial Corp. (b)					
Principal	30,820	30,820	To be settled in cash, 116-days; 5.5%-5.5% To be settled in cash and	Unsecured, not impaired, and unguaranteed	
Interest ALO Prime Realty Corporation (b)	407	407	collectible on demand	Unsecured, not impaired, and unguaranteed	
Principal	464,200	464,200	To be settled in cash, 134-days; 5.5%-5.5%	Unsecured, not impaired, and unguaranteed	
Interest	7,348	7,348	To be settled in cash and collectible on demand	Unsecured, not impaired, and unguaranteed	
ESTA Galleria, Inc. (d) Ayalaland	-	2,450	Due and demandable noninterest bearing To be settled in cash and	Unsecured and unguaranteed Unsecured, not impaired, and	
Estates, Inc. (d) Makati North	17	17	collectible on demand  Due and demandable	unguaranteed	
Hotel Ventures (d) Ayalaland Malls	1	15	noninterest bearing To be settled in cash and	Unsecured and unguaranteed Unsecured, not impaired, and	
Northeast, Inc. (d) Philippine Integrated Energy Solutions, Inc. (b)	571	571	collectible on demand	unguaranteed	
Principal	5,620	5,620	To be settled in cash, 82- days; 5.5%-5.5%	Unsecured, not impaired, and unguaranteed	
Interest Lagoon	153	153	To be settled in cash and collectible on demand	Unsecured, not impaired, and unguaranteed	
Development Corp.(b)					
Principal	3,000	3,000	To be settled in cash, 42- days; 5.49%-5.49%	Unsecured, not impaired, and unguaranteed	
Interest Greenhaven	15	15	To be settled in cash and collectible on demand	Unsecured, not impaired, and unguaranteed	
Property Venture, Inc. (d)	217	217	To be settled in cash and collectible on demand	Unsecured, not impaired, and unguaranteed	
Flow Luna I Property Pte. Ltd (d)	, 55,549	55,549	To be settled in cash and collectible on demand	Unsecured, not impaired, and unguaranteed	
Other related parties Laguna AAA Waterworks Corp (d)	A.	413	To be settled in cash and collectible on demand	Unsecured, not impaired, and unguaranteed	
Innove Communications,	_	413	Due and demandable	Unsecured, not impaired, and	
Inc. (d) Globe Telecom, Inc	(12)	24	noninterest bearing To be settled in cash and	unguaranteed Unsecured, not impaired, and	
(d) Total	6,289	6,307 ₱3,675,169	collectible on demand	unguaranteed	



# As at and for the year ended December 31, 2021

# Amounts owed by related parties

Category	Amount of transactions (In Thousands)	Outstanding Balance	Terms	Conditions
Parent			To be settled	Unsecured, noninterest-
ALI (a)	₽10,865	₽40,833	in cash and collectible on demand	bearing, not impaired, and unguaranteed
ALI (b)	(228,112)	297,853	To be settled in cash, 30-days; 1.96%-2.00%	Unsecured, not impaired, and unguaranteed
Entities under common control				
Airswift Transport, Inc. (b)				
Principal Interest	14,000 835	46,000 3,137	To be settled in cash, 30-days; 2.00%	Unsecured, not impaired, and unguaranteed
North Triangle Hotel Ventures, Inc. (b) Principal	_	-	To be settled in cash	Unsecured, not impaired,
Interest	-	87	and collectible on demand	and unguaranteed
Central Block Development, Inc. (b)				
Principal	(14,300)	_		
•	, , , , , , ,		To be settled in cash	Unsecured, not impaired,
Interest	(47)	323	and collectible on demand	and unguaranteed
HLC Development Corp. (b) Principal	(12,500)	-	To be settled in cash	Unsecured, not impaired,
Interest	14	84	and collectible on demand	and unguaranteed
Amaia Land Corporation (b)				
Principal	11,100	26,800	To be settled in cash,	Unsecured, not impaired,
Interest	131	180	30-days; 1.96%-2.00%	and unguaranteed
Amaia Land Corporation (d)	(6,129)	-	To be settled	Unsecured, noninterest-
Ayala Land Metro North, Inc. (d) ESTA Galleria, Inc. (b)	8,166	14,187	in cash and collectible on demand	bearing, not impaired, and unguaranteed
2011 04110114, 1101 (0)			To be settled in cash and collectible	Unsecured, noninterest- bearing, not impaired, and
Interest	-	366	on demand To be settled	unguaranteed Unsecured, noninterest-
			in cash and collectible	bearing, not impaired, and
ESTA Galleria, Inc. (d)	-	82	on demand To be settled	unguaranteed
			in cash and collectible	Unsecured, noninterest- bearing, not impaired, and
Nuevo Centro, Inc. (d)	(21)	1,628	on demand	unguaranteed
			To be settled in cash and collectible	Unsecured, noninterest- bearing, not impaired, and
Ecosouth Hotel Ventures, Inc. (d)	3	3	on demand	unguaranteed
Crans Montana Property Holdings Corp. (b)				
Principal	(1,000)	-		
			To be settled	Unsecured, not impaired,
Interest	1	5	in cash and collectible on demand	and unguaranteed
Sicogon Island Tourism Estate Corp. (b)	·	•	on aomana	
B			To be settled in cash,	Unsecured, not impaired,
Principal Interest	14,000 136	18,200 149	30-days; 1.96% - 2.00%	and unguaranteed
Bay City Commercial Corp. (b)			To be pattled in each	Unacquired not immaired
Principal Interest	507,000 4,291	612,000 8,178	To be settled in cash, 30-days; 1.96%-2.00%	Unsecured, not impaired, and unguaranteed
Ayala Triangle Hotel Ventures, Inc. (b)			<b>+</b> 1	
Interest		185	To be settled in cash and collectible on demand	Unsecured, not impaired, and unguaranteed
Circuit Makati Hotel Ventures, Inc. (b)	_	105	demand	and unguaranteed
			To be settled in cash and collectible on	Unsecured, not impaired, and unguaranteed
Interest	-	49	demand	-



Category	Amount of transactions (In Thousands)	Outstanding Balance	Terms	Conditions
	, , , , , , , , , , , , , , , , , , , ,		To be settled in cash	
Amicassa Process Solutions, Inc. (c) Cagayan de Oro Gateway Corp. (b)	( <b>P</b> 3,173)	₽370	and collectible on demand	Unsecured, not impaired, and unguaranteed
5	//\		To be settled in cash and collectible on	Unsecured, not impaired, and unguaranteed
Principal Interest	(15,000) 202	- 539	demand	
Avida Land Corporation (b)	202	555		
	a <del>-</del>	4.504	To be settled in cash and collectible on	Unsecured, not impaired, and unguaranteed
Interest Arvo Commercial Corporation (b)	27	4,531	demand	
Principal	6,000	16,000	To be settled in cash,	Unsecured, not impaired,
Interest	284	4,754	30-days; 2.00%	and unguaranteed
Ten Knots Development Corporation (b)			To be settled in cash,	Unsecured, not impaired,
Principal	8,000	8,000	30-days;1.96%	and unguaranteed
Interest	22	22		
Ten Knots Philippines, Inc. (b)			To be settled in cash,	Unsecured, not impaired,
Principal	4,000	4,000	30-days; 1.96%	and unguaranteed
Interest	47	85		
Soltea Commercial Corp (b)				
Principal	15,000	20,400	To be settled in cash,	Unsecured, not impaired,
Interest	198	832	30-days; 1.96%-2.00%	and unguaranteed
Summerhill Commercial (b) Interest	56	112	To be settled in cash and collectible on demand	Unsecured, not impaired, and unguaranteed
			To be settled in cash	•
Avala Crayo Caynaglara Carn (a)		241	and collectible on	Unsecured, not impaired,
Ayala Group Counselors Corp. (e)	_		demand	and unguaranteed
Leisure and Allied Industries Phils., Inc. (d)	_	(51)	To be settled in cash	
			and collectible on	Unsecured, not impaired,
Makati Development Corp. (d)	-	63	demand	and unguaranteed
			To be settled in cash and collectible on	Unsecured, not impaired,
AMSI, Inc. (d)	76	270	demand	and unguaranteed
			To be settled in cash and collectible on	Unsecured, not impaired,
Econorth Resort Ventures, Inc. (d)	_	38	demand	and unguaranteed
			To be settled in cash	
North Triangle Depot Commercial Corp. (d)	_	1	and collectible on demand	Unsecured, not impaired, and unguaranteed
North Mangle Depot Commercial Corp. (u)		•	To be settled in cash	and unguaranteed
0 11 1 1 1 1 1 1 1 1 1			and collectible on	Unsecured, not impaired,
South Innovative Theater Mngt, Inc. (d)	-	35	demand	and unguaranteed
North Eastern Commercial (d)	829	91	To be settled in cash and collectible	Unsecured, noninterest- bearing, not impaired, and
Ayala Property Management Corp. (d)	-	1	on demand	unguaranteed
North Ventures Commercial (d)	(82)	274	To be settled	Unaccured noninterest
			in cash and collectible	Unsecured, noninterest- bearing, not impaired, and
PCM Formosa Company Limited (d)	-	606	on demand To be settled	unguaranteed Unsecured, noninterest-
			in cash and collectible	bearing, not impaired, and
Horizon Wealth Holdings, Inc. (d)	1	1	on demand	unguaranteed
			To be settled in cash and collectible	Unsecured, noninterest- bearing, not impaired, and
ALI Commercial Center (c)	10	674	on demand	unguaranteed
ALL Commencial Comban (b)				
ALI Commercial Center (b)			To be settled in cash,	Unsecured, not impaired,
Principal	1,000	8,000	62-days; 2.00%	and unguaranteed
Interest Relle//ite Land Corn /h)	52	61		
BellaVita Land Corp (b)			To be settled	Unsecured, not impaired,
			in cash and collectible	and unguaranteed
Principal Interest	(5,000) 118	133	on demand	
interest	110	133		



	Amount of transactions	Outstanding		
Category	(In Thousands)	Balance	Terms	Conditions
Accendo Commercial Corp (b)				_
			To be settled in cash,	Unsecured, not impaired,
Principal	₽12,000	₽18,000	62-days; 2.00%	and unguaranteed
Interest	(1)	56		
Capitol Central Commercial Ventures Corp (b)				
			To be settled in cash, 57-61-days; 1.96%-	Unsecured, not impaired, and unguaranteed
Principal	(3,000)	76,000	2.00%	
Interest	213	522		
Cebu District Property Enterprise, Inc. (b)				
Interest	(74)	-		
Arca South Commercial Ventures Corp. (b)				
Interest	(815)	_		
Cavite Commercial Town Center, Inc. (b)	()			
, (,			To be settled in cash.	Unsecured, not impaired,
Principal	_	10,000	56-davs: 1.96%	and unquaranteed
Interest	108	268	,	Ü
Other related parties				
			To be settled in cash	
			and collectible on	Unsecured, not impaired,
Innove Communications, Inc. (d)	₽7	₽123	demand	and unguaranteed
Bank of the Philippine Islands (c)	75	(3)		
Globe Telecom Inc. (c)	(6,087)	(457)		
Total	·	₽1,244,921	·	

# Amounts owed to related parties

	Amount of transactions (In	Outstanding		
Category	Thousands)	Balance	Terms	Conditions
Parent	(2000 000)			
ALI (h)	( <b>₽2</b> 82,628)	₽718,592	Due and demandable	Unsecured and
			noninterest bearing	unguaranteed
Ayala Corporation (i)	_	149,539	Due and	Unsecured and
, tyala colporation (i)		,	demandable	unguaranteed
			noninterest bearing	3
Entities under common control				
Ayalaland Malls, Inc. (d)	(52)	193	Due and	Unsecured and
, ( )	(- /		demandable	unguaranteed
			noninterest bearing	3
Ayala Property Management Corp. (d)	(10,215)	1,783	Due and	Unsecured and
			demandable	unguaranteed
			noninterest bearing	
Makati Development Corp. (e)	139,943	400,965	Due and	Unsecured and
			demandable	unguaranteed
			noninterest bearing	
Nuevocentro, Inc. (d)	(2,328)	2,933	Due and	Unsecured and
			demandable	unguaranteed
			noninterest bearing	
AMSI, Inc. (d)	2,444	3,631	Due and	Unsecured and
			demandable	unguaranteed
			noninterest bearing	
APRISA Business Solutions (d)	578	1,624	Due and	Unsecured and
			demandable	unguaranteed
			noninterest bearing	
Amicassa Process Solutions, Inc. (d)	468	468	Due and	Unsecured and
			demandable	unguaranteed
Dhilinning Integrated Energy Calutions Inc. (d)	17	17	noninterest bearing  Due and	Unsecured and
Philippine Integrated Energy Solutions, Inc. (d)	17	17	demandable	unguaranteed
			noninterest bearing	unguaranteeu
			normiterest bearing	
Avencosouth Corp. (d)	33	33	Due and	Unsecured and
			demandable	unguaranteed
Ayala Group Counselors Corp.	1,953	2,014	Due and	Unsecured and
			demandable	unguaranteed
(Fanyard)			noninterest bearing	
(Forward)				



Amount of transactions

	Amount of transactions			
Category	(In Thousands)	Outstanding Balance	Terms	Conditions
Ayalaland Metro North, Inc. (b)	•			
Principal	(₽7,300)	P-		
Interest	(83)	50	Due and	Unsecured and
	(/		demandable	unguaranteed
			noninterest bearing	g
Station Square East Commercial Corp. (b)				
Principal	10,000	10,000	To be settled in	Unsecured and
Tillopai	10,000	10,000	cash,	unguaranteed
				unguaranteeu
	0.40	0.40	30-days; 2.00%	
Interest	240	240		
Avida Land Corp. (d)	(154,168)	320	Due and	Unsecured and
			demandable	unguaranteed
			noninterest bearing	
Alveo Land Corp. (b)			· ·	
Principal	(20,000)	_		
Interest	4,097	5,021	Due and	Unsecured and
IIICICSI	4,097	3,021		
			demandable	unguaranteed
			noninterest bearing	
Solinea, Inc. (b)				
Interest	_	298	Due and	Unsecured and
			demandable	unguaranteed
			noninterest bearing	3
Summerhill Commercial Ventures (b)			noninterest bearing	
	(O. 255)	7 245	To be settled in	Unaccured not
Principal	(9,255)	7,245	To be settled in	Unsecured, not
			cash,	impaired, and
			30-days; 2.00%	unguaranteed
Interest	242	690		
Taft Punta Engano Property, Inc. (b)				
Principal	(31,800)	_		
Interest	401	696	Due and	Unsecured and
IIICICSI	401	030		
			demandable	unguaranteed
			noninterest bearing	
Ayala Hotels, Inc. (b)				
Principal	(182,700)	3,000	To be settled in	Unsecured, not
			cash,	impaired, and
			30-days; 2.00%	unguaranteed
Interest	1,548	5,268	, ,	3
Southportal Properties, Inc. (b)	1,540	3,200		
	4.000	0.000	<b>+</b> 1 1:	
Principal	4,000	9,000	To be settled in	Unsecured, not
			cash,	impaired, and
			30-days; 2.00%	unguaranteed
Interest	218	495		
AREIT Fund Manager, Inc. (b)				
Principal	(27,000)	8,000	To be settled in	Unsecured, not
i illioipai	(21,000)	0,000	cash,	impaired, and
			41-days; 2.00%	unguaranteed
Interest	(51)	16		
Accendo Commercial Corp. (b)				
Interest	27	27	Due and	Unsecured and
			demandable	unguaranteed
			noninterest bearing	·g
ALI Commercial Center (b)				
( )		250	Dun and	Unaccured as 1
Interest	-	252	Due and	Unsecured and
			demandable	unguaranteed
			noninterest bearing	
North Beacon Commercial Corp. (b)				
Principal	(90,400)	6,000	To be settled in	Unsecured, not
ı	(,)	-,	cash,	impaired, and
Interest	(00)	4.004	30-days; 2.00%	unguaranteed
Interest	(99)	4,024		
AREIT, Inc. (b)				
Principal	(97,350)	-		
Interest	(19)	5,698	Due and	Unsecured and
	,	,	demandable	unguaranteed
			noninterest bearing	J 34
ALI-CII Development Corp. (b)			g	
	4 500	6.000	To be cattled in	Unaccount mad
Principal	4,500	6,000	To be settled in	Unsecured, not
			cash,	impaired, and
			30-days; 2.00%	unguaranteed
Interest	54	68		-
MDBI Construction Corp. (b)	¥.			
Principal	35,000	35,000	To be settled in	Unsecured, not
ι πιοιραι	35,000	33,000		
			cash,	impaired, and
Interest		=-	30-days; 2.00%	unguaranteed
Interest	72	72		

(Forward)



Amount of transactions

		<b>-</b>		trans	
Canditiana	Tarma	Outstanding	(In	atomom.	
Conditions	Terms	Balance	Thousands)	ategory  North Triangle Depot Commercial Corp. (b)	
Unsecured and unguaranteed	Due and demandable noninterest bearing	₽123	P-	Interest	
Unsecured and unguaranteed	Due and demandable noninterest bearing	11	11	ALI Capital Corp. (b) Interest	
		=	(3,000) (5)	Adauge Commercial Corp. (b) Principal Interest	
Unsecured, not	To be settled in	69,000	11,000	UP North Property Holdings, Inc. (b) Principal	
impaired, and unguaranteed	cash, 30-days; 2.00%	,	,		
		5,251	2,687	Interest Glensworth Development, Inc. (b)	
Unsecured and unguaranteed	Due and demandable noninterest bearing	1,246	(26,000) 331	Principal Interest	
Unsecured and	Due and	- 9,995	(255,930) 2,562	North Eastern Commercial Corp. (b) Principal Interest	
unguaranteed	demandable noninterest bearing	9,993	2,302		
Unsecured, not impaired, and unguaranteed	To be settled in cash, 30-days; 1.96%-	27,800	27,800	Ayala Land Offices, Inc. (b) Principal	
	2.00%	7,159	295	Interest North Ventures Commercial Corp. (b)	
Unsecured and unguaranteed	Due and demandable noninterest bearing	- 285	(55,300) 32	Principal Interest	
Unsecured and unguaranteed	Due and demandable noninterest bearing	-	(62,600)	Asian I-Office Properties, Inc. (b) Principal	
	normiterest bearing	2,281	240	Interest Direct Power Services, Inc. (b)	
Unsecured and unguaranteed	Due and demandable noninterest bearing	12	11	Interest	
Unsecured, not impaired, and unquaranteed	To be settled in cash, 30-days; 2.24%	10,000	(10,000)	Subic Bay Town Center, Inc. (b) Principal	
unguaranteeu	30-day3, 2.24 /0	94	58	Interest Vesta Property Holdings, Inc. (b)	
Unsecured, not impaired, and unquaranteed	To be settled in cash, 30-days; 1.96%-	11,000	11,000	Principal	
unguaranteeu	2.00%	12,917	(1,801)	Interest	
Unsecured, not	To be settled in	5,000	(50,870)	CECI Realty Corp. (b) Principal	
impaired, and unguaranteed	cash, 30-days; 2.00%	588	336	Interest	
Unsecured, not	To be settled in	10,000	7,000	Makati Cornerstone Leasing (b) Principal	
impaired, and unguaranteed	cash, 30-days; 2.00%	334	278	Interest First Gateway Real Estate Corp. (b)	

(Forward)



Amount of transactions

	transactions (In	Outstanding		
Category	Thousands)	Balance	Terms	Conditions
Interest	₽33	₽63	Due and demandable noninterest bearing	Unsecured and unguaranteed
Soltea Commercial Corp. (b)				
Interest	32	32	Due and demandable noninterest bearing	Unsecured and unguaranteed
Alabang Commercial Corp. (b) Principal	18,855	18,855	To be settled in cash,	Unsecured, no impaired, and
Interest Ayala Land Sales, Inc. (b)	132	132	30-days; 2.00%	unguaranteed
Principal	10,000	10,000	To be settled in cash,	Unsecured, no impaired, and
Interest	42	42	30-days; 2.00%	unguaranteed
ESTA Galleria, Inc. (d)	2,450	2,450	Due and demandable noninterest bearing	Unsecured and unguaranteed
Makati North Hotel Ventures (d)	14	14	Due and demandable noninterest bearing	Unsecured and unguaranteed
Other related party				
Laguna AAA Waterworks Corp (d)	-	413	Due and demandable noninterest bearing	Unsecured and unguaranteed
Innove Communications, Inc. (d)	(60)	36	Due and demandable	Unsecured and unguaranteed
Globe Telecom, Inc (d)	(28)	17	noninterest bearing Due and demandable	Unsecured and unguaranteed
			noninterest bearing	
Total		₽1,594,424		<u> </u>

The following describes the nature of the material transactions of the Group with related parties as of December 31, 2022 and 2021:

- a. Amounts owed by ALI pertains to rental revenue collected by ALI on behalf of OLI.
- b. Amounts owed by related parties are short-term advances made by the Group with interest rate at 5.50% to 5.84 % per annum. Interest income attributable to intercompany loans amounted to ₱32.23 million and ₱31.58 million in 2022 and 2021, respectively.
- c. The Group entered into operating lease agreements with entities under common control or significant influence of the Ultimate Parent, on its investment property portfolio.
- d. The Group has entered into transactions with related parties consisting of advances and reimbursements of expenses. Services rendered to and received from related parties are made at normal market prices and normally settled in cash.
- e. The Group has engaged the services of MDC for the technical due diligence, land development of the property in Cavite, Pampanga and Laguindingan and construction of a facility in Laguna. As of December 31, 2022 and 2021, the total payable to MDC amounted to ₱373.51 million and ₱400.97 million, respectively.
- f. Payable to ALI pertains to management fees. This is due and demandable and noninterest bearing. Management fee recognized during the year amounted to ₱250.48 million, ₱175.71 million and ₱93.58 million during 2022, 2021 and 2020, respectively (See Note 23).
- g. On August 2, 2020, the Group, through LTI, executed a Deed of Absolute Sale with AC for the purchase of the 624,382 sqm lot located in Laguindingan, Misamis Oriental intended for the currently being developed Laguindingan Technopark project amounting to ₱299.08 million. The 50% of the total purchase price has already been paid in 2020 resulting to a ₱149.54 million payable to AC as of December 31, 2022 which is due and demandable.



Other transactions with related parties include the following:

- The Parent Company, TPI and OLI entered into a master service agreement with Aprisa Business Process Solutions, Inc. to provide data processing services for a period of one year starting from January 1, 2021. The contract was renewed annually subject to the mutual agreement of the parties and to compliance with the terms and conditions of the service agreement. The total service fees arising from these agreements amounted to ₱2.36 million and ₱2.80 million, for the years ended December 31, 2022 and 2021, respectively.
- In 2022 and 2021, EPMI recognized sale of electricity to related parties amounting to nil and ₱414.39 million, respectively (see Note 28).

# Compensation of key management personnel

The key management personnel of the Group are employees of ALI. As such, the compensation of the said employees is paid by ALI, the necessary disclosures required by PAS 24, *Related Party Disclosure* are included in the financial statements of ALI. Compensation for said employees are billed to the Group and form part of systems cost. Systems cost billed to the Group amounted to P21.79 million, P44.12 million and P47.88 million in 2022, 2021 and 2020, respectively.

#### 20. Subscription Payable

As at December 31, 2022 and 2021, the Parent Company has unpaid subscription in Cyber Bay amounting to P481.68 million, which is presented as "Subscriptions Payable" in the consolidated statements of financial position. The movement in investment in Cyber Bay under "Financial assets at fair value through other comprehensive income" follows:

	2022	2021
	(In Thousan	ds)
Beginning balance	₽458,074	₽458,074
Changes in fair value	(458,074)	(458,074)
	P-	₽-

Equity securities include 1,388,101,405 shares of Cyber Bay valued at nil and nil in 2022 and 2021, respectively (see Note 7). In 2021, the shares of Cyber Bay were suspended from trading for an indefinite period and the investment in Cyber Bay was revalued based on net asset values as of reporting date.

#### Status of operations of Cyber Bay Corporation

On April 25, 1995, Central Bay, a wholly-owned subsidiary of Cyber Bay, entered into a Joint Venture Agreement with the Philippine Reclamation Authority (PRA; formerly Public Estates Authority) for the complete and entire reclamation and horizontal development of a portion of the Manila-Cavite Coastal Road and Reclamation Project (the Project) consisting of three partially reclaimed and substantially eroded islands (the Three Islands) along Emilio Aguinaldo Boulevard in Parañaque and Las Piñas, Metro Manila, with a combined total area of 157.8 hectares, another area of 242.2 hectares contiguous to the Three Islands and, at Central Bay's option as approved by the PRA, an additional 350 hectares, more or less, to regularize the configuration of the reclaimed area.

On March 30, 1999, the PRA and Central Bay executed an Amended Joint Venture Agreement (AJVA) to enhance the Philippine Government's share and benefits from the Project which was approved by the Office of the President of the Philippines on May 28, 1999.

On July 9, 2002, the Supreme Court (SC) (in the case entitled "Francisco Chavez vs. Amari Coastal Bay and Reclamation Corp.") issued a ruling declaring the AJVA null and void.

Accordingly, PRA and Central Bay were permanently enjoined from implementing the AJVA. On July 26, 2002, Central Bay filed a Motion for Reconsideration (MR) of said SC decision. On



May 6, 2003, the SC En Banc denied with finality Central Bay's MR. On May 15, 2003, Central Bay filed a Motion for Leave to Admit Second MR. In an En Banc Resolution of the SC dated July 8, 2003, the SC resolved to admit the Second MR of Central Bay.

On November 11, 2003, the SC rendered a 7-7 split decision on Central Bay's Second MR. Because of the new issues raised in the SC's latest resolution that were never tried or heard in the case, Central Bay was constrained to file on December 5, 2003 a Motion for Re-deliberation of the SC's latest resolution which motion was denied with finality by the SC. With the nullification of the AJVA, Central Bay has suspended all Project operations.

On August 10, 2007, in view of the failure by the PRA to comply with its obligations and representations under the AJVA, Cyber Bay and Central Bay have filed their claims for reimbursement of Project expenses in the amount of ₱10.2 billion with the PRA. Cyber Bay and Central Bay provided the PRA with the summary and details of their claims on September 5, 2007.

On July 15, 2008, Cyber Bay sent a follow-up letter to the PRA.

On November 20, 2009, the Cyber Bay sent a letter to the PRA for the payment of approximately P13.4 billion. This amount represents all costs, losses, liabilities, and expenses incurred by Central Bay computed as of September 2009 pursuant to the Amended JVA.

In a letter dated February 8, 2010, the PRA, through its former General Manager and CEO, Andrea D. Domingo, acknowledged that of the claims for reimbursement made by Central Bay, PRA was able to verify the total amount of P1,004,44 million as the amount due for reimbursement and PRA did not, at that time, find any sufficient basis for the payment of Central Bay's other claims including cost of money, reimbursement of professional and legal fees, interest and bank charges on loan, foreign exchange losses on loans, pre-operating and operating expenses, input tax, and documentary stamp tax. Central Bay then conducted a more thorough internal review of pertinent documents and recomputation of its claims vis-a-vis the findings of PRA.

Thus, on December 13, 2010, Central Bay filed a Petition with the COA to claim for reimbursement with the revised amount due totaling ₱11,528.57 million (down from the initial claim of ₱13,386.97 million) and not merely ₱1,004.44 million as initially determined by the PRA. Considering that PRA has already validated and acknowledged Central Bay's claim for reimbursement in the amount of ₱1,004.44 million, the only issue submitted to the COA is whether or not the other claims of Central Bay which were initially found by PRA to be without sufficient basis are likewise rightful items for reimbursement in light of recognized government accounting standards.

The money claim of ₱1,027.00 million shall be settled through a conveyance of a portion of the PRA reclaimed land to Central Bay's qualified assignee, as previously approved by the stockholders of the Company during its annual stockholders' meeting held on December 22, 2015.

Central Bay and the PRA, as assisted by the Office of the Government Corporate Counsel (OGCC), entered into a Compromise Agreement with the PRA dated October 14, 2016. The Compromise Agreement shall take force and effect upon approval by the Commission on Audit (COA) and the issuance of the COA of an Order of Judgment to dismiss the money claim of Central Bay in the case docketed as COA CP Case No. 2010-350 and shall bar any future claims arising from or in connection with the Amended Joint Venture Agreement dated 30 March 1999.

On November 11, 2016, Central Bay and PRA filed a Joint Motion for Judgment based on the Compromise Agreement before the COA to seek its approval.

On May 23, 2019, the COA rendered a decision rendering the Compromise Agreement as null and void, and partially granting Central Bay's money claims in the total amount of ₱714.94 million (Decision). A Motion for Reconsideration on the Decision was filed with the COA on 25 July 2019.



On July 30, 2020, Central Bay, the wholly owned subsidiary of Cyber Bay, received a notice dated June 8, 2020, that the COA En Banc issued a resolution on January 21, 2020 to deny its Motion for Reconsideration (MR). The MR was filed by Central Bay on July 25, 2019 on the decision declaring the Compromise Agreement with the Philippine Reclamation Authority invalid, and partially granted Central Bay's money claim in the total amount of P714.94 million.

On August 19, 2020, Central Bay filed a Petition for Certiorari with G.R No. 252940 to the Supreme Court of the Philippines praying that the COA En Banc resolution be reversed and set aside and that the Compromise Agreement dated October 14, 2016 be approved and adopted.

On September 8, 2020, the Supreme Court En Banc required COA and PRA to comment to the Petition for Certiorari. FPIC filed a Motion for Reconsideration dated June 4, 2022 of the SC Resolution dated November 11, 2021, which is pending resolution with the SC.

# 21. Operating Expenses

The details of this account follow:

	2022	2021	2020
		(In Thousands)	
Personnel expenses (Notes 22)	₽64,907	₽55,943	₽51,970
Depreciation and amortization			
(Notes 11, 12, and 13)	26,296	4,267	5,644
Systems costs (Note 19)	21,786	44,120	47,877
Professional and legal fees	19,158	15,903	27,572
Taxes and licenses	13,260	20,646	17,859
Janitorial and security services	12,191	10,983	8,386
Communication and transportation	7,365	3,172	3,195
Supplies and repairs	3,741	2,831	2,192
Provision for impairment losses			
(Note 5)	_	29,137	31,619
Provision for probable losses on			
input vat (Note 9)	_	6,206	=
Others	5,385	6,638	9,265
	₽174,089	₽199,846	₽205,579

## 22. Personnel Expenses

	2022	2021	2020
		(In Thousands)	
Compensation and employee			
benefits	₽61,403	₽51,807	₽50,603
Retirement expense (Note 25)	3,504	4,136	1,367
	₽64,907	₽55,943	₽51,970

# 23. Cost of Real Estate Sales and Rental Services

Cost of real estate sales

The details of this account follow:

	2022	2021	2020
		(In Thousands)	
Land and development cost			
(Note 6)	₽1,113,156	₽1,031,648	₽561,803
Management fee (Note 19)	178,542	140,652	73,633
Commission	76,383	64,259	31,322
	₱1,368,081	₽1,236,559	₽666,758



#### Cost of rental services

The details of this account follow:

	2022	2021	2020
		(In Thousands)	
Depreciation and amortization			
(Notes 11 and 12)	<b>₽</b> 359,506	₽346,804	₽304,124
Share in CUSA related expenses	296,548	230,737	13,098
Taxes and licenses	132,293	112,892	115,103
Depreciation and amortization -			
right of use asset (Note 29)	64,883	66,669	64,429
Management fees (Note 19)	71,936	35,062	19,946
Repairs and maintenance	35,862	25,961	10,766
Rental (Note 29)	8,496	5,359	8,571
Professional fees	6,752	2,922	2,055
Insurance	5,088	5,704	2,967
Commissions	3,178	12,740	1,186
Others	34,237	36,276	12,842
	₽1,018,779	₽881,126	₽555,087

# 24. Interest Income (expense) and Bank Charges - net and Other Income - net

Interest income and bank charges

The details of this account follow:

	(₱68,136)	(₱24,316)	(₱67,990)
	157,033	75,806	104,755
Bank charges	4,650	1,608	2,936
loan (Note 16)	1,613	147	_
Discount amortization on bank	,	•	
Bank loan (Note 16)	64,704	6,058	_
security deposits (Note 17)	354	_	_
Discount amortization on	41,514	23,995	21,320
Discount amortization on long term liabilities (Note 15)	41,514	23,995	21,326
parties (Note 19)	44,197	43,998	80,493
Amounts owed to related	44.40=	40.000	00.400
Interest expense and bank charges:			
	88,897	51,490	36,765
receivables (Note 5)	52,452	16,543	2,037
Accretion on long term			
assets at FVOCI (Note 7)	2,812	2,596	107
Interest income on financial			
net (Note 25)	555	96	654
Retirement benefits liability -	~-, <del>*</del>	0.,00.	33,200
parties (Note 19)	32,226	31,584	30,236
Amounts owed by related	F002	F07 1	F3,731
Cash and cash equivalents (Note 4)	₽852	₽671	₽3,731
Interest income:			
		(In Thousands)	
	2022	2021	2020



#### Other income

Other income, net of other charges, includes collection of forfeited deposits and penalty charges, proceeds from disposal of property and equipment and FVOCI, scraps, reversal of accruals and impairment losses and excess CUSA recoveries.

#### 25. Retirement Benefits Liability

The Group has a funded, noncontributory retirement plan covering all its regular employees. The plan provides for retirement, separation, disability and death benefits to its members. The normal retirement benefit is based on a percentage of the employees' final monthly salary for every year of credited service.

The latest independent actuarial valuation dated February 28, 2023 was determined using the projected unit credit method in accordance with PAS 19 (R).

The following tables summarize the funded status and amounts recognized in the consolidated statements of financial position, and the components of the net retirement benefit costs recognized in the consolidated statements of income for the retirement plan:

		2022	2021
		(In Thousai	nds)
Retirement benefits asset:			
Present value of obligation (PVO)		₽8,071	₽8,800
Fair value of plan assets		(18,787)	(20,622)
Overfunded obligation		(₱10,716)	(₽11,822)
	2022	2021	2020
		(In Thousands)	_
Retirement benefits costs:			
Current service cost (Note 22)	₽3,504	₽4,136	₽1,367
Interest cost (income) - net			
(Note 24)	(555)	(96)	(654)
	₽2,949	₽4,040	₽713

Movements in the retirement benefits asset follow:

	2022	2021
	(In Thousand	ds)
Balances at beginning of year	( <b>P11</b> ,822)	(₱9,694)
Retirement benefits costs	2,949	4,040
Actuarial loss	(3,730)	(1,770)
Benefits paid out of own plan	(179)	(4,398)
Contribution	1,640	· _
Net acquired liability due to employee transfer	426	_
Balances at end of year	(₱10,716)	(₽11,822)



#### Changes in the PVO follows:

	2022	2021
	(In Thousan	ds)
Balances at beginning of year	₽8,800	₽13,014
Current service cost	3,504	4,136
Interest cost	561	352
Benefits paid	(179)	(4,398)
Actuarial loss	(5,041)	(4,304)
Net acquired liability due to employee transfer	426	
Balances at end of year	₽8,071	₽8,800

#### Changes in fair value of plan assets follows:

	2022	2021
	(In Thousands)	
Balances at beginning of year	₽20,662	₽22,708
Interest income	1,116	448
Actuarial gain (loss) on plan assets	(1,311)	(2,534)
Contribution	(1,640)	
Balances at end of year	₽18,827	₽20,622

Changes in remeasurement of retirement benefit plan under other comprehensive income follows:

	2022	2021
	(In Thousand	ls)
Balances at beginning of year	₽51,492	₽51,458
Impact of CREATE	-	1,362
Actuarial loss (gain) on:		
Return loss (gain) on plan assets	870	1,900
Remeasurement loss due to liability		
assumption changes – economic	(3,870)	(2,222)
Remeasurement loss due to liability experience	800	(1,006)
Remeasurement loss (gain) due to liability		
assumption changes – demographic	(3,247)	_
Balances at end of year	₽46,045	₽51,492

The categories of plan assets as a percentage of fair value of the total plan assets follows:

	2022	2021
Cash	0.46%	0.41%
Fixed income	99.54%	99.73%
Others	0.00%	0.14%
	100.00%	100.00%

The plan assets are invested in different financial instruments and do not have any concentration risk. The asset allocation of the plan is set and reviewed from time to time by the Trustee taking into account the membership profile and the liquidity requirements of the plan. This also considers the expected benefit cash flows to be matched with asset durations.

As at December 31, 2022 and 2021, the plan assets do not include any debt or equity instruments nor any property occupied, or other assets of the Group's related parties.

In 2022, the Group expects to contribute to the retirement plan amounting to ₱3.77 million.



The principal assumptions used to determine pension for the Group are as follows:

	2022	2021	2020
Discount rates	7.12% to 7.29%	4.99% to 5.12%	3.79% to 3.99%
Salary increase rate	5.00% to 6.50%	5.00 to 7.00%	5.00 to 6.00%

The sensitivity analysis below has been determined based on reasonably possible changes of each significant assumption on the defined benefit obligation as of the end of the reporting period, assuming if all other assumptions were held constant:

	Increase	Increase
	(decrease) in	(decrease) in
	significant	defined benefit
	assumptions	obligation
December 31, 2022		(in thousands)
Discount rate	+1%	₽9,143
	(1%)	11,145
Future salary increases	+1%	11,215
	(1%)	9,069
December 31, 2021		
Discount rate	+1%	₽7,779
	(1%)	9,781
Future salary increases	+1%	9,819
	(1%)	7,730

It should be noted that the changes assumed to be reasonably possible at the valuation date are open to subjectivity, and do not consider more complex scenarios in which change other than those assumed may be deemed to be more reasonable.

The following table shows the maturity profile of the Group's defined benefit obligation based on undiscounted benefit payments:

	2022	2021
	(In Thousand	ds)
Less than 1 year	₽158	₽128
More than 1 year to 5 years	5,301	4,445
More than 5 years to 10 years	11,511	9,221
More than 10 years to 15 years	333,805	6,067
More than 15 years to 20 years	23,788	15,195
More than 20 years	66,716	39,598

The average duration of the defined benefit obligation is 15.08 to 24.00 years and 20.48 to 24.00 years in 2022 and 2021, respectively.

#### 26. Income Tax

The details of provision for income tax follow:

	2022	2021	2020
		(In Thousands)	
Current	₽100,505	₽127,793	₽169,623
Final	732	321	736
Deferred	90,036	(48,105)	(39,335)
	₽191,273	₽80,009	₽131,024



Registration with the Philippine Economic Zone Authority (PEZA) and Board of Investments (BOI) Incentives

#### LTI

On October 17, 1991, PEZA approved the registration of LTI as a non-pioneer "ecozone developer/operator" of Laguna Technopark Special Economic Zone in Biñan, Laguna. On July 13, 2016, PEZA approved the registration of the LTI as an "ecozone developer/operator" of Cavite Technopark Special Economic Zone in Naic, Cavite.

As a registered ecozone enterprise, LTI is entitled to establish, develop, construct, administer, manage and operate a special export processing zone in accordance with the terms and conditions in the Registration Agreement with PEZA.

LTI pays income tax at the special tax rate of 5% on its gross income earned from sources with the PEZA economic zone in lieu of paying all national and local income taxes. Gross income earned refers to gross sales or gross revenues derived from any business activity, net of returns, and allowances, less cost of sales or direct costs but before any deduction is made for administrative expenses or incidental losses. Income generated from sources outside of the PEZA economic zone shall be subject to regular internal revenue taxes.

#### **URDC**

The Board of Investments issued a certificate of registration dated December 6, 2019 to URDC in accordance with the existing Omnibus Investment Code. The project located in Mabalacat, Pampanga has been granted an Income Tax Holiday (ITH) for a period of four (4) years from the date of commercial operations.

The reconciliation of the statutory income tax rates to the effective income tax rates follows:

	2022	2021	2020
At statutory tax rates	25.0%	25.0%	30.0%
Additions to (reductions in) income			
taxes resulting from:			
Movements in unrecognized			
deferred income tax assets	10.5	0.6	(6.2)
Income subject to lower income			
tax and BOI registered-			
activities	(19.5)	(26.4)	_
Effect of change in tax rate	-	(2.8)	_
Expired NOLCO	-	_	(8.0)
Nondeductible expenses	-	1.7	3.1
Provision for impairment losses	-	1.0	1.3
Other nontaxable income	-	(0.8)	(0.2)
At effective tax rates	16.0%	(1.7%)	22.9%

The weighted average of statutory tax rate was 25% in 2022 (2021: 25%; 2020: 30%).



Deferred tax assets and deferred tax liabilities are offset on per entity level and the net amount is reported in consolidated statement of financial position as follows:

#### Deferred income tax assets – net

	2022	2021
	(In Thousa	nds)
Deferred income tax asset on:		
Lease liabilities	<b>₽433,098</b>	₽525,483
Allowance for impairment losses on receivables	10,571	35,613
Installment purchase of asset	29,518	_
NOLCO	21,659	_
Accrued expense	36,736	_
Remeasurement loss on retirement benefits		
liability	912	1,351
Others	20,558	21,945
		584,392
Deferred income tax liability on:		
Right-of-use asset	(285,427)	(358,718)
Recovery on insurance	(81,985)	(98,382)
Revaluation reserve on investment properties	(44,458)	(47,762)
Accrued rent income	(10,569)	(3,674)
Pension assets	(3,186)	(2,220)
Remeasurement gain on retirement	-	(2,242)
Unrealized gain on foreign exchange	(742)	(883)
Others	(2,664)	(668)
		(514,549)
	₽124,021	₽69,843

#### Deferred income tax liabilities - net

	2022	2021
	(In Thousar	nds)
Deferred income tax assets:		
NOLCO	₽_	₽20,779
Deferred income tax liabilities:		
Deferred profit on installment sales	(113,893)	_
Revaluation increment on property and		
equipment	(73,301)	(73,301)
Accrued rent income	(24,428)	(29,247)
Undepreciated capitalized interest	(6,466)	(6,466)
Discount on purchase price payable	(23,908)	
Retirement plan assets	· -	(980)
Unrealized gain on valuation of FVOCI	(2,199)	(3,156)
	(244,195)	(113,150)
	( <b>P</b> 244,195)	(₱92,371)

Republic Act (RA) No.10963 or the Tax Reform for Acceleration and Inclusion Act (TRAIN) was signed into law on December 19, 2017 and took effect January 1, 2018, making the new tax law enacted as of the reporting date. Although the TRAIN changes existing tax law and includes several provisions that will generally affect businesses on a prospective basis, the management assessed that the same will not have any significant impact on the financial statement balances as of the reporting date.



Corporate Recovery and Tax Incentives for Enterprises Act" or "CREATE"

President Rodrigo Duterte signed into law on March 26, 2021 the Corporate Recovery and Tax Incentives for Enterprises (CREATE) Act to attract more investments and maintain fiscal prudence and stability in the Philippines. Republic Act (RA) 11534 or the CREATE Act introduces reforms to the corporate income tax and incentives systems. It takes effect 15 days after its complete publication in the Official Gazette or in a newspaper of general circulation or April 11, 2021.

The following are the key changes to the Philippine tax law pursuant to the CREATE Act which have an impact on the Group:

- Effective July 1, 2020, regular corporate income tax (RCIT) rate is reduced from 30% to 25% for domestic and resident foreign corporation. For domestic corporation with net taxable income not exceeding ₱5.00 million and with total assets not exceeding ₱100.00 million (excluding land on which the business entity's office, plant and equipment are situated) during the taxable year, the RCIT rate is reduced to 20%.
- Minimum corporate income tax (MCIT) rate reduced from 2% to 1% of gross income effective July 1, 2020 to June 30, 2023.
- Imposition of improperly accumulated earnings tax (IAET) is repealed.

Deferred income tax assets are recognized only to the extent that taxable income will be available against which the deferred income tax assets can be used. The Group reassesses the unrecognized deferred income tax assets on the following deductible temporary differences, NOLCO and MCIT and recognizes the previously unrecognized deferred income tax assets to the extent that it has become probable that future taxable income would allow the deferred income tax assets to be recovered.

	2022	2021
	(In Thousa	ands)
NOLCO	₽129,313	₽94,632
Allowance for impairment losses on receivables,		
other current assets, inventories and others	335,172	335,172
MCIT	1,462	1,462

The Group has incurred NOLCO before taxable year 2022 which can be claimed as deduction from the regular taxable income for the next three (3) to five (5) consecutive taxable years, as follows:

			NOLCO			
			Applied		NOLCO	
Year	Availment		Previous	NOLCO	Applied	NOLCO
Incurred	Period	Amount	Year/s	Expired	Current Year	Unapplied
2019	2020-2022	₽7,839	-	(7,839)	-	_
2020	2021-2025	49,157	_	_	_	49,157
2021	2022-2026	37,636	-	-	-	37,636
2022	2023-2025	42,520	_	_	_	42,520
		₽129,313	₽-	₽-	₽-	₽129,313

As at December 31, 2022, the Group has MCIT that can be claimed as deduction from future taxable income and tax due, respectively:

Year Incurred	Expiration Date	MCIT
2020	2023	1,417
2021	2024	45
		₽1,462



The following are the movements in NOLCO as at December 31, 2022 and 2021:

	2022	2021		
	(In Thousands)			
Balances at beginning of year	₽94,632	₽91,607		
Additions	42,520	37,636		
Expirations/Application	(7,839)	(34,611)		
	₽129,313	₽94,632		

The following are the movements in MCIT as at December 31, 2022 and 2021:

	2022	2021	
	(In Thousands)		
Balances at beginning of year	₽1,462	₽1,894	
Additions	_	45	
Expirations/Application	-	(477)	
	₽1,462	₽1,462	

# 27. Earnings Per Share

The following table presents information necessary to calculate basic earnings per share:

		2022	2021	2020
			(In Thousands)	
a.	Net income attributable to			
	equity holders of the Parent	<b>₽</b> 1,006,579	₽784,114	₽681,962
b.	Weighted average number			
	of shares	6,252,148	6,252,148	6,252,148
Ва	sic/diluted earnings per share			
	(a/b)	₽0.16	₽0.13	₽0.11

There are no potentially dilutive common shares as of December 31, 2022, 2021 and 2020.

# 28. Segment Information

# Revenue from Contracts with Customers

This account consists of:

	2022	2021		
	(In Thousands)			
Lot sales	₽2,354,266	₽2,052,859		
Sale of electricity	274,675	1,066,185		
Sale of storage services	115,527	47,745		
	₽2,744,468	₽3,166,789		



The Group derives revenue from the transfer of goods and services over time. The Group's disaggregation of each sources of revenue from contracts with customers are presented below:

#### Sale of electricity

	2022	2021		
	(In Thousands)			
Sales to external customers	₽274,675	₽651,799		
Sales to related parties	_	414,386		
	₽274,675	₽1,066,185		

#### Lot sales

	2022	2021			
	(In Thousands)				
Pampanga	₽1,768,761	₽1,536,839			
Cavite	303,078	484,596			
Laguindingan	61,598	28,941			
Batangas	220,829	_			
Laguna	-	2,483			
	₽2,354,266	₽2,052,859			

#### **Business Segments**

The Group's operating businesses are organized and managed separately according to the nature of services provided and the different markets served, with each segment representing a strategic business unit.

The industry segments where the Parent Company and its subsidiaries operate are as follows:

- Holding Company
- Real estate commercial leasing and industrial lot sales and development
- Cold storage operations
- Retail electricity supply

The amount of segment assets and liabilities are based on measurement principles that are similar with those used in measuring assets and liabilities in the consolidated statements of financial position which is in accordance with PFRS.



Financial information about the operations of these business segments is summarized as follows:

# **December 31, 2022**

	Holding	Real Estate and Property	Retail and Electricity	Cold Storage				
	Company	Development	Supply	Operations	Others	Total	Elimination	Total
				(In Thousand	s)			
Revenue and income	₽-	₽3,816,561*	₽274,675	₱120,471	P-	₽4,211,707	(₱3,585)	₽4,208,122
Cost and expenses	(9,152)	(2,461,151)	(260,455)	(84,024)	(1,742)	(2,816,524)	(1,219)	(2,817,743)
Other income (charges)	(36,345)	(149,660)	(8,672)	(4,604)	3,738	(195,543)	3,318	(192,225)
Income before income tax	(45,497)	1,205,750	5,548	31,843	1,996	1,199,640	(1,486)	1,198,154
Provision for income tax	(40)	185,154	263	5,338	558	191,273	• •	191,273
Net income	(P45,457)	₱1,020,596	₽5,285	₽26,505	₽1,438	₱1,008,367	(₱1,486)	₱1,006,881
Segment assets	₽15,393,551	₽24,165,943	₽310,722	₽1,175,192	₽2,121,958	₽43,167,366	(₱17,525,863)	₽25,641,503
Segment liabilities	₽3,726,557	₽9,858,413	₽851,291	₽283,462	₱ 769,849	₽15,489,572	`(₱3,070,041)	₽12,419,531

<sup>\*</sup>Includes lot sales amounting to ₱2,354.27 million and rental revenue amounting to ₱1,071.14 million.

# December 31, 2021

	Holding Company	Real Estate and Property Development	Retail and Electricity Supply	Cold Storage Operations	Others	Total	Elimination	Total
				(In Th	ousands)			
Revenue and income	₽-	₽3,184,599*	₽1,066,185	₽49,378	₽-	₽4,300,162	(₹3,596)	₽4,296,566
Cost and expenses	(10,015)	(2,229,708)	(1,039,968)	(34,561)	(36,094)	(3,350,346)	(1,219)	(3,351,565)
Other income (charges)	407,491	(35,559)	(2,849)	_	2,546	371,629	(456,655)	(85,026)
Income before income tax	397,476	919,332	23,368	14,817	(33,548)	1,321,445	(461,470)	859,975
Provision for income tax	(28,372)	101,877	3,838	2,431	235	80,009	-	80,009
Net income	₽425,848	₽817,455	₽19,530	₽12,386	(33,783)	₽1,241,436	(₱461,470)	₽779,966
Segment assets	₽14,959,614	₽19,275,847	₽520,771	₽684,857	₽1,229,584	₽36,670,673	(₱16,285,337)	₽20,385,336
Segment liabilities	₽3,256,851	₽6,738,061	₽476,893	₽355,525	₽474,025	₽11,301,355	`(₽2,883,664)	₽8,417,691

<sup>\*</sup>Includes lot sales amounting to \$\mathbb{P}2,052.86\$ million and rental revenue amounting to \$\mathbb{P}781.56\$ million.



# December 31, 2020

	Holding Company	Real Estate and Property Development	Retail and Electricity Supply	Others	Total	Elimination	Total
				(In Thousands)			
Revenue and income	₽-	₽2,151,848*	₽1,568,434	P-	₽3,720,282	(₽3,595)	₽3,716,687
Cost and expenses	(6,403)	(1,408,168)	(1,517,865)	(6,317)	(2,938,753)	1,219	(2,937,534)
Other income (charges)	269,667	107,917	2,076	4,163	383,823	(329, 144)	54,679
Income (loss) before income tax	263,264	851,597	52,645	(2,154)	1,165,352	(331,520)	833,832
Provision for income tax	1,417	118,360	10,647	600	131,024	·	131,024
Net income (loss)	₽261,847	₽733,237	₽41,998	(₽2,754)	₽1,034,328	(₱331,520)	₽702,808

<sup>\*</sup> Includes lot sales amounting to ₱1,275.51 million and rental revenue amounting to ₱851.97 million.

<u>Geographical Segments</u>
The Group does not have geographical segments.



#### 29. Leases

The Group has lease contracts for land used in its operations. Leases of land generally have lease terms between 25 and 30 years. The lease contracts are further discussed below.

Set out below are the carrying amounts of right-of-use assets recognized and the movements as of and for the year December 31, 2022 and 2021:

	2022	2021
	(In Thousa	nds)
Balance at January 1	₽1,200,703	₽1,267,372
Depreciation expense (Note 23)	(64,883)	(66,669)
Balance at December 31	₽1,135,820	₽1,200,703

Set out below are the carrying amounts of lease liabilities and the movements as of and for the year December 31, 2022 and 2021:

	2022	2021		
	(In Thousands)			
Balance at January 1	₽1,770,581	₽1,751,372		
Accretion of interest	150,160	151,409		
Payments	(188,188)	(132,200)		
Balance at December 31	₽1,732,553	₽1,770,581		

As of December 31, 2022 and 2021, the maturity analysis of undiscounted lease payments follows:

	2022	2021
	(In Thous	ands)
Within one (1) year	₽502,708	<b>₽</b> 170,923
More than one (1) year but not more		
than five (5) years	1,577,694	871,205
More than five (5) years	2,030,869	2,555,796
	₽4,111,271	₽3,597,924

As of December 31, 2022 and 2021, the following are the amounts recognized in profit or loss:

	2022	2021
	(In Thous	ands)
Depreciation expense for right-of-use assets		
(Note 23)	₽64,883	₽66,669
Accretion of interest on lease liabilities	150,160	151,409
Variable lease payments (Note 23)	8,496	5,359
	₽223,539	₽223,437

#### Group as Lessee

#### TPI

On August 28, 1990, TPI, through a Deed of Assignment, acquired all the rights, titles, interests and obligations of Gotesco Investment, Inc. on a contract of lease of the land owned by PNR for the Tutuban Terminal and where TPI's mall is located. The contract provided for a payment of a guaranteed minimum annual rental, 12% escalation rate every two (2) years, additional ₱10 million every two (2) years, plus a certain percentage of gross sales. The lease covers a period of twenty-five (25) years until 2014 and is automatically renewable for another twenty-five (25) years, subject to compliance with the terms and conditions of the lease agreement.

On December 22, 2009, TPI renewed its lease contract with PNR for another twenty-five (25) years beginning September 5, 2014, the end of the original lease agreement.



#### LTI

On August 7, 2017, LTI entered into a Contract of Lease with ALI to lease a parcel of land located in Brgy. Loma, Biñan, Laguna with an area of approximately 54,190 square meters (sqm) primarily for the construction, development and operation of Standard Factory Buildings (SFBs).

The contract provided for a payment of a guaranteed minimum monthly rental with a 10% escalation rate every five (5) years. The lease covers a period of twenty-five (25) years until December 31, 2041 and is renewable, subject to the mutual agreement of the parties and to compliance with the terms and conditions of the lease agreement.

On September 22, 2017, LTI entered into a Contract of Lease with Nuevocentro, Inc., a related party, to lease parcels of land located at the Alviera Industrial Park, Barangay Dolores and Banaba, Porac, Pampanga, with an area of approximately 27,469 sqm primarily for the construction, development and operation of SFBs.

The contract provided for a payment of a guaranteed minimum monthly rental with a 10% escalation rate every five (5) years. The lease covers a period of thirty (30) years until October 31, 2047 and is renewable for another ten (10) years, subject to the mutual agreement of the parties and to compliance with the terms and conditions of the lease agreement.

On November 7, 2017, LTI entered into a Contract of Lease with Alveo Land, Corp., a related party, to lease a parcel of land located in Biñan, Laguna with an area of approximately 82,690 sqm primarily for the construction, development and operation of SFBs.

The contract provided for a payment of a guaranteed minimum monthly rental with a 10% escalation rate every five (5) years. The lease covers a period of twenty-five (25) years until December 31, 2041 and is renewable, subject to the mutual agreement of the parties and to compliance with the terms and conditions of the lease agreement.

On August 1, 2019, LTI entered into a Contract of Lease with Nuevocentro, Inc. to lease a parcel of land located at the Alviera Industrial Park, Barangay Dolores and Banaba, Porac, Pampanga, with an area of approximately 14,163 sqm primarily for the construction, development and operation of SFBs.

The contract provided for a payment of a guaranteed minimum monthly rental with a 10% escalation rate every five (5) years. The lease covers a period of twenty-nine (29) years until October 31, 2047 and is renewable for another ten (10) years, subject to the mutual agreement of the parties and to compliance with the terms and conditions of the lease agreement.

#### Parent Company

On July 1, 2020, the Parent Company entered into a Contract of Lease with ALI Commercial Center, Inc. to lease a building space located at Glorietta 5 Ayala Avenue, Makati with an area of approximately 317.85 sqm primarily for administrative use of the Company. The contract provided for a payment of a guaranteed fixed monthly rental of \$\mathbb{P}\$500 per sqm. The lease covers period covers from July 1, 2020 to December 31, 2023.

#### Group as a Lessor

The Group has entered into commercial property leases on its buildings. These leases have remaining terms of one (1) year to less than five (5) years except for one (1) tenant with lease term of fifteen (15) years. Renewals are subject to the mutual consent of the lessor and the lessee.

Tenants are required to post security deposits, which shall be refunded, without interest, within sixty (60) days after the expiration of the lease period, deducting the amount of damages to the leased premises, if any. The discounted amount of noncurrent security deposits amounted to P149.32 million and P231.51 million as at December 31, 2022 and 2021, respectively (see Note 17).



Accretion of interest amounted to nil, nil and ₱2.10 million in 2022, 2021 and 2020, respectively. The net present value of the Group's security deposits were determined using discount rates ranging from 1.65% to 4.82% and 1.65% to 4.82% as of December 31, 2022 and 2021, respectively.

The Group recognized gross CUSA and air-conditioning charges under "Other" revenue amounting to ₱334.46 million and ₱299.96 million in 2022 and 2021, respectively.

The Group recognized deferred rent income amounting to ₱12.77 million and ₱15.54 million as of December 31, 2022 and 2021, respectively, of which the current portion amounted to ₱6.70 million and ₱10.65 million as of December 31, 2022 and 2021, respectively, and noncurrent portion amounted ₱6.07 million and ₱4.89 million as at December 31, 2022 and 2021.

As of December 31, 2022 and 2021, future minimum rentals receivable under non-cancellable operating leases of the Group follows (amounts in thousands):

	2022	2021
Less than one (1) year	₽502,708	₽680,587
More than one (1) year but not more than		
five (5) years	1,577,694	1,961,820
More than five (5) years	2,030,869	2,598,820
	P4,111,271	₽5,241,227

#### 30. Provisions and Contingencies

The Group, in the ordinary course of business, is involved in various legal proceedings and assessments that are either pending decision by the courts or under on-going discussions. Management and its legal counsels believe that the eventual outcome of these lawsuits or claims will not have a material effect on the consolidated financial statements. It is possible, however, that future results of operations could be materially affected by changes in the estimates or in the effectiveness of the strategies relating to these proceedings.

The rollforward of the provisions follows:

	2022	2021	
	(In Thousands)		
Beginning balance	₽29,057	₽34,192	
Provisions	6,000	_	
Reversals	-	(5,135)	
	₽35,057	₽29,057	

The information normally required under PAS 37, *Provisions, Contingent Liabilities and Contingent Assets*, is not disclosed as it may prejudice the outcome of the proceedings.

#### 31. Share-based Payments

In 2015, the Group introduced the ESOWN Plan (the Plan) wherein grantees (employees within ALLHC Group) may subscribe in whole or in part to the shares awarded to them based on a discounted market price, but in no case lower than the par value, that was determined at grant date. The grantees will pay for the shares subscribed through installments over a maximum period of ten (10) years. To subscribe, the grantee must be an employee, officer or director of the Group as of June 30, 2015. In case the grantee resigns, unsubscribed shares are cancelled and returned to the plan pool, while the subscription payments may be converted into the equivalent number of shares. In case the grantee is separated, not for cause, but through retrenchment and redundancy, subscribed shares may be paid in full, unsubscribed shares may be subscribed, or payments may be



converted into the equivalent number of shares. In case the grantee retires, the grantee may subscribe to the unsubscribed shares anytime within the ten (10)-year period. The plan does not allow sale or assignment of the shares.

The BOD of ALLHC approved the allocation of 32 million shares (first tranche) for ESOWN plan which will be taken from the remaining unissued shares (with grant date in 2016) and the increase in authorized of stock of ALLHC, which was approved by the SEC in July 2016 as discussed in Note 18.

In 2017, notice of grant for the 218 million shares (second tranche of ESOWN plan) was issued to employees for the right to subscribe to the common shares of ALLHC at ₱1.68 per share.

The availment period for the first tranche and for the second tranche of ESOWN plan is within 30 days from employees' receipt of notice of grant and within 30 days after one year from employees' receipt of notice of grant, respectively.

The fair values of these options are estimated on the date of grant using the Cox-Ross-Rubenstein option pricing model.

The assumptions used to determine the fair value of the stock options are as follows:

	December 31, 2017
Share price at date of grant	₽2.12
Risk free interest rate	5.6818%
Annualized volatility	49.68%
Annual dividend yield	0%
Exit rates	
Termination for cause	0%
Voluntary Resignation	0%
Involuntary Separation	7.29%

#### 32. Financial Instruments

#### Fair Value Information

The following tables set forth the carrying values and estimated fair values of the Group's financial assets and liabilities recognized as of December 31, 2022 and 2021:

	December 31, 2022		December 31	, 2021
	Carrying		Carrying	
	Value	Fair Value	Value	Fair Value
		(In Thousands)		
Financial Assets at FVPL	₽4,616	₽4,616	₽4,801	₽4,801
Financial Assets at FVOCI				
Quoted equity securities	51,567	51,567	49,568	49,568
Quoted debt securities	72,591	72,591	94,691	94,691
Refundable deposits	72,283	72,283	76,552	76,552
Receivables - net of current portion	2,193,044	2,605,153	1,128,026	1,115,531
	₽2,394,101	₽2,806,210	₽1,353,638	₽1,341,143
Other Financial Liabilities				
Rental and other deposits	₽782,103	₽761,061	₽721,950	₽723,368
Long-term debt	2,463,160	1,931,820	1,965,297	1,766,104
Subscription payable	481,675	481,675	481,675	481,675
	₽3,726,938	₽3,195,959	₽3,168,922	₽2,971,147



The following method and assumptions were used to estimate the fair value of each class of financial instruments for which it is practicable to estimate such values at December 31, 2022 and 2021 are set out below:

#### Cash and Cash Equivalents

The carrying amount of cash and cash equivalents approximates its fair values due to the short-term maturity of this financial instrument.

Receivables - current, Accounts Payable and Accrued Expenses and Amounts owed to and by Related Parties

The carrying amounts of the current portion of receivables, accounts payable and accrued expenses and amounts owed by related parties approximate their fair values due to their short-term nature.

Refundable Deposits under Other noncurrent assets and Rental and Other Deposits
The carrying amounts of current portion of rental and other deposits approximates its fair value due to
the short-term maturity of this financial instrument. The fair values of noncurrent security deposit
recorded under 'Rental and other deposits" and refundable deposits recorded under 'Other
noncurrent assets' are determined by discounting future cash flows using the applicable rates of
similar types of instruments.

#### Long term debt

The fair values of long-term debt are estimated using the discounted cash flow methodology using the Group's current incremental borrowing rates and current yield rates for similar borrowings with maturities consistent with those of the liabilities being valued. The discount rates used ranged from 1.02% to 5.09%.

#### Financial Assets at FVOCI

Except for Investment in Cyber Bay equity securities, equity financial assets that are listed are based on their quoted prices published in markets as at December 31, 2022 and 2021. Debt financial assets that are quoted are based on published market prices as at December 31, 2022 and 2021. The fair value of investment in Cyber Bay equity securities is based on the investee's underlying Net Asset Value ("NAV") as of December 31, 2022.

#### Financial Assets at FVPL

Listed equity securities designated as financial assets at FVPL are based on their quoted prices as at December 31, 2022 and 2021. The fair value of the UITF has been determined based on the net asset values as of reporting date, based on the nature and level of adjustments needed to be made to the NAV and the level of trading in the money market UITF.

#### Fair Value Hierarchy

The Group uses the following hierarchy for determining and disclosing the fair value of the financial instruments by valuation technique:

Quoted FVOCI financial assets amounting to ₱124.16 million and ₱144.26 million as of December 31, 2022 and 2021, respectively, were classified under Level 1. In 2021, investment in Cyber Bay shares were reclassified from Level 1 to Level 3 due to the suspension of trading of these shares.

FVPL amounting to ₱4.62 million and ₱4.80 million as of December 31, 2022, and 2021, respectively were classified under Level 1.

The fair value disclosure of receivables, long-term debt, rental and other deposits and refundable deposits as of December 31, 2022, and 2021, were classified under Level 3.

There have been no reclassifications from Level 1 to Level 2 categories in 2022 and 2021.



#### Financial Risk Management Objectives, Policies and Capital Management

The Group has various financial instruments such as cash and cash equivalents, receivables, amounts owed by/to related parties, financial assets at FVOCI, FVPL investments, deposits under other noncurrent assets, accounts payable and accrued expenses, rental and other deposits, long term debt and subscriptions payable. The main purpose of these financial instruments is to raise funds and maintain continuity of funding and financial flexibility for the Group. The Group has other financial liabilities such as accounts payable and accrued expenses and rental and other deposits, which arise directly from its operations.

The main risks from the use of financial instruments are liquidity risk, credit risk and equity price risk. The Group's BOD reviews and approves policies for managing these risks as summarized below.

#### Liauidity Risk

Liquidity risk arises when there is a shortage of funds and the Group as a consequence could not meet its maturing obligations.

In the management of liquidity, the Group monitors and maintains a level of cash and cash equivalents deemed adequate by the management to finance the Group's operations and mitigate the effects of fluctuations in cash flows.

The tables below summarize the maturity profile of the Group's financial liabilities as at December 31, 2022 and 2021 based on contractual undiscounted payments:

#### **December 31, 2022**

_	On demand	Less than 3 months	3 to 6 months	6 to 12 months	Over 1 year	Total
			(In Thousa	ands)		_
Accounts payable and accrued			•	,		
expenses	₽1,524,664	₽123,350	₽28,585	₽_	₽_	₽1,676,599
Lease liabilities	· · · -	_	_	597,711	1,134,842	1,732,553
Subscription payable	481,675	_	_	· -	-	481,675
Rental and other deposits	521,408	20,544	9,804	45,955	298,342	896,053
Nontrade payable – noncurrent					1,072,951	1,072,951
Long-term debt and interest						
payable	6,338	18,968	19,179	38,778	2,951,616	3,034,879
Amounts owed to related parties	2,559,410	· <del>-</del>	· <del>-</del>	· <del>-</del>	· · · -	2,559,410
<u> </u>	₽5,093,495	₱162,862	₽57,568	₽682,444	₽5,457,751	₽11,454,120

#### December 31, 2021

	On demand	Less than 3 months	3 to 6 months	6 to 12 months	Over 1 year	Total
			(In Thous	sands)	•	
Accounts payable and accrued			·	ŕ		
expenses	₽1,106,517	₽85,922	₽-	₽122,997	₽95,673	₽1,411,109
Lease liabilities	_	-	_	221,072	1,549,509	1,770,581
Subscription payable	481,675	-	_	_	_	481,675
Rental and other deposits	280,927	19,151	22,089	47,876	351,907	721,950
Nontrade payable – noncurrent					260,371	260,371
Long term debt and interest						
payable	6,205	15,955	16,132	32,619	2,536,418	2,607,329
Amounts owed to related parties	1,594,424	-	-	-	-	1,594,424
	₽3,469,748	₽121,028	₽38,221	₽424,564	₽4,793,878	₽8,847,439

## Credit Risk

Credit risk is the risk that a counterparty will not meet its obligations under a financial instrument or customer contract, leading to a financial loss. The Group is exposed to credit risk from its operating activities (primarily trade receivables) and from its financing activities, including deposits with banks and financial institutions and other financial instruments.



#### Trade debtors – real estate receivables

For real estate receivables, exposure to credit risk is not significant given that title of the real estate property is only transferred to the customer if the consideration had been fully paid. In case of default, after enforcement activities, the Group has the right to cancel the sale and enter into another contract to sell to another customer after certain proceedings (e.g. grace period, referral to legal, cancellation process, reimbursement of previous payments) had been completed. Applying the expected credit risk model did not result in the recognition of an impairment loss for real estate receivables in 2022 and 2021.

#### Trade debtors - retail electricity

An impairment analysis is performed at each reporting date using a provision matrix to measure expected credit losses. The provision rates are based on days past due for groupings of various customer segments with similar loss pattern. The calculation reflects the probability-weighted outcome and reasonable and supportable information that is available at the reporting date about past events, current conditions and forecasts of future economic conditions.

Applying the expected credit risk model did not result in the recognition of an impairment loss for trade debtors – retail electricity in 2022 and 2021.

#### Trade debtors – receivable from tenants

Credit risk arising from receivables from tenants of leasing properties is primarily managed through a tenant selection process. Prospective tenants are evaluated on the basis of payment track record and other credit information. In accordance with the provisions of the lease contracts, the lessees are required to deposit with the Group security deposits and advance rentals which helps reduce the Group's credit risk exposure in case of defaults by the tenants. The security deposits are considered in the calculation of impairment as recoveries. For existing tenants, the Group has put in place a monitoring and follow-up system. These are aged and analyzed on a continuous basis to minimize credit risk associated with these receivables. Regular meetings with tenants are also undertaken for further assessment of paying capacity.

Set out below is the information about the credit risk exposure of the Group's trade debtors - receivables from tenants using a provision matrix excluding rental accruals:

			2022		
		More than 30	More than 60	More than 90	
	Current	days	days	days	Total
		(In Th	ousands, except	for %)	
Expected credit loss rate	1.10%	4.31%	6.50%	27.06%	9.74%
Total gross carrying amount	₽118,624	₽47,772	₽34,427	₱342,029	₽541,741
Expected credit losses	1,774	6,969	10,522	59,666	78,931
			2021		
		More than 30	More than 60	More than 90	
	Current	days	days	days	Total
	(In Thousands, except for %)				
Expected credit loss rate Total gross carrying amount Expected credit losses	10.32% ₽53,784 5,552	20.57% ₱35,680 7,339	49.16% ₽18,850 9,267	15.82% ₽515,800 79,516	16.64% ₽624,114 101,674

Generally, "Trade debtors" under "Receivables" receivables are written-off if past due for more than one year and are not subject to enforcement activity.

#### Cash in banks and cash equivalents

Credit risk from balances with banks and financial institutions and related parties is managed by the Group's treasury department in accordance with the Group's policy. Investments of surplus funds are made only with approved counterparties and within credit limits assigned to each counterparty. Counterparty credit limits are reviewed by the Group's Board of Directors on an annual basis and may



be updated throughout the year subject to approval of the Group's Finance Committee. The limits are set to minimize the concentration of risks and therefore mitigate financial loss through a counterparty's potential failure to make payments.

#### Financial assets at FVOCI – quoted debt securities

The Group's debt instruments at fair value through OCI comprise solely of government securities. The Group considers a debt investment security to have low credit risk when its credit risk rating is equivalent to the globally understood definition of 'investment grade' and, therefore, are considered to be low credit risk investments. It is the Group's policy to measure ECLs on such instruments on a 12-month basis. Applying the expected credit risk model did not result in the recognition of an impairment loss in 2022 and 2021.

### Insurance receivables, non-trade and other receivables

Credit risk exposure in respect of all other counterparties is managed by setting standard business terms that are required to be met by all counterparties. An impairment analysis is performed at each reporting date to consider when internal or external information indicates that the Group is unlikely to receive the outstanding contractual amounts in full. These receivables are written off when there is no reasonable expectation of recovering the contractual cash flows. Applying the expected credit risk model resulted in the recognition of an impairment loss amounting to nil and \$\mathbb{P}20.46\$ million in 2022 and 2021, respectively. Total write offs amounted to \$\mathbb{P}22.74\$ million and \$\mathbb{P}14.00\$ million in 2022 and 2021, respectively (see Note 5).

The Group's maximum exposure to credit risk as of December 31, 2022 and 2021 is equal to the carrying values of its financial assets, except for "Trade debtors" under "Receivables" in the statements of financial position. The details follow:

	2022					
				Financial		
		Fair value		effect of		
		of collateral		collateral or		
	Gross maximum	or credit		credit		
	exposure	enhancement	Net exposure	enhancement		
	-	(In Thou	ısands)			
Cash in banks and equivalents	₽450,330	₽12,254	₽438,076	₽12,254		
Trade debtors	·	·	•	·		
Land sales	3,239,104	3,651,213	_	3,239,104		
Retail electricity	21,333	128,493	_	21,333		
Receivables from tenants	494,246	213,878	280,368	213,878		
Nontrade receivables	92,758	· <b>-</b>	92,758	· <b>-</b>		
Others	384,704	_	384,704	_		
Financial assets at FVOCI – quoted debt						
securities	124,158	_	124,158	-		
	₽4,806,633	₽ 4,511,102	₽1,039,696	₽3,766,937		

	2021					
				Financial		
		Fair value		effect of		
		of collateral		collateral or		
	Gross maximum	or credit		credit		
	exposure	enhancement	Net exposure	enhancement		
	(In Thousands)					
Cash in banks	₽80,983	₽12,869	₽68,114	₽12,869		
Trade debtors						
Land sales	1,405,980	2,052,859	-	1,405,980		
Retail electricity	123,041	119,124	3,917	119,124		
Receivables from tenants	522,440	351,536	170,904	351,536		
Nontrade receivables	120,484	-	120,484	_		
Others	110,657	-	110,657	_		
Financial assets at FVOCI – quoted debt				_		
securities	94,691	-	94,691			
	₽2,458,276	₽2,536,388	₽568,767	₽1,889,509		

As at December 31, 2022, the COVID-19 outbreak has no significant impact to the Group's credit risk.



#### 33. Notes to Statements of Cash Flows

Changes in the Group's liabilities arising from financing activities follow:

	January 1,		Non-cash	December 31,	
	2022	Cash Flows	Changes	2022	
	(In Thousands)				
Amounts owed to related parties	₽1,594,424	<b>₽</b> 1,668,002	₽ 412,743	₽ 3,675,169	
Long-term debt	1,965,297	496,250	1,613	2,463,160	
Lease liabilities	1,770,581	(188,188)	150,160	1,732,553	
Total liabilities from financing activities	₽5,330,302	₽1,976,064	₽564,516	₽7,870,882	
				_	
	January 1,		Non-cash	December 31,	
	2021	Cash Flows	Changes	2021	
		(In Thousands)			
Amounts owed to related parties	₽2,674,433	(₱1,107,038)	₽27,029	₽1,594,424	
Long-term debt	_	1,965,150	147	1,965,297	
Lease liabilities	1,751,372	(132,200)	151,409	1,770,581	
Total liabilities from financing activities	₽4,425,805	₽725,912	₽178,585	₽5,330,302	
	January 1,		Non-cash	December 31,	
	2020	Cash Flows	Changes	2020	
		(In Thousands)			
Amounts owed to related parties	₽2,317,179	(₽34,976)	₽392,230	₽2,674,433	
Lease liabilities	1,733,450	(137,918)	155,840	1,751,372	
Total liabilities from financing activities	₽4,050,629	(₱172,894)	₽548,070	₽4,425,805	

In 2022, significant non-cash transactions of the Group and the Parent Company pertain to:

- The Group realized revaluation increment through depreciation and transferred to retained earnings amounting to ₱7.03 million (see Note 11).
- The Group recognized day 1 loss on long term nontrade payables amounting to ₱105.49 million (Note 15).
- The Group has unpaid investment property and property and equipment amounting to ₱1,228.77 million and ₱68.00 million, respectively (see Notes 11 and 12).
- The Group recognized day 1 loss on long term receivables amounting to ₱191.83 million (Note 5).

In 2021, significant non-cash transactions of the Group and the Parent Company pertain to:

- The Group recognized interest expense lodged under "interest expense" (see Note 24) from accretion of discount of long-term payable amounting to ₱23.44 million.
- The Group realized revaluation increment through depreciation and transferred to retained earnings amounting to ₱7.03 million (see Note 11).
- The Group recognized day 1 loss on long term nontrade payables amounting to ₱32.21 million (Note 15).
- The Group recognized day 1 loss on long term receivables amounting to ₱91.59 million (Note 5).



# AYALALAND LOGISTICS HOLDING CORP.

# INDEX TO THE SUPPLEMENTARY SCHEDULES

ANNEX A: Reconciliation of Retained Earnings Available for Dividend Declaration

ANNEX B: Map Showing the Relationships Between and Among the Company and its Ultimate Parent Company, Middle Parent, Subsidiaries or Co-subsidiaries, Associates, Wherever Located or Registered

ANNEX C: Supplementary Schedules Required by Annex 68-J

- Schedule A. Financial Assets
- Schedule B. Amounts Receivable from Directors, Officers, Employees, Related Parties, and Principal Stockholders (Other than Related Parties)
- Schedule C. Amounts Receivable from Related Parties which are Eliminated During the Consolidation of Financial Statements
- Schedule D. Long-term Debt
- Schedule E. Indebtedness to Related Parties
- Schedule F. Guarantees of Securities of Other Issuers
- Schedule G. Capital Stock

# **ANNEX A**

# **AYALALAND LOGISTICS HOLDING CORP.**

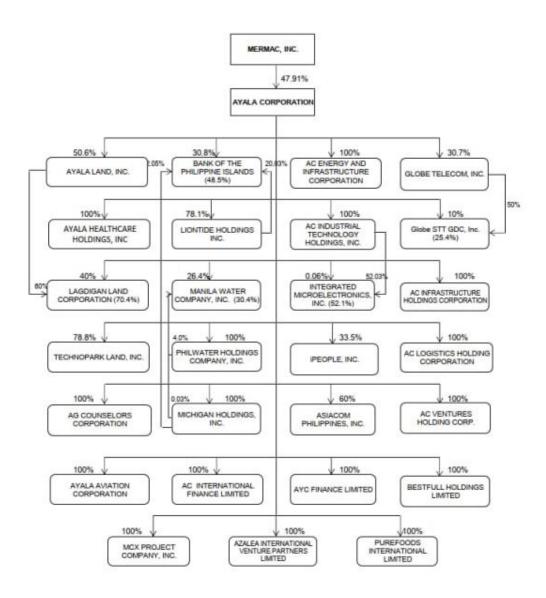
# Reconciliation of Retained Earnings Available for Dividend Declaration DECEMBER 31, 2022

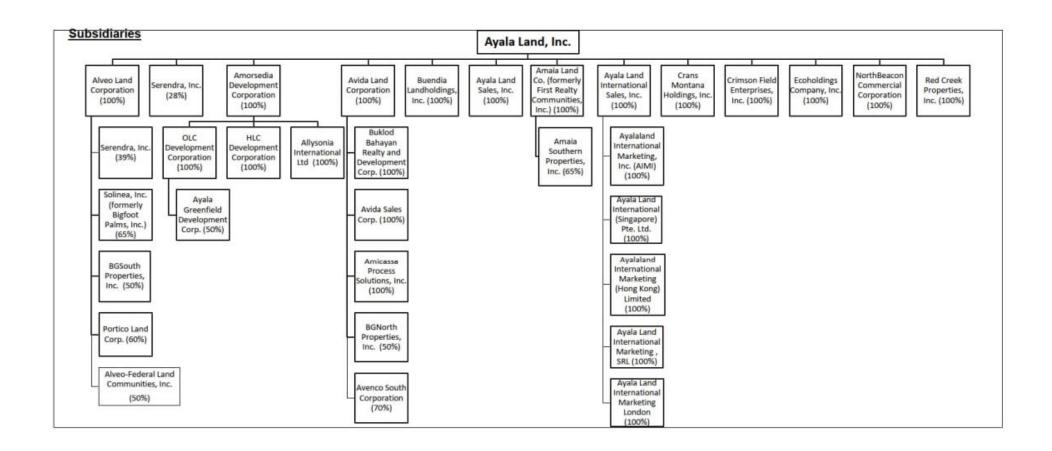
(In Thousands)

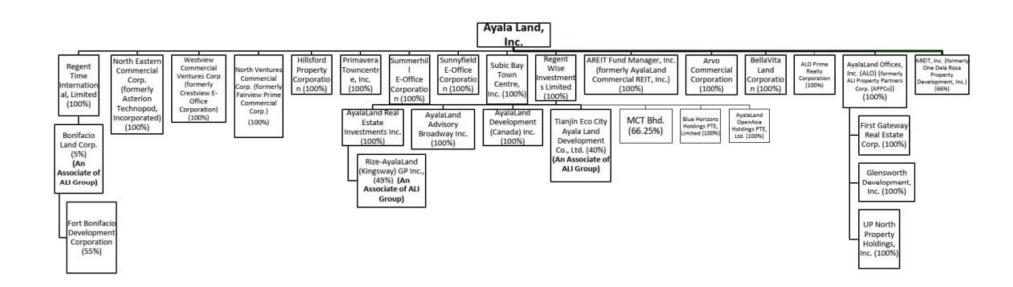
Unappropriated retained earnings, beginning Adjustment to beginning unappropriated retained earnings: Treasury shares		₽770,212
Unappropriated retained earnings, adjusted to available for dividend declaration, beginning		770,212
Net income actually earned/realized during the period: Net income during the period closed to retained earnings Less: Non actual/unrealized income net of tax Equity in net income of associate/joint venture	(45,456) - -	
Unrealized actuarial gain Fair value adjustment (M2M gains) Fair value adjustment of Investment Property resulting to gain	(220) —	
Adjustment due to deviation from PFRS/GAAP-gain Other unrealized gains or adjustments to the retained earnings as a result of certain transactions accounted for under the PFRS	_	
Deferred tax asset that reduced the amount of income tax expense Add: Non-actual losses Depreciation on revaluation increment (after tax)	-	
Adjustment due to deviation from PFRS/GAAP-loss Loss on fair value adjustment of investment property (after tax)	- -	
Unrealized foreign exchange loss – net (except those attributable to cash and cash equivalents)		(45,000)
Net income actually earned during the period Add (Less):		(45,236)
Dividend declarations during the period Appropriations of retained earnings during the period Reversals of appropriations Effects of prior period adjustments Treasury shares		- - - -
TOTAL RETAINED EARNINGS, END AVAILABLE FOR DIVIDEND DECLARATION		P724,975

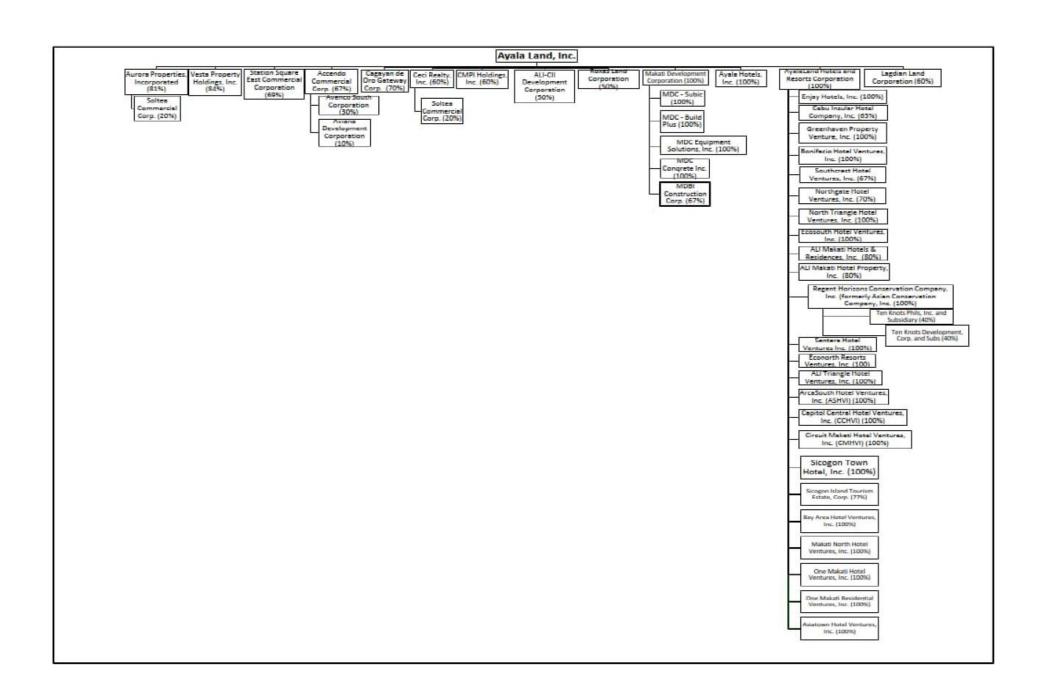
# AYALALAND LOGISTICS HOLDINGS CORP.

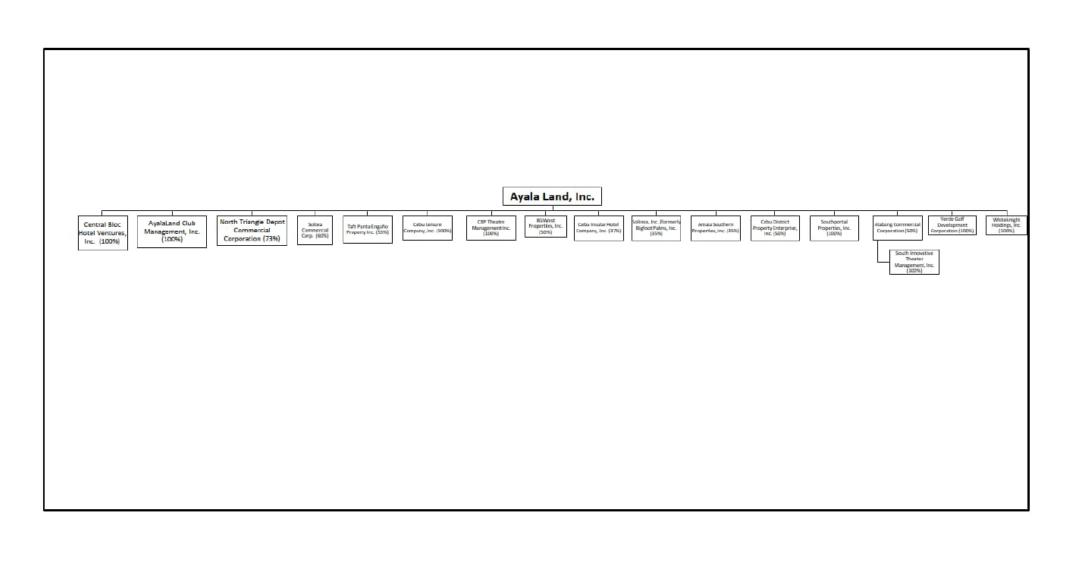
Map Showing the Relationships Between and Among the Company and its Ultimate Parent Company, Middle Parent, Subsidiaries or Cosubsidiaries, Associates, Wherever Located or Registered AS OF DECEMBER 31, 2022

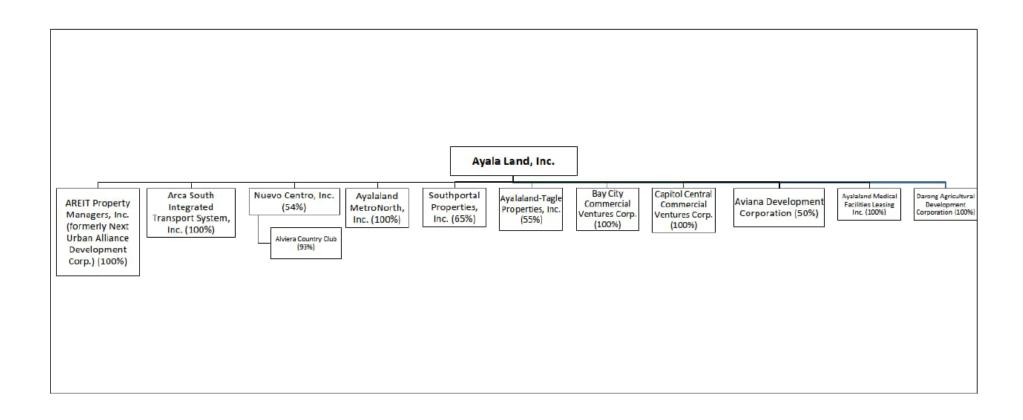




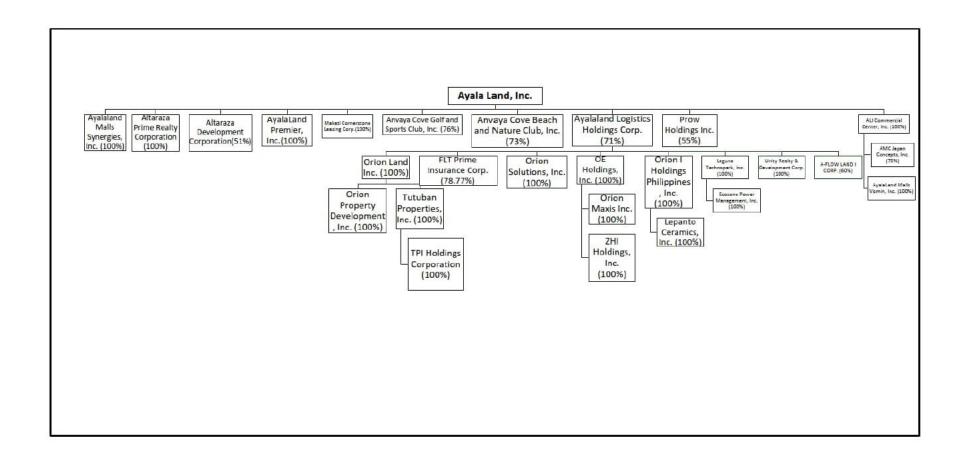




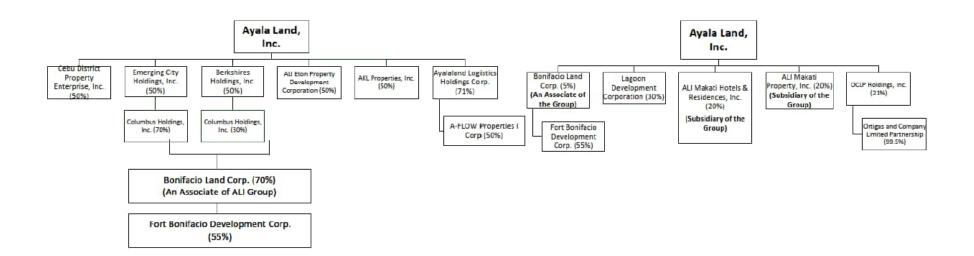


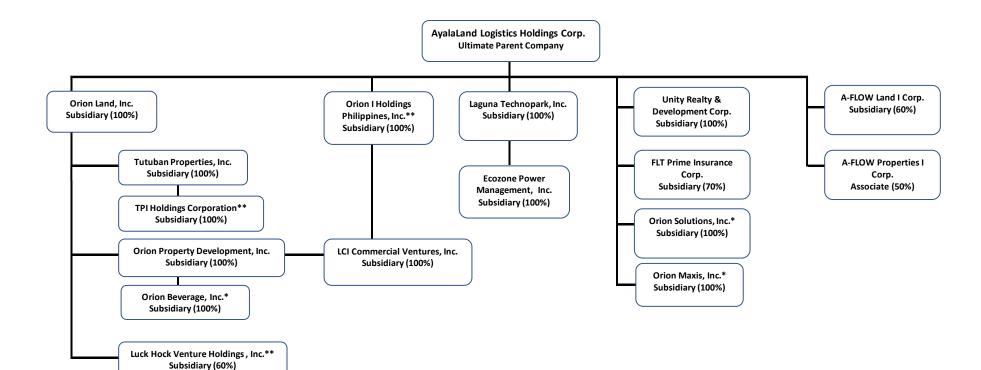


Retailers, Inc. (50%) (Joint Venture Entity of All group)



#### Direct Investments in Associates





<sup>\*</sup> Inactive

<sup>\*</sup> Inactive / with BIR Tax Clearance

# SCHEDULE OF FINANCIAL SOUNDNESS INDICATORS

**December 31, 2022** 

# FINANCIAL RATIOS PURSUANT TO SRC RULE 68, AS AMENDED

		(One Year)	(One Year)
	Formula	31-Dec-22	31-Dec-21
Return on assets	Net Income	0.04	0.04
	Average Assets		
Return on equity	Net Income	0.08	0.07
	Average Equity		
Gross profit margin	Gross profit	0.37	0.27
	Total Revenues		
Net profit margin	Net income	0.24	0.18
	Sales revenue		
Cost to income ratio	Cost and expenses	0.67	0.78
	Revenues		
Current ratio	Current Assets	1.33	1.91
	Current Liabilities		
Quick ratio	Current Assets less Inventory	0.66	0.98
	Current Liabilities		
	After tax net profit(loss) +		
Solvency ratio	Depreciation	0.12	0.14
	Long Term Liabilities + Short Term		
	Liabilities		
Asset to equity ratio	Total Assets	1.94	1.70
	Equity		
Debt to equity ratio	Total Liability	0.94	0.70
	Equity		
Interest rate coverage ratio	EBITDA	6.08	6.40
	Interest expense		
Gross Profit Margin	Sales - COGS or COS	0.37	0.27
-	Sales		
Price/Earnings Ratio	Price Per Share	18.44	53.95
-	Earnings Per Common Share		

# ANNEX C - Supplementary Schedules required by Annex 68-J AYALALAND LOGISTICS HOLDING CORP.

SCHEDULE A - FINANCIAL ASSETS AS AT DECEMBER 31, 2022

AMOUNTS IN THOUSANDS (Except for Number of Shares)

Name of lawing Fuelth, and Association of Fuel laws	Number of Shares or Principal	Amount shown in the Statement of Financial	Income Received and
Name of Issuing Entity and Association of Each Issue	Amounts of Bonds and Notes	Position	Accrued
A. CASH IN BANK AND CASH EQUIVALENTS			
SAVINGS/CURRENT ACCOUNT (PESO) BDO Unibank, Inc.		6,255	2
Bank of the Philippine Islands		407,585	710
Development Bank of the Philippines		407,383	/10
Metropolitan Bank and Trust Company		164	
Rizal Commercial Banking Corp.		5,391	
United Coconut Planters Bank		13,661	_
Sub-total		433,056	714
SAVINGS/CURRENT ACCOUNT (FCDU)			
Bank of the Philippine Islands		6,083	
BDO Unibank, Inc.		51	
		6,134	
		439,190	671
B. SHORT TERM INVESTMENTS			
Security Bank Philippines		11,139	
Security Bank i imppines		11,133	
		11,139	
C. INVESTMENT IN BONDS AND OTHER SECURITIES			
Available for sale investments:			
Listed equity securities	50	2	
Asia United Bank	50	2	
Cyber Bay Corporation Philippine Long Distance Telephone Company	500	90	
Top Frontier Holdings, Inc.	4,200	536	
Canlubang Golf & Country Club	4,200	-	
Makati (Sports) Club, Inc.	_	_	
Philippine Central Depository, Inc.	5,000	500	
Sta. Elena Golf Club-A	3	18,400	
Alviera Country Club (Class C)	1	630	
Alabang Country Club	1	7,100	
Zeus Holdings, Inc.	1,175,600	1,176	
MERALCO	59,837	18,934	
PLDT	419,688	4,199	
	1,664,880	51,567	
Quoted debt securities			
Ayala Corporation	5,000	4,155	
AMALGAMATED 7-57	-	-	
AMALGAMATED-RTB 10-04	-	4,352	16
CHINABANK- RTB 10-04	-	8,705	32
FIRST METRO 20-17	-	14,959	1,07
FIRST METRO-RTB 10-04	-	9,575	35
Rizal Commercial Banking Corp RTB 10-60	-	7,012	29
Rizal Commercial Banking Corp RTB 7-51	-	-	
Rizal Commercial Banking Corp.	-	8,705	32
Rizal Commercial Banking Corp RTB 10-04	-	-	13
SECURITY BANK 20-13	-	1,303	8
Retail Treasury Bond		-	
BDO Unibank, Inc. UITF	13,000,000	13,825	2.70
TOTAL INVESTMENTS IN DONOS & OTHER SECURITIES	13,005,000	72,591	2,76° <b>2,76</b> °
TOTAL INVESTMENTS IN BONDS & OTHER SECURITIES	1	124,158	2,7

# AYALALAND LOGISTICS HOLDINGS CORP. AND SUBSIDIARIES SCHEDULE B - AMOUNTS RECEIVABLE FROM DIRECTORS, OFFICERS, EMPLOYEES, RELATED PARTIES AND PRINCIPAL STOCKHOLDERS (OTHER THAN RELATED PARTIES) As of December 31, 2022

AMOUNTS IN THOUSANDS

			Dedu	ctions			
	Balance at						
	Beginning		Amounts	Amounts			Balance at
Account Type	period	Additions	Collected	Written off	Current	Not Current	End Period
Advances to employees for company expenses	349	308	31		500	126	626
Salary loan	73	182	-	-	182	73	255
Car loan	829	-	48	-	-	781	781
Others	3,174	691	21	-	721	3,123	3,844
	4,425	1,181	100	-	1,403	4,103	5,506

# AYALALAND LOGISTICS HOLDINGS CORP. AND SUBSIDIARIES SCHEDULE C - AMOUNTS RECEIVABLE FROM RELATED PARTIES WHICH ARE ELIMINATED DURING THE CONSOLIDATION OF FINANCIAL STATEMENTS As of December 31, 2022 AMOUNTS IN THOUSANDS

	Balance at						
	Beginning		Amounts	Accounts			Balance at
Name and Designation of Debtor	period	Additions	Collected	Written off*	Current	Not Current	end period
Orion I Holdings Philippines, Inc./Subsidiary	199,153	_	-	-	ı	199,153	199,153
Lepanto Ceramics, Inc./Subsidiary	_	867	-	-	867	ı	867
FLT Prime Insurance Corporation/Subsidiary	190	17	-	-	207	ı	207
Tutuban Properties, Inc./Subsidiary	73,572	29,810	(88,900)	_	14,482	-	14,482
Unity Realty & Development							
Corporation/Subsidiary	33,289	22,918	(6,068)	_	50,139	_	50,139
Orion Land Inc./Subsidiary	6,084	4,840	(5,837)	-	5,087	-	5,087
Laguna Technopark, Inc./Subsidiary	6,322	7,364	(8,983)		4,703		4,703
A Flow Land I Corp/Subsidiary	_	82,506	-	_	82,506		82,506
	318,610	148,322	(109,788)	_	157,991	199,153	357,144

<sup>\*</sup> The amounts receivable from OE Holdings, Inc. (OEHI) and Orion Maxis Inc. (OMI) are no longer recoverable since OEHI has been dissolved and OMI is for dissolution/liquidation.

# AYALALAND LOGISTICS HOLDINGS CORP. AND SUBSIDIARIES SCHEDULE D - LONG-TERM DEBT As of December 31, 2022 AMOUNTS IN THOUSANDS

Title of Issue and type of obligation	Amount authorized by indenture	Amount shown under the caption "Current Portion of long-term debt" in related balance sheet	Amount shown under the caption "Long- Term Debt" in related balance sheet
Term Loan	2,480,000	_	2,463,160

AYALALAND LOGISTICS HOLDINGS CORP. AND SUBSIDIARIES

SCHEDULE E - INDEBTEDNESS TO RELATED PARTIES (LONG TERM LOANS FROM RELATED COMPANIES)

As of December 31, 2022

AMOUNTS IN THOUSANDS

Name of Related Party	Balance at beginning of period	Balance at end of period
NOT APPLICABLE		

AYALALAND LOGISTICS HOLDINGS CORP. AND SUBSIDIARIES SCHEDULE F - GUARANTEES OF SECURITIES OF OTHER ISSUERS As of December 31, 2022
AMOUNTS IN THOUSANDS

Name of issuing entity of securities guaranteed by the company for which this statement is filed	Title of issue of each class of securities guaranteed	Total amount guaranteed and outstanding	Amount owed by person for which statement is filed	Nature of guarantee
	NOT APP	LICABLE		

# AYALALAND LOGISTICS HOLDINGS CORP. AND SUBSIDIARIES SCHEDULE G - CAPITAL STOCK As of December 31, 2022

Title of Issue	Number of Shares authorized	Number of shares issued and outstanding as shown under related balance sheet caption	Number of shares reserved for options, warrants, conversion and other rights	Number of shares held by related parties*	Number of shares held Directors, officers and employees**	Number of shares held by Others
COMMON SHARES	7,500,000,000					
ISSUED		6,158,660,192		4,467,752,834	73,233,659	
SUBSCRIBED		142,931,795		49,444,216		
	·	6,301,591,987		4,517,197,050	73,233,659	`

# **ALLHC Maala, Shaine Ann N.**

From: ALLHC Castro, Maida B.

Sent: Friday, 14 April 2023 10:02 pm

To: ALLHC Maala, Shaine Ann N.

**Cc:** Montojo, Francis

**Subject:** Fwd: Your BIR AFS eSubmission uploads were received

#### Get Outlook for iOS

From: eafs@bir.gov.ph <eafs@bir.gov.ph>
Sent: Friday, April 14, 2023 10:00 PM

To: ALLHC Castro, Maida B. <castro.maida@ayalalandlogistics.com>

**Cc:** Montojo, Francis <montojo.francis@ayalaland.com.ph> **Subject:** Your BIR AFS eSubmission uploads were received

HI AYALALAND LOGISTICS HOLDINGS CORP.,

#### Valid files

- EAFS000804342RPTTY122022.pdf
- EAFS000804342TCRTY122022-01.pdf
- EAFS000804342AFSTY122022.pdf
- EAFS000804342ITRTY122022.pdf

#### **Invalid file**

<None>

Transaction Code: AFS-0-PW1VYSSN0657D9D5JNTQYS34Z04XR1YQXQ

Submission Date/Time: Apr 14, 2023 09:40 PM

Company TIN: 000-804-342

Please be reminded that you accepted the terms and conditions for the use of this portal and expressly agree, warrant and certify that:

- The submitted forms, documents and attachments are complete, truthful and correct based on the personal knowledge and the same are from authentic records;
- The submission is without prejudice to the right of the BIR to require additional document, if any, for completion and verification purposes;
- The hard copies of the documents submitted through this facility shall be submitted when required by the BIR in the event of audit/investigation and/or for any other legal purpose.

This is a system-generated e-mail. Please do not reply.

DISCLAIMER

This email and its attachments may be confidential and are intended solely for the use of the individual or entity to whom it is addressed.

If you are not the intended recipient of this email and its attachments, you must take no action based upon them, nor must you disseminate, distribute or copy this e-mail. Please contact the sender immediately if you believe you have received this email in error.

E-mail transmission cannot be guaranteed to be secure or error-free. The recipient should check this email and any attachments for the presence of viruses. The Bureau of Internal Revenue does not accept liability for any errors or omissions in the contents of this message which arise as a result of e-mail transmission.

CONFIDENTIALITY NOTICE: The information transmitted through this mail is intended solely for the person or entity to which it is addressed, and may contain confidential and/or privileged material. Any review, retransmission, disclosure, dissemination or other use of, or taking of any action in reliance upon, this information by persons or entities other than the intended recipient is prohibited. Please notify the sender, (castro.maida@ayalalandlogistics.com), immediately by e-mail if you have received this e-mail by mistake and delete this e-mail from your system.

Ayala Land, Inc. http://www.ayalaland.com.ph

# STATEMENT OF MANAGEMENT'S RESPONSIBILITY FOR FINANCIAL STATEMENTS

The management of **AYALALAND LOGISTICS HOLDINGS CORP.** is responsible for the preparation and fair presentation of the financial statements including the schedules attached therein for the years ended December 31, 2022 and 2021 in accordance with the prescribed financial reporting framework indicated therein, and for such internal control as management determines is necessary to enable the preparation of financial statements that are free from material misstatement, whether due to fraud or error.

In preparing the financial statements, management is responsible for assessing the Company's ability to continue as a going concern, disclosing, as applicable matters related to going concern and using the going concern basis of accounting unless management either intends to liquidate the Company or to cease operations, or has no realistic alternative but to do so.

The Board of Directors is responsible for overseeing the Company's financial reporting process.

The Board of Directors reviews and approves the financial statements including the schedules attached therein, and submits the same to the stockholders.

SyCip Gorres Velayo & Co., the independent auditors appointed by the stockholders, has audited the financial statements of the Company in accordance with Philippine Standards of Auditing, and in its report to the stockholders, has expressed its opinion on the fairness of presentation upon completion of such audit.

BERNARD VINCENT O. DY

Chairman, Board of Directors

JOSE EMMANUEL H. JALANDONI

President and Chief Executive Officer

Francis M. MONTOJO

Chief Finance Officer

SUBSCRIBED AND SWORN to before me this \_\_\_\_\_\_day of \_\_\_\_\_\_, at Makati City, affiants exhibited to me their passports as competent evidence of their identities, as follows:

Name Passp
Bernard Vincent O. Dy P709
Jose Emmanuel H. Jalandoni P698

Francis M. Montojo

Passport No. P7090533B

P6984078B P9901740B Date & Place of Issue

July 1, 2021 – DFA Manila June 15, 2021 – DFA Manila

May 4, 2022 – DFA NCR South

WITNESS MY HAND AND SEAL on the date and at the place first above writter

Doc. No. 60

Page No. \_\_\_\_,
Book No.

Series of 2023.

ATTY. GERVACIO B. ORTIZ JR.

Notary Public City of Makati Until December 31, 2024

IBP No. 05729-Lifetime Member MCLE Compliance No. VII-0022734

valid until April 14, 2025 Appointment No. M-39 (2023-2024)

PTR No. 9563522 Jan. 3, 2023/ Makati Makati City Roll No. 40091

101 Urban Ave. Campos Rueda Bldg. Brgy. Pio Del Pilar, Makati City

# STATEMENT OF MANAGEMENT'S RESPONSIBILITY FOR ANNUAL INCOME TAX RETURN

The Management of AyalaLand Logistics Holdings Corp. is responsible for all information and representations contained in the Annual Income Tax Return for the year ended 31 December 2022. Management is likewise responsible for all information and representations contained in the financial statements accompanying the Annual Income Tax Return covering the same reporting period. Furthermore, the Management is responsible for all information and representations contained in all the other tax returns filed for the reporting period, including, but not limited, to the value added tax and/or percentage tax returns, withholding tax returns, documentary stamp tax returns, and any and all other tax returns.

In this regard, the Management affirms that the attached audited financial statements for the year ended 31 December 2022 and the accompanying Annual Income Tax Return are in accordance with the books and records of AyalaLand Logistics Holdings Corp., complete and correct in all material respects. Management likewise affirms that:

- (a) the Annual Income Tax Return has been prepared in accordance with the provisions of the National Internal Revenue Code, as amended, and pertinent tax regulations and other issuances of the Department of Finance and the Bureau of Internal Revenue;
- (b) any disparity of figures in the submitted reports arising from the preparation of financial statements pursuant to financial accounting standards and the preparation of the income tax return pursuant to tax accounting rules has been reported as reconciling items and maintained in the company's books and records in accordance with the requirements of Revenue Regulations No.8-2007 and other relevant issuances;

(c) AyalaLand Logistics Holdings Corp. has filed all applicable tax returns, reports and statements required to be filed under Philippine tax laws for the reporting period, and all taxes and other impositions shown thereon to be due and payable have been paid for the reporting period, except those contested in good faith.

Signature:

BERNARD INCENT O. DY
Chairman, Board of Directors

Signature:

JOSE EMMANUEL H. JALANDONI President and Chief Executive Officer

Signature: Fromia A. A.A.

FRANCIS M. MONTOJO
Chief Finance Officer

# COVER SHEET

# for **AUDITED FINANCIAL STATEMENTS**

	SEC Registration Number																												
																			1	6	3	6	7	1					
						_																							
			N Y		AM		N	D		L	0	G	I	S	T	I	C	S		Н	0	L	D	I	N	G	S		
A	Y	A	L	A	L	A	11	ע		L	U	G	1	3	1	1	C	3		п	U	L	ע	1	11	G	3		
C	0	R	P	•																									
				l	l			l	l							<u>l</u>								<u>l</u>	l				
			OF				Street		angay						_		_			I _									
3	R	D		F	L	О	О	R		G	L	O	R	I	E	T	T	A		5		A	Y	A	L	A			
C	E	N	T	E	R	,		M	A	K	A	T	I		C	I	T	Y											
	ĺ		Form			l	1					Depa			uiring		eport					Se	conda I		ense	Туре	, If A	oplica	ble
		A	A	P	F	S	]						C	R	M	D								N	/	A			
										СО	M P	AI	Υ	IN	IFC	R	M A	TI	0 1	1									
		Со	mpan	y's E	mail <i>F</i>	Addre	SS					Cor	mpan	y's Te	elepho	ne N	umbe	r		_				Mobil	e Nur	nber			
<u>C</u>	orpo	rate	@ay	alal	andl	ogis	tics	.com	1			(	(632	2) 8	884	-11(	06							N	lon	e			
			No. c	of Sto	ckhol	ders						An	nual I	Meeti	ng (M	onth /	Dav	)					Fisca	ıl Yea	ır (Mo	nth / I	Dav)		
				72	27										1/19		,	,							2/3		- ,,		
										_										L									
								Th	- dos						N I						ion								
		Nam	e of C	:onta	ct Pei	rson		111	e des	ignat	eu co		mail A			e an c	Jilice	ו וו וו		rporat Γeleph		dumh	er/s			Moh	ile Nı	ımber	
	]		ncis						1	mon	tojo.					d.co	m.pl	h		32)				Ó	(6	3) 91			
									L										È						<u></u>				
										C	ON	TAC	T P	ERS	SON	's A	DDI	RES	S										
	3/F Glorietta 5, Ayala Center, Brgy. San Lorenzo, City of Makati, NCR, Fourth District																												

- NOTE 1 In case of death, resignation or cessation of office of the officer designated as contact person, such incident shall be reported to the Commission within thirty (30) calendar days from the occurrence thereof with information and complete contact details of the new contact person designated.

  2 All Boxes must be properly and completely filled-up. Failure to do so shall cause the delay in updating the corporation's records with the Commission and/or non-receipt of Notice of Deficiencies. Further, non-receipt of Notice of Deficiencies shall not excuse the corporation from liability for its deficiencies.





SyCip Gorres Velayo & Co. 6760 Ayala Avenue 1226 Makati City Philippines Tel: (632) 8891 0307 Fax: (632) 8819 0872 ey.com/ph

#### INDEPENDENT AUDITOR'S REPORT

The Stockholders and the Board of Directors AyalaLand Logistics Holdings Corp. 3rd Floor Glorietta 5, Ayala Center, Makati City

#### **Opinion**

We have audited the financial statements of AyalaLand Logistics Holdings Corp., which comprise the statements of financial position as at December 31, 2022 and 2021, and the statements of income, statements of comprehensive income, statements of changes in equity and statements of cash flows for the years ended December 31, 2022 and 2021, and notes to the financial statements, including a summary of significant accounting policies.

In our opinion, the accompanying financial statements present fairly, in all material respects, the financial position as at December 31, 2022 and 2021, and its financial performance and its cash flows for the years ended December 31, 2022 and 2021 in accordance with Philippine Financial Reporting Standards (PFRSs), ), as modified by the application of the financial reporting reliefs issued and approved by the Securities and Exchange Commission (SEC), as described in Note 2 to the financial statements.

# **Basis for Opinion**

We conducted our audits in accordance with Philippine Standards on Auditing (PSAs). Our responsibilities under those standards are further described in the *Auditor's Responsibilities for the Audit of the Financial Statements* section of our report. We are independent of the Company in accordance with the Code of Ethics for Professional Accountants in the Philippines (Code of Ethics) together with the ethical requirements that are relevant to our audit of the financial statements in the Philippines, and we have fulfilled our other ethical responsibilities in accordance with these requirements and the Code of Ethics. We believe that the audit evidence we have obtained is sufficient and appropriate to provide a basis for our opinion.

# Responsibilities of Management and Those Charged with Governance for the Parent Company Financial Statements

Management is responsible for the preparation and fair presentation of the financial statements in accordance with PFRSs, as modified by the application of financial reporting reliefs issued and approved by the SEC, as described in Note 2 to the financial statements, and for such internal control as management determines is necessary to enable the preparation of financial statements that are free from material misstatement, whether due to fraud or error.





In preparing the financial statements, management is responsible for assessing the Parent Company's ability to continue as a going concern, disclosing, as applicable, matters related to going concern and using the going concern basis of accounting, unless management either intends to liquidate the Parent Company or to cease operations, or has no realistic alternative but to do so.

Those charged with governance are responsible for overseeing the Parent Company's financial reporting process.

# Auditor's Responsibilities for the Audit of the Financial Statements

Our objectives are to obtain reasonable assurance about whether the financial statements as a whole are free from material misstatement, whether due to fraud or error, and to issue an auditor's report that includes our opinion. Reasonable assurance is a high level of assurance, but is not a guarantee that an audit conducted in accordance with PSAs will always detect a material misstatement when it exists.

Misstatements can arise from fraud or error and are considered material if, individually or in the aggregate, they could reasonably be expected to influence the economic decisions of users taken on the basis of these financial statements.

As part of an audit in accordance with PSAs, we exercise professional judgment and maintain professional skepticism throughout the audit. We also:

- Identify and assess the risks of material misstatement of the financial statements, whether due to fraud or error, design and perform audit procedures responsive to those risks, and obtain audit evidence that is sufficient and appropriate to provide a basis for our opinion. The risk of not detecting a material misstatement resulting from fraud is higher than for one resulting from error, as fraud may involve collusion, forgery, intentional omissions, misrepresentations, or the override of internal control.
- Obtain an understanding of internal control relevant to the audit in order to design audit procedures that are appropriate in the circumstances, but not for the purpose of expressing an opinion on the effectiveness of the Parent Company's internal control.
- Evaluate the appropriateness of accounting policies used and the reasonableness of accounting estimates and related disclosures made by management.
- Conclude on the appropriateness of management's use of the going concern basis of accounting and, based on the audit evidence obtained, whether a material uncertainty exists related to events or conditions that may cast significant doubt on the Parent Company's ability to continue as a going concern. If we conclude that a material uncertainty exists, we are required to draw attention in our auditor's report to the related disclosures in the financial statements or, if such disclosures are inadequate, to modify our opinion. Our conclusions are based on the audit evidence obtained up to the date of our auditor's report. However, future events or conditions may cause the Parent Company to cease to continue as a going concern.
- Evaluate the overall presentation, structure and content of the financial statements, including the disclosures, and whether the financial statements represent the underlying transactions and events in accordance with PFRSs, as modified by the application of financial reporting reliefs issued and approved by the SEC, as described in Note 2 to the financial statements.





We communicate with those charged with governance regarding, among other matters, the planned scope and timing of the audit and significant audit findings, including any significant deficiencies in internal control that we identify during our audit.

We also provide those charged with governance with a statement that we have complied with relevant ethical requirements regarding independence, and to communicate with them all relationships and other matters that may reasonably be thought to bear on our independence, and where applicable, related safeguards.

### Report on the Supplementary Information Required under Revenue Regulations 15-2010

Our audits were conducted for the purpose of forming an opinion on the basic parent company financial statements taken as a whole. The supplementary information required under Revenue Regulations 15-2010 in Note 25 to the parent company financial statements is presented for purposes of filing with the Bureau of Internal Revenue and is not a required part of the basic parent company financial statements. Such information is the responsibility of the management of Prime Orion Philippines, Inc. The information has been subjected to the auditing procedures applied in our audit of the basic parent company financial statements. In our opinion, the information is fairly stated, in all material respects, in relation to the basic parent company financial statements taken as a whole.

The engagement partner on the audit resulting in this independent auditor's report is Carlo Paolo V. Manalang

SYCIP GORRES VELAYO & CO.

Canto Parlo V. Manalang

Carlo Paolo V. Manalang

Partner

CPA Certificate No. 111947

Tax Identification No. 210-730-804

 $\rm BOA/PRC$  Reg. No. 0001, August 25, 2021, valid until April 15, 2024

SEC Partner Accreditation No. 111947-SEC (Group A)

Valid to cover audit of 2019 to 2023 financial statements of SEC covered institutions SEC Firm Accreditation No. 0001-SEC (Group A)

Valid to cover audit of 2021 to 2025 financial statements of SEC covered institutions BIR Accreditation No. 08-001998-127-2023, January 25, 2023, valid until January 24, 2026 PTR No. 9564656, January 3, 2023, Makati City

February 28, 2023



# PARENT COMPANY STATEMENTS OF FINANCIAL POSITION

	December 31			
	2022	2021		
ASSETS				
<b>Current Assets</b>				
Cash (Notes 4 and 23)	<b>₽27,317,889</b>	₽13,205,532		
Receivables (Notes 5 and 23)	775,669	200,710,160		
Financial assets at fair value through profit or loss				
(FVPL) (Notes 6 and 23)	2,390,000	2,610,000		
Amounts owed by related parties (Notes 15 and 23)	368,932,854	333,784,154		
Other current assets (Note 8)	79,861,839	67,344,568		
Total Current Assets	479,278,251	617,654,414		
Noncurrent Assets				
Investments in subsidiaries and joint ventures (Note 9)	14,861,719,434	14,319,346,315		
Financial assets at fair value through other comprehensive income				
(FVOCI) (Notes 7 and 23)	7,000,000	5,000,000		
Property and equipment (Note 10)	1,762,098	1,610,580		
Right-of-use asset (Note 20)	1,832,263	3,664,525		
Net pension assets (Note 18)	10,133,171	11,929,579		
Deferred tax asset - net (Note 19)	16,787,333	16,081,808		
Other noncurrent assets (Note 8)	13,467,390	1,263,506		
Total Noncurrent Assets	14,912,701,689	14,358,896,313		
TOTAL ASSETS	₽15,391,979,940	₽14,976,550,727		
LIABILITIES AND EQUITY				
Current Liabilities				
Accounts payable and accrued expenses (Notes 11 and 23)	<b>₽</b> 40,905,078	₽26,283,489		
Amounts owed to related parties (Notes 14, 23 and 24)	1,307,773,842	872,007,513		
Lease liabilities - current portion (Note 20)	1,874,308	1,804,477		
Total Current Liabilities	1,350,553,228	900,095,479		
Noncurrent Liabilities				
Long-term debt (Note 12)	1,281,418,599	1,280,420,690		
Subscriptions payable (Notes 15 and 23)	1,094,732,918	1,094,732,918		
Lease liabilities - net of current portion (Note 20)	_	1,874,309		
Other noncurrent liabilities	1,719,786	1,719,786		
Total Noncurrent Liabilities	2,377,871,303	2,378,747,703		
Total Liabilities	3,728,424,531	3,278,843,182		
Equity				
Capital stock (Note 13)	6,201,776,483	6,195,317,796		
Additional paid-in capital (Note 13)	5,881,572,097	5,877,181,728		
Unrealized valuation loss on financial assets at FVOCI (Note 7)	(1,134,164,639)	(1,136,164,639)		
Equity reserves (Note 22)	33,278,045	33,278,045		
Loss on remeasurement of retirement benefits liability (Note 18)	(42,203,968)	(42,117,202)		
Retained earnings	723,297,391	770,211,817		
Total Equity	11,663,555,409	11,697,707,545		
TOTAL LIABILITIES AND EQUITY	<b>₽15,391,979,940</b>	₽14,976,550,727		



# PARENT COMPANY STATEMENTS OF INCOME

	Years Ended December 31			
	2022	2021		
INCOME				
Dividend income (Notes 6 and 9)	₽-	₽660,000,000		
EXPENSES (Note 16)	92,513,387	69,198,488		
OTHER INCOME (CHARGES) - net				
Recoveries (Note 14)	81,499,061	57,133,613		
Interest expense on discount of long-term payables (Note 11)	, , <u> </u>	(23,436,455)		
Interest income from plan assets (Note 18)	610,795	95,932		
Loss on financial assets at FVPL (Note 6)	(220,000)	35,000		
Interest expense on lease liabilities (Note 20)	(102,623)	(169,854)		
Interest income (expense) (Notes 4, 12 and 14)	(41,533,707)	(31,732,750)		
Others - net	5,593,474	3,706,901		
	45,847,000	5,632,387		
INCOME (LOSS) BEFORE INCOME TAX	(46,666,387)	596,433,899		
PROVISION FOR (BENEFIT FROM)				
INCOME TAX (Note 19)	248,039	(24,386,861)		
NET INCOME (LOSS)	( <del>P</del> 46,914,426)	₽620,820,760		
Earnings (Loss) Per Share (Notes 13 and 21)	( <del>P</del> 0.008)	₽0.099		



# PARENT COMPANY STATEMENTS OF COMPREHENSIVE INCOME

	Years Ended December 31			
	2022	2021		
NET INCOME (LOSS)	( <del>P</del> 46,914,426)	₽620,820,760		
OTHER COMPREHENSIVE INCOME (LOSS)				
Other comprehensive loss not to be reclassified to profit or loss in subsequent periods:				
Unrealized valuation gain (loss) on financial assets at FVOCI				
(Note 7)	2,000,000	(458,073,463)		
Gain (loss) on remeasurement of retirement benefits liability				
(Note 18)	(86,766)	1,538,985		
	1,913,234	(456,534,478)		
TOTAL COMPREHENSIVE INCOME (LOSS)	( <del>P</del> 45,001,192)	₱164,286,282		



# PARENT COMPANY STATEMENTS OF CHANGES IN EQUITY

	Capital Stock (Note 13)	Additional Paid-in Capital (Note 13)	Equity Reserves (Note 22)	Unrealized Valuation Gain (Loss) on Financial Assets at FVOCI (Note 7)	Gain (Loss) on Remeasurement of Retirement Benefits Liability (Note 18)	Retained Earnings (Deficit)	Total
Balances at December 31, 2021 Net income Other comprehensive income	₽6,195,317,796 -	₽5,877,181,728 -	₽33,278,045 -	(₱1,136,164,639) -	( <del>P</del> 42,117,202) -	<del>P</del> 770,211,817 (46,914,426)	₱11,697,707,545 (46,914,426)
Gain on remeasurement of retirement benefit plan (Note 18) Unrealized valuation loss on financial assets at FVOCI	-	-	-	2.000,000	(86,766)	-	(86,766) 2,000,000
(Note 7) Total comprehensive income (loss)				2,000,000	(86,766)	(46,914,426)	(45,001,192)
Issuance of capital stock Collection of subscription receivable (Note 13)	6,458,687	4,390,369		2,000,000	(80,700)	(40,914,420)	10,849,056
Balances at December 31, 2022	₽6,201,776,483	₽5,881,572,097	₽33,278,045	( <del>P</del> 1,134,164,639)	( <del>P</del> 42,203,968)	₽723,297,391	₽11,663,555,409
Balances at December 31, 2020 Net income Other comprehensive income	₽6,184,834,534 -	₱ 5,868,642,545 -	₱36,740,081 _	( <del>P</del> 678,091,176) -	(₱43,656,187) _	₱149,391,057 620,820,760	₱11,517,860,854 620,820,760
Gain remeasurement of retirement benefit plan (Note 18) Unrealized valuation loss on financial assets at FVOCI	-	-	-	-	1,538,985	-	1,538,985
(Note 7)	_	_	_	(458,073,463)	_	_	(458,073,463)
Total comprehensive income (loss)	_	_	_	(458,073,463)	1,538,985	620,820,760	164,286,282
Issuance of capital stock Collection of subscription receivable (Note 13) Transfer of equity reserve due to ESOWN shares	10,483,262	5,077,147	-				15,560,409
subscription (Note 13)	_	3,462,036	(3,462,036)	_	_	_	_
Balances at December 31, 2021	₽6,195,317,796	₽5,877,181,728	₽33,278,045	(₱1,136,164,639)	( <del>P</del> 42,117,202)	₱770,211,817	₱11,697,707,545



# PARENT COMPANY STATEMENTS OF CASH FLOWS

	Years Ended December 31	
	2022	2021
CASH FLOWS FROM OPERATING ACTIVITIES		
Income (loss) before income tax	( <del>P</del> 46,666,387)	₽596,433,899
Adjustments for:	( , , , ,	, ,
Interest expense (Notes 12 and 16)	43,663,417	31,774,520
Interest expense on discount of purchase price payable (Note 11)	· -	23,436,455
Depreciation of right-of-use asset (Notes 15 and 20)	1,832,262	1,832,262
Net movement in retirement benefits liability (Note 18)	1,865,456	1,596,777
Depreciation and amortization (Notes 8, 10 and 16)	615,632	692,783
Interest expense on lease liability (Note 20)	102,623	169,854
Loss (gain) on financial assets at FVPL (Note 6)	220,000	(35,000)
Interest income (Notes 4 and 14)	(2,129,710)	(41,770)
Interest income from plan assets (Note 18)	(610,795)	(95,932)
Dividend income (Notes 6 and 9)		(660,000,000)
Operating income (loss) before working capital changes	(1,107,502)	(4,236,152)
Decrease (increase) in:		
Receivables	(65,509)	(20,800)
Other current assets	(12,517,271)	(6,642,103)
Increase (decrease) in accounts payable and accrued expenses	14,621,589	(479,249,080)
Net cash flows provided by (used in) operations	931,307	(490,148,135)
Dividend received (Notes 6 and 9)	200,000,000	792,500,000
Interest received	24,315	39,597
Income tax paid (Note 19)	(924,642)	(243,311)
Net cash flows provided by operating activities	200,030,980	302,148,151
CASH FLOWS FROM INVESTING ACTIVITIES		
Additions (deductions from) in amounts owed by related parties	(32,617,246)	(13,758,640)
Payments to amounts owed by related parties (Note 14)		(5,000,000)
Interest collected on amounts owed to related parties	_	13,525
Additions to investment in subsidiaries and joint ventures (Notes 9 and 24)	(542,373,119)	(200,448,653)
Additions to other noncurrent assets	(12,203,884)	_
Acquisition of property and equipment (Note 10)	(767,150)	(678,856)
Net cash flows used in investing activities	(587,961,399)	(219,872,624)
CASH FLOWS FROM FINANCING ACTIVITIES		
Collection of subscription receivable (Note 13)	10,849,056	15,560,409
Proceeds from loan availment (Note 12)	, , <u> </u>	1,290,000,000
Transaction cost on loan availment (Note 12)	_	(9,675,000)
Additions to (payments of):		
Amounts owed to related parties (Note 14)	435,256,731	(1,378,767,743)
Interest paid on amounts owed to related parties	· -	(3,546,184)
Interest paid to long term debt	(42,155,910)	
Principal portion of lease liabilities (Note 20)	(1,907,101)	(1,907,101)
Net cash flows provided by (used in) financing activities	402,042,776	(88,335,619)
NET INCREASE (DECREASE) IN CASH	14,112,357	(6,060,092)
CASH AT BEGINNING OF YEAR	13,205,532	19,265,624
CASH AT END OF YEAR (Note 4)	₽27,317,889	₽13,205,532



#### NOTES TO PARENT COMPANY FINANCIAL STATEMENTS

# 1. Corporate Information

AyalaLand Logistics Holdings Corp. (ALLHC; the Parent Company) was incorporated and registered with the Philippine Securities and Exchange Commission (SEC) on May 19, 1989 with a corporate life of 50 years. The Parent Company's primary purpose is to acquire by purchase, exchange, assign, donate or otherwise, and to hold, own and use, for investment or otherwise and to sell, assign, transfer, exchange, lease, let, develop, mortgage, pledge, traffic, deal in and with, and otherwise operate, enjoy and dispose of any and all properties of every kind and description and wherever situated, as and to the extent permitted by law, including but not limited to, buildings, tenements, warehouses, factories, edifices and structures and other improvements, and bonds, debentures, promissory notes, shares of capital stock, or other securities and obligations, created, negotiated or issued by any corporation, association, or other entity, domestic or foreign.

The Parent Company's registered office address is at 3<sup>rd</sup> Floor Glorietta 5, Ayala Center, Makati City. The Parent Company is a subsidiary of Ayala Land, Inc. (ALI). ALI's parent company is Ayala Corporation (AC). AC is 47.91%-owned by Mermac, Inc. and the rest by the public as of December 31, 2022. ALLHC, ALI and AC are publicly-listed companies incorporated in the Philippines.

The accompanying parent company financial statements as of and for the years ended December 31, 2022 and 2021 were approved by the Board of Directors (BOD) on February 28, 2023.

# 2. Summary of Significant Accounting and Financial Reporting Policies

#### Basis of Preparation

The financial statements have been prepared on a historical cost basis, except for the equity financial assets measured at fair value. The financial statements are presented in Philippine Peso, which is the parent company functional currency. All amounts are rounded to the nearest Peso, unless otherwise indicated.

# **Statement of Compliance**

The parent company financial statements has been prepared in compliance with Philippine Financial Reporting Standards (PFRSs) which include Philippine Financial Reporting Standards, Philippine Accounting Standards and Interpretations issued by the Philippine Interpretations Committee (PIC).

The Parent Company also prepares and issues consolidated financial statements for the same period as the parent company financial statements presented in compliance with PFRSs, and these are available for public use at the Parent Company's registered address as stated in Note 1.

# Changes in Accounting Policies and Disclosures

The accounting policies adopted are consistent with those of the previous financial year, except for the adoption of new standards effective as at January 1, 2022. The Group has not early adopted any standard, interpretation or amendment that has been issued but is not yet effective.

Unless otherwise indicated, adoption of these new standards did not have an impact on the consolidated financial statements of the Group.



• Amendments to PFRS 3, Reference to the Conceptual Framework

The amendments are intended to replace a reference to the Framework for the Preparation and Presentation of Financial Statements, issued in 1989, with a reference to the Conceptual Framework for Financial Reporting issued in March 2018 without significantly changing its requirements. The amendments added an exception to the recognition principle of PFRS 3, *Business Combinations* to avoid the issue of potential 'day 2' gains or losses arising for liabilities and contingent liabilities that would be within the scope of PAS 37, *Provisions, Contingent Liabilities and Contingent Assets* or Philippine-IFRIC 21, *Levies*, if incurred separately.

At the same time, the amendments add a new paragraph to PFRS 3 to clarify that contingent assets do not qualify for recognition at the acquisition date.

• Amendments to PAS 16, Property, Plant and Equipment: Proceeds before Intended Use

The amendments prohibit entities deducting from the cost of an item of property, plant and equipment, any proceeds from selling items produced while bringing that asset to the location and condition necessary for it to be capable of operating in the manner intended by management. Instead, an entity recognizes the proceeds from selling such items, and the costs of producing those items, in profit or loss.

• Amendments to PAS 37, Onerous Contracts – Costs of Fulfilling a Contract

The amendments specify which costs an entity needs to include when assessing whether a contract is onerous or loss-making. The amendments apply a "directly related cost approach". The costs that relate directly to a contract to provide goods or services include both incremental costs and an allocation of costs directly related to contract activities. General and administrative costs do not relate directly to a contract and are excluded unless they are explicitly chargeable to the counterparty under the contract.

- Annual Improvements to PFRSs 2018-2020 Cycle
  - Amendments to PFRS 1, First-time Adoption of Philippines Financial Reporting Standards, Subsidiary as a first-time adopter

The amendment permits a subsidiary that elects to apply paragraph D16(a) of PFRS 1 to measure cumulative translation differences using the amounts reported in the parent's consolidated financial statements, based on the parent's date of transition to PFRS, if no adjustments were made for consolidation procedures and for the effects of the business combination in which the parent acquired the subsidiary. This amendment is also applied to an associate or joint venture that elects to apply paragraph D16(a) of PFRS 1.

 Amendments to PFRS 9, Financial Instruments, Fees in the '10 per cent' test for derecognition of financial liabilities

The amendment clarifies the fees that an entity includes when assessing whether the terms of a new or modified financial liability are substantially different from the terms of the original financial liability. These fees include only those paid or received between the borrower and the lender, including fees paid or received by either the borrower or lender on the other's behalf.



o Amendments to PAS 41, Agriculture, Taxation in fair value measurements

The amendment removes the requirement in paragraph 22 of PAS 41 that entities exclude cash flows for taxation when measuring the fair value of assets within the scope of PAS 41.

# Future Changes in Accounting Policies

Pronouncements issued but not yet effective are listed below. Unless otherwise indicated, the Parent Company does not expect that the future adoption of the said pronouncements will have a significant impact on its financial statements. The Parent Company intends to adopt the following pronouncements when they become effective.

Effective beginning on or after January 1, 2021

 Amendments to PFRS 9, PAS 39, PFRS 7, PFRS 4 and PFRS 16, Interest Rate Benchmark Reform – Phase 2

The amendments provide the following temporary reliefs which address the financial reporting effects when an interbank offered rate (IBOR) is replaced with an alternative nearly risk-free interest rate (RFR):

- Practical expedient for changes in the basis for determining the contractual cash flows as a result of IBOR reform
- Relief from discontinuing hedging relationships
- Relief from the separately identifiable requirement when an RFR instrument is designated as a hedge of a risk component

The Parent Company shall also disclose information about:

- The about the nature and extent of risks to which the entity is exposed arising from financial instruments subject to IBOR reform, and how the entity manages those risks; and
- Their progress in completing the transition to alternative benchmark rates, and how the entity is managing that transition

The amendments are effective for annual reporting periods beginning on or after January 1, 2021 and apply retrospectively, however, the Parent Company is not required to restate prior periods.

Effective beginning on or after January 1, 2022

• Amendments to PFRS 3, Reference to the Conceptual Framework

The amendments are intended to replace a reference to the Framework for the Preparation and Presentation of Financial Statements, issued in 1989, with a reference to the Conceptual Framework for Financial Reporting issued in March 2018 without significantly changing its requirements. The amendments added an exception to the recognition principle of PFRS 3, *Business Combinations* to avoid the issue of potential 'day 2'gains or losses arising for liabilities and contingent liabilities that would be within the scope of PAS 37, *Provisions, Contingent Liabilities and Contingent Assets* or Philippine-IFRIC 21, *Levies*, if incurred separately.

At the same time, the amendments add a new paragraph to PFRS 3 to clarify that contingent assets do not qualify for recognition at the acquisition date.

The amendments are effective for annual reporting periods beginning on or after January 1, 2022 and apply prospectively.



• Amendments to PAS 16, Plant and Equipment: Proceeds before Intended Use

The amendments prohibit entities deducting from the cost of an item of property, plant and equipment, any proceeds from selling items produced while bringing that asset to the location and condition necessary for it to be capable of operating in the manner intended by management. Instead, an entity recognizes the proceeds from selling such items, and the costs of producing those items, in profit or loss.

The amendment is effective for annual reporting periods beginning on or after January 1, 2022 and must be applied retrospectively to items of property, plant and equipment made available for use on or after the beginning of the earliest period presented when the entity first applies the amendment.

The amendments are not expected to have a material impact on the Parent Company.

• Amendments to PAS 37, Onerous Contracts – Costs of Fulfilling a Contract

The amendments specify which costs an entity needs to include when assessing whether a contract is onerous or loss-making. The amendments apply a "directly related cost approach". The costs that relate directly to a contract to provide goods or services include both incremental costs and an allocation of costs directly related to contract activities. General and administrative costs do not relate directly to a contract and are excluded unless they are explicitly chargeable to the counterparty under the contract.

The amendments are effective for annual reporting periods beginning on or after January 1, 2022. The Parent Company will apply these amendments to contracts for which it has not yet fulfilled all its obligations at the beginning of the annual reporting period in which it first applies the amendments.

- Annual Improvements to PFRSs 2018-2020 Cycle
  - Amendments to PFRS 1, First-time Adoption of Philippines Financial Reporting Standards, Subsidiary as a first-time adopter

The amendment permits a subsidiary that elects to apply paragraph D16(a) of PFRS 1 to measure cumulative translation differences using the amounts reported by the parent, based on the parent's date of transition to PFRS. This amendment is also applied to an associate or joint venture that elects to apply paragraph D16(a) of PFRS 1.

The amendment is effective for annual reporting periods beginning on or after January 1, 2022 with earlier adoption permitted. The amendments are not expected to have a material impact on the Parent Company.

Effective beginning on or after January 1, 2023

 Amendments to PAS 12, Deferred Tax related to Assets and Liabilities arising from a Single Transactions

The amendments narrow the scope of the initial recognition exception under PAS 12, so that it no longer applies to transactions that give rise to equal taxable and deductible temporary differences.



The amendments also clarify that where payments that settle a liability are deductible for tax purposes, it is a matter of judgement (having considered the applicable tax law) whether such deductions are attributable for tax purposes to the liability recognized in the financial statements (and interest expense) or to the related asset component (and interest expense).

An entity applies the amendments to transactions that occur on or after the beginning of the earliest comparative period presented for annual reporting periods on or after January 1, 2023.

• Amendments to PAS 8, Definition of Accounting Estimates

The amendments introduce a new definition of accounting estimates and clarify the distinction between changes in accounting estimates and changes in accounting policies and the correction of errors. Also, the amendments clarify that the effects on an accounting estimate of a change in an input or a change in a measurement technique are changes in accounting estimates if they do not result from the correction of prior period errors. An entity applies the amendments to changes in accounting policies and changes in accounting estimates that occur on or after January 1, 2023 with earlier adoption permitted. The amendments are not expected to have a material impact on the Parent Company.

• Amendments to PAS 1 and PFRS Practice Statement 2, Disclosure of Accounting Policies

The amendments provide guidance and examples to help entities apply materiality judgements to accounting policy disclosures. The amendments aim to help entities provide accounting policy disclosures that are more useful by:

- o Replacing the requirement for entities to disclose their 'significant' accounting policies with a requirement to disclose their 'material' accounting policies, and
- O Adding guidance on how entities apply the concept of materiality in making decisions about accounting policy disclosures

The amendments to the Practice Statement provide non-mandatory guidance. Meanwhile, the amendments to PAS 1 are effective for annual periods beginning on or after January 1, 2023. Early application is permitted as long as this fact is disclosed.

The amendments are not expected to have a material impact on the Parent Company.

Effective beginning on or after January 1, 2024

Amendments to PAS 1, Classification of Liabilities as Current or Non-current

The amendments clarify paragraphs 69 to 76 of PAS 1, Presentation of Financial Statements, to specify the requirements for classifying liabilities as current or non-current. The amendments clarify:

- o What is meant by a right to defer settlement
- o That a right to defer must exist at the end of the reporting period
- That classification is unaffected by the likelihood that an entity will exercise its deferral right
- That only if an embedded derivative in a convertible liability is itself an equity instrument would the terms of a liability not impact its classification



The amendments are effective for annual reporting periods beginning on or after January 1, 2023 and must be applied retrospectively. However, in November 2021, the International Accounting Standards Board (IASB) tentatively decided to defer the effective date to no earlier than January 1, 2024.

The Parent Company is currently assessing the impact the amendments will have on current practice and whether existing loan agreements may require renegotiation. Effective beginning on or after January 1, 2025

#### • PFRS 17, Insurance Contracts

PFRS 17 is a comprehensive new accounting standard for insurance contracts covering recognition and measurement, presentation and disclosure. Once effective, PFRS 17 will replace PFRS 4, *Insurance Contracts*. This new standard on insurance contracts applies to all types of insurance contracts (i.e., life, non-life, direct insurance and re-insurance), regardless of the type of entities that issue them, as well as to certain guarantees and financial instruments with discretionary participation features. A few scope exceptions will apply.

The overall objective of PFRS 17 is to provide an accounting model for insurance contracts that is more useful and consistent for insurers. In contrast to the requirements in PFRS 4, which are largely based on grandfathering previous local accounting policies, PFRS 17 provides a comprehensive model for insurance contracts, covering all relevant accounting aspects. The core of PFRS 17 is the general model, supplemented by:

- A specific adaptation for contracts with direct participation features (the variable fee approach)
- o A simplified approach (the premium allocation approach) mainly for short-duration contracts

On December 15, 2021, the FRSC amended the mandatory effective date of PFRS 17 from January 1, 2023 to January 1, 2025. This is consistent with Circular Letter No. 2020-62 issued by the Insurance Commission which deferred the implementation of PFRS 17 by two (2) years after its effective date as decided by the IASB.

PFRS 17 is effective for reporting periods beginning on or after January 1, 2025, with comparative figures required. Early application is permitted.

The amendments are not expected to have a material impact on the Parent Company.

### Deferred effectivity

• Amendments to PFRS 10, Consolidated Financial Statements, and PAS 28, Sale or Contribution of Assets between an Investor and its Associate or Joint Venture

The amendments address the conflict between PFRS 10 and PAS 28 in dealing with the loss of control of a subsidiary that is sold or contributed to an associate or joint venture. The amendments clarify that a full gain or loss is recognized when a transfer to an associate or joint venture involves a business as defined in PFRS 3. Any gain or loss resulting from the sale or contribution of assets that does not constitute a business, however, is recognized only to the extent of unrelated investors' interests in the associate or joint venture.

On January 13, 2016, the Financial Reporting Standards Council deferred the original effective date of January 1, 2016 of the said amendments until the International Accounting Standards



Board (IASB) completes its broader review of the research project on equity accounting that may result in the simplification of accounting for such transactions and of other aspects of accounting for associates and joint ventures.

• Deferral of Certain Provisions of PIC Q&A 2018-12, PFRS 15 Implementation Issues Affecting the Real Estate Industry (as amended by PIC Q&As 2020-02 and 2020-04)

On February 14, 2018, the PIC issued PIC Q&A 2018-12 which provides guidance on some PFRS 15 implementation issues affecting the real estate industry. On October 25, 2018 and February 08, 2019, the SEC issued SEC MC No. 14-2018 and SEC MC No. 3-2019, respectively, providing relief to the real estate industry by deferring the application of certain provisions of this PIC Q&A for a period of three years until December 31, 2020. On December 15, 2020, the Philippine SEC issued SEC MC No. 34-2020 which further extended the deferral of certain provisions of this PIC Q&A until December 31, 2023. A summary of the PIC Q&A provisions covered by the SEC deferral and the related deferral period follows:

	Deferral Period
Assessing if the transaction price includes a significant financing	Until
component as discussed in PIC Q&A 2018-12-D (as amended by PIC	December 31,
Q&A 2020-04)	2023

The SEC Memorandum Circulars also provided the mandatory disclosure requirements should an entity decide to avail of any relief. Disclosures should include:

- a. The accounting policies applied.
- b. Discussion of the deferral of the subject implementation issues in the PIC Q&A.
- c. Qualitative discussion of the impact on the financial statements had the concerned application guidelines in the PIC Q&A been adopted.
- d. Should any of the deferral options result into a change in accounting policy (e.g., when an entity excludes land and/or uninstalled materials in the POC calculation under the previous standard but opted to include such components under the relief provided by the circular), such accounting change will have to be accounted for under PAS 8, i.e., retrospectively, together with the corresponding required quantitative disclosures.

In November 2020, the PIC issued the following Q&As which provide additional guidance on the real estate industry issues covered by the above SEC deferrals:

- PIC Q&A 2020-04, which provides additional guidance on determining whether the transaction price includes a significant financing component
- PIC Q&A 2020-02, which provides additional guidance on determining which uninstalled materials should not be included in calculating the POC
- IFRIC Agenda Decision on Over Time Transfer of Constructed Goods (PAS 23, Borrowing Cost)

In March 2019, IFRIC published an Agenda Decision on whether borrowing costs can be capitalized on real estate inventories that are under construction and for which the related revenue is/will be recognized over time under paragraph 35I of IFRS 15 (PFRS 15). IFRIC concluded that borrowing costs cannot be capitalized for such real estate inventories as they do not meet the



definition of a qualifying asset under Philippine Accounting Standards (PAS) 23, *Borrowing Costs*, considering that these inventories are ready for their intended sale in their current condition.

On February 11, 2020, the Philippine SEC issued Memorandum Circular No. 4-2020, providing relief to the Real Estate Industry by deferring the mandatory implementation of the above IFRIC Agenda Decision until December 31, 2020. Further, on December 15, 2020, the Philippine SEC issued SEC MC No. 34-2020, which extends the relief on the application of the IFRIC Agenda Decision provided to the Real Estate Industry until December 31, 2023. Effective January 1, 2024, the Real Estate Industry will adopt the IFRIC agenda decision and any subsequent amendments thereto retrospectively or as the SEC will later prescribe. A real estate company may opt not to avail of the deferral and instead comply in full with the requirements of the IFRIC Agenda Decision.

• Deferral of PIC Q&A 2018-14, Accounting for Cancellation of Real Estate Sales (as amended by PIC Q&A 2020-05)

On June 27, 2018, PIC Q&A 2018-14 was issued providing guidance on accounting for cancellation of real estate sales. Under SEC MC No. 3-2019, the adoption of PIC Q&A No. 2018-14 was deferred until December 31, 2020. After the deferral period, real estate companies will adopt PIC Q&A No. 2018-14 and any subsequent amendments thereto retrospectively or as the SEC will later prescribe.

On November 11, 2020, PIC Q&A 2020-05 was issued which supersedes PIC Q&A 2018-14. This PIC Q&A adds a new approach where the cancellation is accounted for as a modification of the contract (i.e., from non-cancellable to being cancellable). Under this approach, revenues and related costs previously recognized shall be reversed in the period of cancellation and the inventory shall be reinstated at cost. PIC Q&A 2020-05 will have to be applied prospectively from approval date of the Financial Reporting Standards Council which was November 11, 2020.

As prescribed by SEC MC No. 34-2020, for financial reporting periods beginning on or after January 1, 2021, the availment of the above deferral will impact the Parent Company's financial reporting during the period of deferral as follows:

a. The financial statements are not considered to be in accordance with PFRS and should specify in the "Basis of Preparation of the Financial Statements" section of the financial statements that the accounting framework is:

PFRS, as modified by the application of the following financial reporting reliefs issued and approved by the Securities and Exchange Commission in response to the COVID-19 pandemic

- b. The Auditor's report will:
  - reflect in the Opinion paragraph that the financial statements are prepared in accordance with the compliance framework described in the notes to the financial statements; and
  - include an Emphasis of Matter paragraph to draw attention to the basis of accounting that has been used in the preparation of the financial statements.

Upon full adoption of the above deferred guidance, the accounting policies will have to be applied using full retrospective approach following the guidance under PAS 8, *Accounting Policies, Changes in Accounting Estimates and Errors*.

The Parent Company does not expect above deferrals to have a material impact on the financial statements.



# Summary of Significant Accounting and Financial Reporting Policies

### Significant Accounting Policies

The significant accounting policies that have been used in the preparation of the parent company financial statements are summarized below. These policies have been consistently applied to all the years presented, unless otherwise stated.

#### Current versus Noncurrent Classification

The Parent Company presents assets and liabilities in the parent company statement of financial position based on a current and noncurrent classification.

An asset is current when it is:

- Expected to be realized or intended to be sold or consumed in normal operating cycle;
- Held primarily for the purpose of trading;
- Expected to be realized within twelve months after the reporting period; or,
- Cash or cash equivalent, unless restricted from being exchanged or used to settle a liability for at least twelve months after the reporting period.

All other assets are classified as noncurrent.

A liability is current when:

- It is expected to be settled in normal operating cycle;
- It is held primarily for the purpose of trading;
- It is due to be settled within twelve months after the reporting period; or,
- There is no unconditional right to defer the settlement of the liability for at least twelve months after the reporting period.

All other liabilities are classified as noncurrent.

Deferred tax assets and liabilities are classified as noncurrent assets and liabilities.

## Fair Values of Financial Instruments

Fair value is the price that would be received to sell an asset or paid to transfer a liability in an orderly transaction between market participants at the measurement date. The fair value measurement is based on the presumption that the transaction to sell the asset or transfer the liability takes place either:

- in the principal market for the asset or liability, or
- in the absence of a principal market, in the most advantageous market for the asset or liability.

The principal or the most advantageous market must be accessible to the Parent Company. The fair value of an asset or a liability is measured using the assumptions that market participants would use when pricing the asset or liability, assuming that market participants act in their economic best interest.

The Parent Company uses valuation techniques that are appropriate in the circumstances and for which sufficient data are available to measure fair value, maximizing the use of relevant observable inputs and minimizing the use of unobservable inputs.



All assets and liabilities for which fair value is measured or disclosed in the parent company financial statements are categorized within the fair value hierarchy, described as follows, based on the lowest level input that is significant to the fair value measurement as a whole:

- Level 1 Quoted (unadjusted) market prices in active markets for identical assets or liabilities
- Level 2 Valuation techniques for which the lowest level input that is significant to the fair value measurement is directly or indirectly observable
- Level 3 Valuation techniques for which the lowest level input that is significant to the fair value measurement is unobservable

For assets and liabilities that are recognized in the parent company financial statements on a recurring basis, the Parent Company determines whether transfers have occurred between Levels in the hierarchy by re-assessing categorization (based on the lowest level input that is significant to the fair value measurement as a whole) at each end of the reporting period.

The fair value of financial instruments that are actively traded in organized financial markets is determined by reference to quoted market close prices at the close of business at the end of the reporting period.

For financial instruments where there is no active market, fair value is determined using valuation techniques. Such techniques include comparison to similar investments for which market observable prices exist and discounted cash flow analysis or other valuation models. Financial instruments for which the fair value cannot be reliably determined are carried at cost less any impairment in value.

For the purpose of fair value disclosures, the Parent Company has determined classes of assets and liabilities on the basis of the nature, characteristics and risks of the asset or liability and the level of the fair value hierarchy as explained above.

# Cash

Cash includes cash on hand and in banks.

#### Financial Instruments

Date of recognition

The Parent Company recognizes a financial asset or a financial liability in the statement of financial position when it becomes a party to the contractual provisions of the instrument. Purchases or sales of financial assets that require delivery of assets within the time frame established by regulation or convention in the marketplace are recognized on the settlement date.

#### Financial assets

Initial recognition and measurement

Financial assets are classified, at initial recognition, as subsequently measured at amortized cost, fair value through other comprehensive income (OCI), and fair value through profit or loss.

The classification of financial assets at initial recognition depends on the financial asset's contractual cash flow characteristics and the Parent Company's business model for managing them. The Parent Company initially measures a financial asset at its fair value plus, in the case of a financial asset not at fair value through profit or loss, transaction costs.

In order for a financial asset to be classified and measured at amortized cost or fair value through OCI, it needs to give rise to cash flows that are 'solely payments of principal and interest (SPPI)' on the principal amount outstanding. This assessment is referred to as the SPPI test and is performed at an instrument level.



The Parent Company's business model for managing financial assets refers to how it manages its financial assets in order to generate cash flows. The business model determines whether cash flows will result from collecting contractual cash flows, selling the financial assets, or both.

### Subsequent measurement

For purposes of subsequent measurement, financial assets are classified in four categories:

- Financial assets at amortized cost (debt instruments)
- Financial assets at fair value through OCI with recycling of cumulative gains and losses (debt instruments)
- Financial assets designated at fair value through OCI with no recycling of cumulative gains and losses upon derecognition (equity instruments)
- Financial assets at fair value through profit or loss

#### Financial assets at amortized cost (debt instruments)

This category is the most relevant to the Parent Company. The Parent Company measures financial assets at amortized cost if both of the following conditions are met:

The financial asset is held within a business model with the objective to hold financial assets in order to collect contractual cash flows and the contractual terms of the financial asset give rise on specified dates to cash flows that are solely payments of principal and interest on the principal amount outstanding.

Financial assets at amortized cost are subsequently measured using the effective interest (EIR) method and are subject to impairment. Gains and losses are recognized in profit or loss when the asset is derecognized, modified or impaired.

The Parent Company's financial assets at amortized cost includes cash and cash equivalents, receivables, refundable deposits and amounts owed by related parties.

Financial assets designated at fair value through OCI (equity instruments)
Upon initial recognition, the Parent Company can elect to classify irrevocably its equity investments

Upon initial recognition, the Parent Company can elect to classify irrevocably its equity investments as equity instruments designated at fair value through OCI when they meet the definition of equity under PAS 32, *Financial Instruments: Presentation* and are not held for trading. The classification is determined on an instrument-by-instrument basis.

Gains and losses on these financial assets are never recycled to profit or loss. Dividends are recognized as other income in profit or loss when the right of payment has been established, except when the Parent Company benefits from such proceeds as a recovery of part of the cost of the financial asset, in which case, such gains are recorded in OCI. Equity instruments designated at fair value through OCI are not subject to impairment assessment.

The Parent Company's financial assets at fair value through OCI includes investments in quoted equity instruments.



Financial assets at fair value through profit or loss

Financial assets at fair value through profit or loss include financial assets held for trading, financial assets designated upon initial recognition at fair value through profit or loss, or financial assets mandatorily required to be measured at fair value. Financial assets are classified as held for trading if they are acquired for the purpose of selling or repurchasing in the near term. Derivatives, including separated embedded derivatives, are also classified as held for trading unless they are designated as effective hedging instruments. Financial assets with cash flows that are not solely payments of principal and interest are classified and measured at fair value through profit or loss, irrespective of the business model. Notwithstanding the criteria for debt instruments to be classified at amortized cost or at fair value through OCI, as described above, debt instruments may be designated at fair value through profit or loss on initial recognition if doing so eliminates, or significantly reduces, an accounting mismatch.

Financial assets at fair value through profit or loss are carried in the parent company statement of financial position at fair value with net changes in fair value recognized in profit or loss.

## Impairment of financial assets

The Parent Company recognizes an allowance for expected credit losses (ECLs) for all debt instruments not held at fair value through profit or loss. ECLs are based on the difference between the contractual cash flows due in accordance with the contract and all the cash flows that the Parent Company expects to receive, discounted at an approximation of the original effective interest rate.

For financial assets such as receivables, refundable deposits and amounts owed by related parties, ECLs are recognized in two stages. For credit exposures for which there has not been a significant increase in credit risk since initial recognition, ECLs are provided for credit losses that result from default events that are possible within the next 12-months (a 12-month ECL). For those credit exposures for which there has been a significant increase in credit risk since initial recognition, a loss allowance is required for credit losses expected over the remaining life of the exposure, irrespective of the timing of the default (a lifetime ECL).

The probability of default is applied to the estimate of the loss arising on default which is based on the difference between the contractual cash flows due and those that the Parent Company would expect to receive. As these are future cash flows, these are discounted back to the time of default using the appropriate effective interest rate, usually being the original effective interest rate (EIR) or an approximation thereof.

The Parent Company considers a financial asset in default generally when contractual payments are 30 days past due. However, in certain cases, the Parent Company may also consider a financial asset to be in default when internal or external information indicates that the Parent Company is unlikely to receive the outstanding contractual amounts in full before taking into account any credit enhancements held by the Parent Company.

For cash, the Parent Company applies the low credit risk simplification. The probability of default and loss given defaults are publicly available and are considered to be low credit risk investments. It is the Parent Company's policy to measure ECLs on such instruments on a 12-month basis. However, when there has been a significant increase in credit risk since origination, the allowance will be based on the lifetime ECL.



#### Financial liabilities

Initial recognition and measurement

Financial liabilities are classified, at initial recognition, as financial liabilities at fair value through profit or loss, loans and borrowings, payables, or as derivatives designated as hedging instruments in an effective hedge, as appropriate.

All financial liabilities are recognized initially at fair value and, in the case of loans and borrowings and payables, net of directly attributable transaction costs.

#### Subsequent measurement

The measurement of financial liabilities depends on their classification, as described below:

# Financial liabilities at fair value through profit or loss

Financial liabilities at fair value through profit or loss include financial liabilities held for trading and financial liabilities designated upon initial recognition as at fair value through profit or loss.

Financial liabilities are classified as held for trading if they are incurred for the purpose of repurchasing in the near term. This category also includes derivative financial instruments entered into by the Parent Company that are not designated as hedging instruments in hedge relationships as defined by PFRS 9. Separated embedded derivatives are also classified as held for trading unless they are designated as effective hedging instruments.

Gains or losses on liabilities held for trading are recognized in profit or loss.

Financial liabilities designated upon initial recognition at fair value through profit or loss are designated at the initial date of recognition, and only if the criteria in PFRS 9 are satisfied. The Parent Company has not designated any financial liability as at fair value through profit or loss.

# Other financial liabilities

This is the category most relevant to the Parent Company and includes liabilities arising from operations.

Other financial liabilities are recognized initially at fair value and are subsequently carried at amortized cost, taking into account the impact of applying the effective interest method of amortization (or accretion) for any related premium, discount and any directly attributable transaction costs. Gains and losses on other financial liabilities are recognized in the statement of income when the liabilities are derecognized, as well as through the amortization process.

The Parent Company's other financial liabilities include "Accounts payable and accrued expenses" (other than "Taxes payable" which is covered by other accounting standard), "Amounts owed to related parties" and "Subscriptions payable".

# Derecognition of Financial Instruments

Financial Assets

A financial asset (or, where applicable, a part of a financial asset or part of a group of similar financial assets) is derecognized when:

- the rights to receive cash flows from the asset have expired;
- the Parent Company has transferred its rights to receive cash flows from the asset or has assumed an obligation to pay the received cash flows in full without material delay to a third party under a "pass-through" arrangement; and either (a) has transferred substantially all the risks and rewards of the asset; or (b) has neither transferred nor retained substantially all the risks and rewards of the asset, but has transferred control of the asset.



When the Parent Company has transferred its rights to receive cash flows from an asset or has entered into a pass-through arrangement, it evaluates if and to what extent it has retained all the risks and rewards of ownership. When it has neither transferred nor retained substantially all of the risks and rewards of the asset, nor transferred control of the asset, the asset is recognized to the extent of the Parent Company's continuing involvement in the asset. In that case, the Parent Company also recognizes an associated liability. The transferred asset and the associated liability are measured on a basis that reflects the rights and obligations that the Parent Company has retained. Continuing involvement that takes the form of a guarantee over the transferred asset is measured at the lower of the original carrying amount of the asset and the maximum amount of consideration that the Parent Company could be required to repay.

#### Financial Liabilities

A financial liability is derecognized when the obligation under the liability is discharged, cancelled or has expired.

Where an existing financial liability is replaced by another from the same lender on substantially different terms, or the terms of an existing liability are substantially modified, such an exchange or modification is treated as a derecognition of the original liability and the recognition of a new liability, and the difference in the respective carrying amounts is recognized in the parent company statement of income.

### Offsetting of Financial Instruments

Financial assets and financial liabilities are only offset and the net amount reported in the parent company statement of financial position if, and only if, there is a currently enforceable right to set off the recognized amounts and the Parent Company intends to either settle on a net basis, or to realize the asset and settle the liabilities simultaneously.

# Prepayments and Other Current Assets

Prepayments and other current assets are resources that the Parent Company expects to consume or realize within its operating cycle. These are carried at cost, less any impairment in value. Included under these are creditable withholding taxes (CWTs), input value-added tax (VAT), and prepayments.

#### CWTs

CWTs represent taxes withheld by the Parent Company's customer on sale of goods and services which are claimed against income tax due. The excess over the income tax payable is either carried over in the succeeding period for the same purpose or claimed for refund.

### VAT

Revenues, expenses, and assets are recognized net of the amount of VAT, if applicable.

When VAT from sales of goods and/or services (output VAT) exceeds VAT passed on from purchases of goods or services (input VAT), the excess is recognized as payable in the parent company statement of financial position. When VAT passed on from purchases of goods or services (input VAT) exceeds VAT from sales of goods and/or services (output VAT), the excess is recognized as an asset in the parent company statement of financial position to the extent of the recoverable amount.

### **Prepayments**

Prepayments are expenses paid in advance and recorded as asset before they are utilized. Prepaid expenses are apportioned to expense over the period covered by the payment and charged to the appropriate expense accounts when incurred.



### Investments in Subsidiaries and Joint Ventures

Investments in subsidiaries and joint ventures are carried at cost less any impairment in value. A subsidiary is an entity over which the Parent Company has control. The Parent Company controls an entity when it is exposed to, or has rights to variable returns from its involvement with the entity and has the ability to affect those returns through its power over the entity. A joint venture is an entity, not being a subsidiary or an associate, in which the Parent Company exercises joint control together with one or more other partners.

Under the cost method, investment is recognized at cost. Income from the investment is recognized only to the extent that the investor receives distributions from accumulated profits of the subsidiary and joint ventures arising after the date of acquisition. Distributions received in excess of such profits are regarded as a recovery of investment and are recognized as a reduction of the cost of the investment.

The reporting dates of the subsidiaries and the Company are identical and the investees' accounting policies conform to those used by the Company for like transactions and events in similar circumstances.

### Property and Equipment

Property and equipment are carried at cost, net of accumulated depreciation and amortization and any impairment in value. The initial cost of property and equipment consists of its purchase price, including import duties, taxes and any directly attributable costs of bringing the asset to its working condition and location for its intended use. Expenditures incurred after the property and equipment have been put into operation, such as repairs and maintenance, are normally charged to operations in the year in which the costs are incurred. In situations where it can be clearly demonstrated that the expenditures have resulted in an increase in the future economic benefits expected to be obtained from the use of an item of property and equipment beyond its originally assessed standard of performance, the expenditures are capitalized as an additional cost of property and equipment.

Depreciation and amortization are calculated on a straight-line basis over the estimated useful lives of the property and equipment as follows:

	Useful life
	in years
Furniture, fixtures and office equipment	2-5
Leasehold improvements	3-5

Leasehold improvements are amortized on a straight-line basis over their estimated useful lives or the term of the lease, whichever is shorter.

The useful lives and depreciation and amortization methods are reviewed periodically to ensure that the periods and methods of depreciation and amortization are consistent with the expected pattern of economic benefits from items of property and equipment, at each end of the reporting period.

An item of property and equipment is derecognized upon disposal or when no future economic benefits are expected from its use or disposal. Any gain or loss arising on derecognition of the asset (calculated as the difference between the net disposal proceeds and the carrying amount of the asset) is included in the parent company statement of income in the year the asset is derecognized.

Fully depreciated assets are retained in the accounts until these are no longer in use. When assets are sold or retired, the cost and the related accumulated depreciation and amortization and any



TT C 11'C

impairment in value are derecognized and any gain or loss resulting from their disposal is included in the parent company statement of income.

#### Software Costs

Acquired software license is capitalized on the basis of costs incurred to acquire and bring to use the specific software. Software license is amortized on a straight-line basis over its estimated useful life of four (4) years. Costs associated with the development or maintenance of computer software programs are recognized as expense when incurred in the parent company statement of income.

An item of software license is derecognized upon disposal or when no future economic benefits are expected to arise from the continued use of the asset. Any gain or loss arising on derecognition of the asset is included in the parent company statement of income in the year the item is derecognized.

The Parent Company's capitalized software costs includes purchase price payments for new software and other directly related costs necessary to bring the asset to use.

#### Other Noncurrent Assets

The Parent Company's other noncurrent assets are mainly composed of refundable deposits. Refundable deposits are classified as current when it is probable to be realized within one (1) year from the end of the reporting period. Otherwise, these are classified as noncurrent assets.

### Impairment of Non-financial Assets

The Parent Company assesses at each end of the reporting period whether there is an indication that investment in subsidiaries, property and equipment and software costs may be impaired. If any such indication exists and where the carrying values exceed the estimated recoverable amounts, the assets or cash-generating units (CGU) are written down to their estimated recoverable amounts. The estimated recoverable amount of an asset is the greater of fair value less cost to sell and value in use. The fair value less cost to sell is the amount obtainable from the sale of an asset in an arm's-length transaction less the costs of disposal while value in use is the present value of estimated future cash flows expected to arise from the continuing use of an asset and from its disposal at the end of its useful life. In assessing value in use, the estimated future cash flows are discounted to their present value using a pre-tax discount rate that reflects current market assessments of the time value of money and the risks specific to the asset.

For an asset that does not generate largely independent cash inflows, the estimated recoverable amount is determined for the CGU to which the asset belongs. Impairment losses of continuing operations are recognized in the parent company statement of income in those expense categories consistent with the function of the impaired asset.

Recovery of impairment losses recognized in prior years is recorded when there is an indication that the impairment losses recognized for the asset no longer exist or have decreased. The recovery is recorded in the parent company statement of income. However, the increased carrying amount of an asset due to a recovery of an impairment loss is recognized to the extent it does not exceed the carrying amount that would have been determined had no impairment loss been recognized for that asset in prior years.

### Investment in Subsidiaries

The Parent Company assesses at each end of the reporting period whether there is any indication that the investments in subsidiaries is impaired. If this is the case, the Parent Company calculates the amount of impairment as being the difference between the fair value of the investments and the acquisition cost and recognizes the amount in the parent company statement of income.



### **Subscriptions Payable**

Subscriptions payable pertains to the Parent Company's unpaid subscription of shares of stock of other entities.

These are recognized and carried in the books at the original subscription price in which shares of stock will be issued upon payment.

### Paid-in Capital

Common shares are classified as equity and are measured at par value.

Incremental costs directly attributable to the issuance of new shares are shown in equity as a deduction from the proceeds. The excess of proceeds from issuance of shares over the par value of shares are credited to "Additional paid-in capital".

Subscriptions receivable pertains to the uncollected portion of the subscribed shares. This is presented as a deduction against common shares.

#### Deficit

Deficit represents accumulated losses of the Parent Company and any adjustments arising from application of new accounting standards, policies, or correction of errors applied retrospectively, plus dividends declared.

# **Share-based Payments**

The Parent Company has equity-settled, share-based compensation plan with its employees. The Parent Company has an employee stock ownership plan (ESOWN) which allows the grantees to purchase the Parent Company's shares at a discounted price. The Parent Company recognizes stock compensation expense over the holding period. These are accounted for as limited-recourse loan-type share plans. Dividends paid on the awards are treated as installment payment against the exercise price of the options. The cost of equity-settled transactions is determined by the fair value at the date when the grant is made using an appropriate valuation model. That cost is recognized, together with a corresponding increase in "Equity reserves" in equity, in "Personnel expense" account.

# Other Comprehensive Income (Loss)

Other comprehensive income (loss) comprises items of income and expense that are not recognized in the parent company statement of income for the year in accordance with PFRS.

#### Revenue Recognition

Revenue from contracts with customers is recognized when the control of the goods or services are transferred to the customer at an amount that reflects the consideration to which the Parent Company expects to be entitled in exchange for those goods or services. The Parent Company has generally concluded that it is the principal in its revenue arrangements.

The specific recognition criteria described below must also be met before revenue is recognized:

### Recoveries

Recoveries represents share in expenses incurred by the Parent Company charges to subsidiaries and is recognized when earned.

#### Dividend Income

Dividend income is recognized when the Parent Company's right to receive the payment is established.



#### Interest Income

For all financial instruments measured at amortized cost, interest income or expense is recorded using the EIR, which is the rate that exactly discounts estimated future cash receipts through the expected life of the financial instrument or a shorter period, where appropriate, to the net carrying amount of the financial asset.

### **Expense Recognition**

Operating expenses consist of all expenses incurred in the direction and general administration of day-to-day operations of the Parent Company. These are generally recognized when the service is incurred or the expense arises.

## Basic Earnings (Loss) Per Share

Earnings (loss) per share is computed by dividing the net income (loss) for the year by the weighted average number of common shares issued and outstanding during the year. The weighted average number of common shares issued and outstanding during the period and for all years presented are adjusted for events, other than the conversion of potential common shares, that have changed the number of common shares outstanding, without a corresponding change in resources.

#### Retirement Benefit Costs

The Parent Company has a non-contributory defined benefit retirement plan.

The net defined benefit liability or asset is the aggregate of the present value of the defined benefit obligation at the end of the reporting period reduced by the fair value of plan assets (if any), adjusted for any effect of limiting a net defined benefit asset to the asset ceiling. The asset ceiling is the present value of any economic benefits available in the form of refunds from the plan or reductions in future contributions to the plan.

The cost of providing benefits under the defined benefit plans is actuarially determined using the projected unit credit method. This method reflects service rendered by employees to the date of valuation and incorporates assumptions concerning the employees' projected salaries.

Defined benefit costs comprise the following:

- Service cost
- Net interest on the net defined benefit liability or asset
- Remeasurements of net defined benefit liability or asset

Service costs which include current service costs, past service costs and gains or losses on non-routine settlements are recognized as "Retirement benefits costs" under personnel costs in the parent company statement of income. Past service costs are recognized when plan amendment or curtailment occurs. These amounts are calculated periodically by independent qualified actuaries.

Net interest on the net defined benefit liability or asset is the change during the period in the net defined benefit liability or asset that arises from the passage of time which is determined by applying the discount rate based on government bonds to the net defined benefit liability or asset. Net interest on the net defined benefit liability or asset is recognized as "Interest income (expense)" in the parent company statement of income.

Remeasurements comprising actuarial gains and losses, return on plan assets and any change in the effect of the asset ceiling (excluding net interest on defined benefit liability) are recognized immediately in OCI in the period in which they arise. Remeasurements are not reclassified to the parent company statement of income in subsequent periods.



Plan assets are assets that are held by a long-term employee benefit fund or qualifying insurance policies. Plan assets are not available to the creditors of the Parent Company, nor can they be paid directly to the Parent Company. Fair value of plan assets is based on market price information. When no market price is available, the fair value of plan assets is estimated by discounting expected future cash flows using a discount rate that reflects both the risk associated with the plan assets and the maturity or expected disposal date of those assets (or, if they have no maturity, the expected period until the settlement of the related obligations). If the fair value of the plan assets is higher than the present value of the defined benefit obligation, the measurement of the resulting defined benefit asset is limited to the present value of economic benefits available in the form of refunds from the plan or reductions in future contributions to the plan.

The Parent Company's right to be reimbursed of some or all of the expenditure required to settle a defined benefit obligation is recognized as a separate asset at fair value when and only when reimbursement is virtually certain.

### Employee Leave Entitlement

Employee entitlements to annual leave are recognized as a liability when they are accrued to the employees. The undiscounted liability for leave expected to be settled wholly before twelve (12) months after the end of the reporting period is recognized for services rendered by employees up to the end of the reporting period.

#### Leases

The Parent Company assesses at contract inception whether a contract is, or contains, a lease. That is, if the contract conveys the right to control the use of an identified asset for a period of time in exchange for consideration.

### Parent Company as a lessee

The Parent Company applies the short-term lease recognition exemption to its short-term leases (i.e., those leases that have a lease term of 12 months or less from the commencement date and do not contain a purchase option). Lease payments on short-term leases are recognized as expense on a straight-line basis over the lease term.

### Income Tax

# Current Income Tax

Current income tax assets and liabilities for the current and prior periods are measured at the amount expected to be recovered from or paid to the taxation authorities. The income tax rates and income tax laws used to compute the amount are those that are enacted or substantively enacted as at the end of the reporting period.

Current income tax relating to items recognized directly in equity is recognized in equity and not in profit or loss. Management periodically evaluates positions taken in the tax returns with respect to situations in which applicable tax regulations are subject to interpretation and establishes provisions where appropriate.

### Deferred Income Tax

Deferred income tax is provided using the liability method on temporary differences between the tax bases of assets and liabilities and their carrying amounts for financial reporting purposes at the end of the reporting period.

Deferred income tax liabilities are recognized for all taxable temporary differences. Deferred income tax assets are recognized for all deductible temporary differences, carry forward benefits of unused net operating loss carryover (NOLCO) and unused tax credits from excess minimum corporate



income tax (MCIT), to the extent that it is probable that sufficient future taxable profits will be available against which the deductible temporary differences, and the carry forward of unused NOLCO and MCIT can be utilized, and except if it arises from initial recognition and those associated with the investments in subsidiaries, associates and joint ventures as discussed above.

The carrying amount of deferred income tax assets is reviewed at each end of the reporting period and reduced to the extent that it is no longer probable that sufficient future taxable profits will be available to allow all or part of the deferred income tax asset to be utilized. Unrecognized deferred income tax assets are reassessed at each end of the reporting period and are recognized to the extent that it has become probable that sufficient future taxable profits will allow the deferred income tax asset to be recovered.

Deferred income tax assets and liabilities are measured at the income tax rates that are expected to apply to the year when the asset is realized or the liability is settled, based on income tax rates (and income tax laws) that have been enacted or substantively enacted at each end of the reporting period.

Deferred income tax relating to items recognized outside profit or loss is recognized outside profit or loss. Deferred income tax items are recognized in correlation to the underlying transaction either in the statement of comprehensive income or directly in equity.

Deferred income tax assets and deferred income tax liabilities are offset if, and only if, a legally enforceable right exists to set off current income tax assets against current income tax liabilities and the deferred income tax assets and liabilities relate to income taxes levied by the same taxation authority on either the same taxable entity or different taxable entities which intend to either settle current tax liabilities and assets on a net basis, or to realize the assets and settle the liabilities simultaneously, in each future period in which significant amounts of deferred tax assets or liabilities are expected to be settled or recovered.

### **Provisions**

Provisions are recognized when the Parent Company has a present obligation (legal or constructive) as a result of past event, it is probable that an outflow of resources embodying economic benefits will be required to settle the obligation and a reliable estimate can be made of the amount of the obligation. When the Parent Company expects some or all of a provision to be reimbursed, for example, under an insurance contract, the reimbursement is recognized as a separate asset, but only when the reimbursement is virtually certain. The expense relating to any provision is presented in the parent company statement of income, net of any reimbursement.

### Contingencies

Contingent liabilities are not recognized in the parent company financial statements. These are disclosed unless the possibility of an outflow of resources embodying economic benefits is remote. Contingent assets are not recognized in the parent company financial statements but are disclosed in the parent company financial statements when an inflow of economic benefit is probable.

### **Events after the Reporting Period**

Post year-end events that provide additional information about the Parent Company's financial position at the end of the reporting period (adjusting events) are reflected in the parent company financial statements. Post year-end events that are not adjusting events are disclosed in the parent company financial statements when material.



# 3. Summary of Significant Accounting Judgments, Estimates and Assumptions

The preparation of the parent company financial statements in accordance with PFRS requires the Parent Company to make judgments, estimates and assumptions that affect the reported amounts of assets, liabilities, revenues and expenses and disclosures of contingent assets and contingent liabilities, at the end of the reporting period. Future events may occur which will cause the assumptions used in arriving at the estimates to change. The effects of any change in judgments and estimates are reflected in the parent company financial statements as they become reasonably determinable.

Judgments, estimates and assumptions are continually evaluated and are based on historical experience and other factors, including expectations of future events that are believed to be reasonable under the circumstances. However, actual outcome can differ from these estimates.

# **Judgments**

In the process of applying the Parent Company's accounting policies, management has made the following judgments, apart from those involving estimations, which have the most significant effect on the amounts recognized in the financial statements:

### Investment in Joint Venture

The Parent Company's investment in joint venture is structured in separate incorporated entity. The respective joint arrangement agreement requires unanimous consent from all parties to the agreement for the relevant activities identified. The Parent Company and the party to the agreement only have the rights to the net assets of the joint venture through the terms of contractual arrangements.

#### **Estimates and Assumptions**

The key estimates and assumptions concerning the future and other key sources of estimation uncertainty at the end of the reporting period, that have a significant risk of causing a material adjustment to the carrying amounts of assets and liabilities within the next financial year are discussed below. The Parent Company based its assumptions and estimates on parameters available when the parent company financial statements were prepared. Existing circumstances and assumptions about future developments, however, may change due to market changes in circumstances arising beyond the control of the Parent Company. Such changes are reflected in the assumptions when they occur.

Provision for expected credit losses (ECLs) of receivables and amounts owed by related parties. For dividend receivable amounts owed by related parties, ECLs are recognized in two stages. For credit exposures for which there has not been a significant increase in credit risk since initial recognition, ECLs are provided for credit losses that result from default events that are possible within the next 12-months (a 12-month ECL). For those credit exposures for which there has been a significant increase in credit risk since initial recognition, a loss allowance is required for credit losses expected over the remaining life of the exposure, irrespective of the timing of the default (a lifetime ECL).

There was no provision for expected credit losses on receivables for the year ended December 31, 2022 and 2021. The carrying value of receivables amounted to ₱0.78 million and ₱200.71 million as at December 31, 2022 and 2021, respectively, net of allowance for expected credit losses amounting to ₱23.61 million (see Note 5).



There was no provision for expected credit losses on amounts owed by related parties for the year ended December 31, 2022 and 2021. The carrying value of amounts owed by related parties amounted to ₱368.93 million and ₱333.78 million, net of allowance for expected credit losses amounting to nil as at December 31, 2022 and 2021 (see Note 14).

Estimating Allowances for Impairment Losses on Investments in Subsidiaries
The Parent Company reviews investments in subsidiaries for impairment. This includes considering certain indicators of impairment such as the following:

- Significant or prolonged decline in the fair value of the asset;
- Increase in market interest rates or other market rates of return on investments which are likely to affect the discount rate used in calculating the asset's value in use and decrease the asset's recoverable amount materially;
- Significant changes with an adverse effect that have taken place in the technological market, economic or legal environment; and
- Significant changes in the manner of use of the acquired assets or the strategy for overall business.

An impairment loss shall be recognized if, and only if, the recoverable amount of an asset is less than its carrying amount. The recoverable amount of an asset is the higher of its fair value less costs to sell and its value in use.

Estimating the recoverable value of investment in subsidiaries and an associate entails the determination of future cash flows expected to be generated from the continued use and ultimate disposition of such assets requiring the Parent Company to make estimates and assumptions that can materially affect its parent company financial statements. Future events could cause the Parent Company to conclude that the investments are impaired. Any resulting impairment loss could have a material adverse impact on the parent company statement of financial position and parent company statement of income.

There was no provision for impairment losses on investment in subsidiaries and an associate recognized for the years ended December 31, 2022 and 2021.

As at December 31, 2022 and 2021, investments in subsidiaries amounted to ₱14,680.57 million and ₱14,319.35 million, net of allowance for impairment losses amounting to ₱2,534.71 million as at December 31, 2022 and 2021. (see Note 9).

# Determining Retirement Benefits Liability

The cost of defined retirement obligation as well as the present value of the defined benefit obligation is determined using actuarial valuations. The actuarial valuation involves making various assumptions. These include the determination of the discount rates, future salary increases, mortality rates and future retirement increases. Due to the complexity of the valuation, the underlying assumptions and its long-term nature, defined benefit obligation are highly sensitive to changes in these assumptions. These assumptions are reviewed at each end of the reporting period. As at December 31, 2022 and 2021, the net pension assets of the Parent Company amounted to ₱10.13 million and ₱11.93 million, respectively. Retirement benefit costs amounted to ₱1.25 million and ₱1.50 million for the years ended December 31, 2022 and 2021, respectively (see Note 18).

In determining the appropriate discount rate, management considers the interest rates of government bonds that are denominated in the currency in which the benefits will be paid, with extrapolated maturities corresponding to the expected duration of the defined benefit obligation.

Further details about the assumptions used are provided in Note 18.



Assessing Realizability of Deferred Income Tax Assets

The Parent Company reviews the carrying amounts of deferred income tax assets at each end of the reporting period and reduces deferred income tax assets to the extent that it is no longer probable that sufficient taxable profit will be available to allow all or part of the deferred income tax assets to be utilized. Judgments and estimation are required to determine the amount of deferred income tax assets that can be recognized based upon the likely timing and level of future taxable income together with future tax planning strategies. However, there is no assurance that the Parent Company will generate sufficient taxable profit to allow all or part of its deferred income tax assets to be utilized.

Temporary differences, NOLCO and MCIT for which no deferred income tax assets were recognized (as the management has assessed that it is not probable that sufficient taxable income will be available for which the benefit of the deferred income tax assets can be utilized) are disclosed in Note 19.

# Estimating Fair Value of Options under the ESOWN

The Parent Company initially measures the cost of equity-settled transactions using Cox-Ross-Rubenstein option pricing model to determine the fair value of the option at date of grant. Estimating fair value for share-based payment transactions requires determination of the most appropriate valuation model, which is dependent on the terms and conditions of the grant. This estimate also requires determination of the most appropriate inputs to the valuation model including the volatility and dividend yield and making assumptions about them. See Note 22 for further details on the ESOWN, including the assumptions used in the valuation.

#### 4. Cash

This account consists of:

	2022	2021
Cash on hand	₽20,000	₽20,000
Cash in banks	27,297,889	13,185,532
	<b>₽27,317,889</b>	₽13,205,532

Interest income earned from cash in bank amounted to 90.02 million and 0.04 million in 2022 and 2021, respectively.

#### 5. Receivables

This account consists of:

	2022	2021
Advances to third party (Note 15)	₽23,610,224	₽23,610,224
Advances to officers and employees	25,309	20,800
Dividend receivables (Notes 9 and 14)	_	200,000,000
Others	750,360	689,360
	24,385,893	224,320,384
Less allowance for expected credit losses (Note 15)	23,610,224	23,610,224
	₽775,669	₽200,710,160



Dividend receivables pertain to the dividend income declared in 2022 and 2021 by the Parent Company's subsidiaries, Unity Realty Development Corp. (URDC) and Laguna Technopark, Inc. (LTI), respectively.

Advances to officers and employees represent advances for travel and other expenses arising in the ordinary course of business. These are noninterest-bearing and are recoverable through expense liquidation within twelve (12) months from grant date.

Allowance for impairment losses pertains to advances to Cyber Bay Corporation (Cyber Bay) presented as "Advances to third party".

Other receivables include advances to brokers and non-trade receivables.

### 6. Financial Assets at FVPL

The Parent Company has invested in 5,000 redeemable preferred shares with cost of ₱2.52 million, designated as financial assets at FVPL upon initial recognition. Fair value of financial assets at FVPL as at December 31, 2022 and 2021 amounted to ₱2.39 million and ₱2.61 million, respectively, resulting to an unrealized loss of ₱0.22 million and gain of ₱0.04 million for the years ended December 31, 2022 and 2021, respectively. The unrealized loss/gain is lodged under 'Other income (charges) - net in the parent company statement of income.

Dividend income earned from these shares amounted to nil in 2022 and 2021.

# 7. Financial Assets at FVOCI

Financial assets at FVOCI include investments in listed companies and club shares amounting to \$\mathbb{P}7.00\$ million and \$\mathbb{P}5.00\$ million as of December 31, 2022 and 2021, respectively. These are not held for trading and the Parent Company has irrevocably designated at FVOCI, as the Parent Company considers these investments to be strategic in nature.

Listed equity securities include 1,388,101,404 shares of Cyber Bay valued at nil as at December 31, 2022 and 2021, respectively (see Note 15).

Movements of unrealized loss on financial assets at FVOCI follows:

	2022	2021
Balance at the beginning of the year	<b>(₽1,136,164,639)</b>	(₱678,091,176)
Unrealized valuation gain (losses)	2,000,000	(458,073,463)
	<b>(₽1,134,164,639)</b>	(₱1,136,164,639)

There was no sale of financial assets at FVOCI as at December 31, 2022 and 2021.



#### 8. Other Assets

### Other current assets

This account consists of:

	2022	2021
Creditable withholding taxes (CWT)	₽53,995,747	₽41,586,821
Input VAT	25,865,636	25,797,292
Prepayments	217,090	177,089
	80,078,473	67,561,202
Less allowance for impairment losses	216,634	216,634
	₽79,861,839	₽67,344,568

CWTs are available for offset against income tax payable in the future periods.

Input VAT pertains to VAT passed on from purchases of goods or services which is applied against output VAT.

Prepayments pertain to prepaid dues and prepaid software subscription license fees, which are amortized over a period of 12 months.

Allowance for impairment losses pertains to input VAT and CWT. With the foregoing level of allowance for impairment losses, management believes that the Parent Company has sufficient allowance to cover any losses that the Parent Company may incur from the non-realization of input VAT and CWT.

### Other Noncurrent Assets

This account consists of:

<u></u>	2022	2021
Deposits	₽1,183,006	₽1,183,006
Others	12,284,384	80,500
	<b>₽</b> 13,467,390	₽1,263,506

Depreciation expense recognized on software cost amounted to nil and ₱0.09 million for the year ended December 31, 2022 and 2021, respectively. No additions in 2022 and 2021.

Others include land acquisition related costs incurred in 2022 amounting to ₱12.20 million.



#### 9. Investments in Subsidiaries and Joint Ventures

The details of this account follow:

	2022		2021	
	Percentage of		Percentage of	
	Ownership	Amount	Ownership	Amount
Acquisition costs:				
Subsidiaries:				
Orion Land, Inc. (OLI)	100.00%	<b>₽7,530,680,000</b>	100.00%	₽7,530,680,000
Laguna Technopark, Inc. (LTI)	100.00%	4,031,260,000	100.00%	4,031,260,000
Orion I Holdings Philippines, Inc. (OIHPI)	100.00%	2,700,500,000	100.00%	2,700,500,000
Unity Realty Development Corp. (URDC)	100.00%	2,343,213,092	100.00%	2,343,213,092
FLT Prime Insurance Corporation (FPIC)	78.77%	182,548,359	78.77%	182,548,359
Orion Solutions, Inc. (OSI)	100.00%	50,464,890	100.00%	50,464,890
A-Flow Land I Corp.	60.00%	361,227,750	_	_
Joint Ventures:				
A-Flow Properties I Corp.	50.00%	181,145,369	_	_
Stock options granted (Note 22):				
TPI		12,367,401		12,367,401
FPIC		1,912,387		1,912,387
LCI Commercial Ventures, Inc. (LCVI)		644,236		644,236
Orion Property Development, Inc. (OPDI)		295,943		295,943
Orion Maxis, Inc. (OMI)		87,791		87,791
OSI		85,910		85,910
		17,396,433,128		16,854,060,009
Less allowance for impairment losses				
OIHPI		2,471,005,305		2,471,005,305
FPIC		51,508,389		51,508,389
OSI		12,200,000		12,200,000
		2,534,713,694		2,534,713,694
		₽14,861,719,434		₱14,319,346,315

# *Unity Realty Development Corp. (URDC)*

URDC was registered with the Philippine Securities and Exchange Commission (SEC) on April 11, 1997, with a corporate life of 50 years. The registered office address of the Company is 3rd Level, Glorietta 5, Ayala Center, Makati City.

On December 29, 2021, the Parent Company recognized dividend income amounting to ₱200.00 million received from URDC and the amount is recognized as "Dividend receivables" lodged under "Receivables" in the parent company statement of financial position (see Note 5). In 2022, the dividend receivable was collected in full.

# Laguna Technopark, Inc. (LTI)

LTI was incorporated on November 15, 1990 and is based in Laguna. LTI develops industrial parks, leases ready-built factory units and sells industrial lots.

On March 19, 2021, the Parent Company purchased the remaining 2,013 LTI shares from Mitsubishi Corporation for a total consideration amounting to ₱200.51 million.

### Orion Land Inc. (OLI)

OLI operates commercial building composed of a 5-storey shopping center and a 6-storey business processing outsourcing office with a gross leasable area of 60,000 square meters located along National Road, Alabang, Muntinlupa City.



On March 9, 2021, the Parent Company recognized dividend income amounting to \$\frac{1}{2}460.00\$ million from OLI.

# FLT Prime Insurance Corp. (FPIC)

In March 2017, FPIC surrendered its Certificate of Authority as it was no longer compliant with the net worth requirement of ₱550.00 million of the Insurance Commission (IC) as of December 31, 2016.

On April 20, 2017, the IC issued a Servicing License to FPIC, with authority limited to the following:

- a. accepting contract price payments from the policyholders;
- b. paying or settling claims arising under its non-life coverage; and/or,
- c. such other related services.

On September 7, 2018, the IC approved the Servicing Plan of FPIC. Based on the approved plan, FPIC has until April 19, 2019 to service policies expiring in 2019 and 2020 and to settle outstanding liabilities and obligations of FPIC.

On July 11, 2019, FPIC has submitted to the IC its request for the release of the security deposit. Based on IC Circular Letter No. 2013-35 (Guidelines on the Release of Security Deposit), the following applicability conditions have to be met before such request can be made:

- a. The Company has no license to do insurance business; and
- b. The Company is not under conservatorship, receivership or liquidation of the IC.

The above two (2) conditions have already been met by FPIC.

On November 22, 2019, FPIC has applied for the renewal of its Servicing License with the IC for one year or until December 31, 2020. The said renewal of license was made to conform with one year 'waiting period' for the claimants to file, submit or report to the IC any claim against FPIC. The waiting period will commence from the last publication date of the 'Notice to the Public' regarding FPIC's request for the release of its security deposit.

On January 4, 2021, the Insurance Commission has approved FPIC's request for the termination of the servicing proceedings and withdrawal of the security deposit, subject to the following conditions,

1. FPIC, through its President, shall submit to the Commission a duly Notarized Undertaking and Quit Claim;

With respect to FPIC's request for the withdrawal of security deposit, it is worth stressing that though the said fund is exclusively earmarked for the payment of the company's liabilities to its policyholders, as distinguished from its corporate liabilities, the Commission has opined that the same may be applied to the latter, since any excess in the security deposit will in effect convert the same to its corporate assets.

The Commission has approved FPIC's withdrawal of security deposit, which shall be less by the value of the company's outstanding liabilities to its policyholders and other creditors, subject to the company's submission of the original or certified true copy of the notarized list of all outstanding liabilities.

FPIC's full compliance to the above conditions will trigger the Commission to proceed in the processing of the said request by publishing the required Notice of Withdrawal, as well as its issuance of the Certificate of Withdrawal, declaring FPIC's insurance business in the Philippines as officially withdrawn.



On May 27, 2021, FPIC received approval from the IC for the release of the security deposit.

### A-FLOW Land I Corp.

A-FLOW Land I Corp (A-FLOW Land) was incorporated and registered with the Philippine Securities and Exchange Commission (SEC) on August 12, 2022. On October 4, 2022, ALLHC entered into subscription agreement with Flow Luna I Property Pte. Ltd (FLOW) representing 60% interest in A-FLOW Land. A-FLOW Land's primary purpose is to invest in, deal, purchase or otherwise acquire and own, hold, use, lease, develop, manage, sell, assign, transfer, mortgage, pledge, hypothecate, exchange or otherwise dispose of real property of every kind and description, including lands, buildings, machines, whether for residential, commercial, agricultural, industrial or other purpose; construct or cause to be constructed on any such real property buildings, structures, improvements, and other appurtenances; and to rebuild, enlarge, alter, develop or improve any such buildings, structures, improvements, and appurtenances.

#### Investments in Joint Venture

On October 4, 2022, ALLHC entered into Joint Venture agreement with Flow Luna I Property Pte. Ltd (FLOW) representing 50% interest in A-FLOW Properties I Corp (AFLOW PropCo), a joint venture involved in the establishing, developing, operating, leasing, and owning digital, critical, and physical infrastructure of and for data center facilities and other digital transformative technologies, as well as to render and provide services ancillary to the foregoing.

#### Other subsidiaries

On September 2, 2016, the BOD of OMI and OSI approved and authorized the dissolution and liquidation of OMI and OSI by shortening their corporate term up to December 31, 2016.

On October 20, 2017, the BOD of OIHPI approved and authorized the dissolution and liquidation by shortening the corporate term up to December 31, 2017.

Allowance for impairment losses on investments in subsidiaries amounted to P2,534.71 million as at December 31, 2022 and 2021.

# 10. Property and Equipment

The rollforward analyses of this account follow:

# <u>2022</u>

	Furniture, Fixtures and Office Equipment	Leasehold Improvements	Total
Cost			
Beginning balance	<b>₽5,459,782</b>	<b>₽2,201,307</b>	<b>₽</b> 7,661,089
Additions	767,150	_	767,150
Ending balance	6,226,932	2,201,307	8,428,239
Accumulated depreciation and amortization			
Beginning balance	4,284,251	1,766,258	6,050,509
Depreciation (Note 16)	339,848	275,784	615,632
Ending balance	4,624,099	2,042,042	6,666,141
Net book value	₽1,602,833	₽159,265	₽1,762,098



2021

	Furniture,		
	Fixtures		
	and Office	Leasehold	
	Equipment	Improvements	Total
Cost			
Beginning balance	₽4,886,480	₽2,095,753	₽6,982,233
Additions	573,302	105,554	678,856
Ending balance	5,459,782	2,201,307	7,661,089
Accumulated depreciation and amortization			
Beginning balance	4,137,251	1,308,029	5,445,280
Depreciation (Note 16)	147,000	458,229	605,229
Ending balance	4,284,251	1,766,258	6,050,509
Net book value	₽1,175,531	₽435,049	₽1,610,580

# 11. Accounts Payable and Accrued Expenses

This account consists of:

	2022	2021
Accounts payable	₽36,820,435	₽20,567,854
Accrued expenses and others		
Interest (Note 12)	3,811,356	4,042,348
Professional and management fees	90,000	1,490,000
Salaries and benefits	183,287	183,287
	₽40,905,078	₽26,283,489

Accounts payable - current portion and accrued expenses are noninterest bearing and are generally settled within one (1) year.

For the acquisition of URDC on July 19, 2019, purchase price payable - noncurrent was settled in 2021. The fair value of the noncurrent portion of purchase price payable is based on the discounted value of future cash flows using the applicable rates for similar type of instruments. The discount rate used is 4.82% as of date of acquisition. The Company incurred interest expense amounting to nil and \$\text{P}23.44\$ million in 2022 and 2021, respectively from the accretion of discount recognized.

# 12. Long-Term Debt

In 2021, the Parent Company availed a loan from a local bank amounting to ₱1,290.00 million with a term of 10 years and interest rate of 3.27% per annum subject to repricing per annum. The loans were used for working capital requirements. Transaction cost related to the loan amounted to ₱9.68 million.

The rollforward analysis of the principal and unamortized discount follows:

	2022	2021
Principal		
Balance at beginning of year	<b>₽1,290,000,000</b>	₽_
Availment	_	1,290,000,000
Balance at end of year	1,290,000,000	1,290,000,000



	2022	2021
Unamortized discount		
Balance at beginning of year	₽9,579,310	₽_
Addition	_	9,675,000
Discount amortization	(997,909)	(95,690)
Balance at end of year	8,581,401	9,579,310
	₽1,281,418,599	₽1,280,420,690

Interest expense amounted to \$\frac{1}{2}42.16\$ million and \$\frac{1}{2}4.04\$ million for the year ended December 31, 2022 and 2021, respectively. These loans require that the Parent Company to comply with certain covenants including, among others, permit a debt and tangible net worth ratio to exceed 3 is to 1 based on the latest audited financial statements of the Parent Company. As of December 31, 2022 and 2021, this ratio was complied with by the Parent Company.

# 13. Equity

The details of common shares follow:

	20	022	2021		
	Number		Number		
	of Shares	Amount	of Shares	Amount	
Authorized, ₱1 par value	7,500,000,000	₽7,500,000,000	7,500,000,000	₽7,500,000,000	
Issued	6,158,660,172	₽6,158,660,172	6,158,660,172	₽6,158,660,172	
Subscribed	142,931,815	142,931,815	142,931,815	142,931,815	
Less subscription receivables		99,815,504		106,274,191	
Issued and outstanding		₽6,201,776,483		₽6,195,317,796	

In 2021, the issued and subscribed capital and additional paid-in capital increased by ₱10.48 million and ₱8.54 million, respectively, arising from the collection of subscription receivables from issued shares and ESOWN subscription. This collection resulted to the issuance of stock certificates.

In 2022, the issued and outstanding capital and additional paid-in capital increased by \$\frac{1}{2}6.46\$ million and \$\frac{1}{2}4.39\$ million, respectively, arising from the collection of subscription receivables from issued shares and ESOWN subscription. No issuance of stock was made in 2022.

The Parent Company's track record of capital stock follows:

	Number of shares registered	Issue/offer price	Date of approval	Number of holders as of year end
January 1, 2020	6,148,081,534			785
Add:				
Additional issuance	3,072,000	₽1.00/share	November 10, 2015	
Additional issuance	29,038	₱1.68/share	November 10, 2015	
Additional issuance	2,270,200	₱1.00/share	May 19,1989	
December 31, 2020	6,153,452,772			748
Add:				
Additional issuance	3,584,000	₽1.00/share	November 10, 2015	
Additional issuance	1,277,400	₱1.68/share	November 10, 2015	
Additional issuance	346,000	₽1.00/share	May 19,1989	
December 31, 2021	6,158,660,172			740
December 31, 2022	6,158,660,172			727



# Capital Management

The primary objective of the Parent Company's capital management is to optimize the use and earnings potential of the Parent Company's resources and considering changes in economic conditions and the risk characteristics of the Parent Company's activities.

The Parent Company manages its capital structure and makes adjustments to it in light of changes in economic conditions. To maintain or adjust the capital structure, the Parent Company may adjust the dividend payment to shareholders, return capital to shareholders or issue new shares. No changes were made in the objectives, policies or processes as at December 31, 2022 and 2021.

The Parent Company considers the following accounts as capital:

	2022	2021
Capital stock	<b>₽</b> 6,201,776,483	₽6,195,317,796
Additional paid-in capital	5,881,572,097	5,877,181,728
	₽12,083,348,580	₱12,072,499,524

The Parent Company is not subject to externally imposed capital requirements.

# 14. Related Party Transactions

Related party relationship exists when one party has the ability to control, directly or indirectly through one or more intermediaries, the other party or exercise significant influence over the other party in making financial and operating decisions. Such relationship also exists between and/or among entities, which are under common control with the reporting enterprises and its key management personnel, directors or its stockholders. In considering each related party relationship, attention is directed to the substance of the relationship, and not merely the legal form.

Except as otherwise indicated, the outstanding accounts with related parties shall be settled in cash and made at terms and prices agreed upon by the parties. There have been no guarantees provided or received for any related party receivables or payables and are generally unsecured.

In the ordinary course of business, the Parent Company has transactions with related parties.

Significant transactions with related parties follow:

### As at and for the year ended December 31, 2022

Category	Amount of Transactions	Outstanding Balance		Conditions
Amounts owed by related parties				
Intermediate Parent			To be settled in cash and	II
ALI	₽18,853	₽9,876,162	collectible on demand	Unsecured, noninterest-bearing, not impaired, and unguaranteed
Under common control North Triangle Hotel Ventures, Inc.				
			To be settled in cash and	Unsecured, not impaired, and
Interest	_	47,500	collectible on demand	unguaranteed
Amaia Land Corporation				
Principal	(5,000,000)	-	To be settled in cash and collectible on demand	Unsecured, not impaired, and unguaranteed
Interest	(2,173)	_	To be settled in cash and collectible on demand	Unsecured, not impaired, and unguaranteed
(Forward)				



Category	Amount of Transactions	Outstanding Balance	Terms	Conditions
AMSI, Inc.	₽84		To be settled in cash and collectible on demand	Unsecured, not impaired, and unguaranteed
,		,	To be settled in cash and	Unsecured, not impaired, and
ESTA Galleria Ten Knots Philippines, Inc.	49,893 15,096	,	collectible on demand To be settled in cash and	unguaranteed Unsecured, not impaired, and
Ayala Land Estates, Inc.	314,839	314,839	collectible on demand To be settled in cash and	unguaranteed Unsecured, not impaired, and
APRISA Inc.	111,220	111,220	collectible on demand To be settled in cash and	unguaranteed Unsecured, not impaired, and
ALI Commercial Center, Inc.	1,106,933	1,106,933	collectible on demand To be settled in cash and	unguaranteed Unsecured, not impaired, and
Horizon Wealth Holding Inc.	840	840	collectible on demand To be settled in cash and collectible on demand	unguaranteed Unsecured, not impaired, and unguaranteed
Subsidiaries			concentrate on actionia	unguaranteed
LTI	(1,618,326)	4,703,356	To be settled in cash and collectible on demand	Unsecured, noninterest-bearing, not impaired, and unguaranteed
OIHPI	_	199,152,665	To be settled in cash and collectible on demand	Unsecured, noninterest-bearing, not impaired, and unguaranteed
FPIC	16,630	206,549	To be settled in cash and collectible on demand	Unsecured, noninterest-bearing, not impaired, and unguaranteed
OLI	(997,048)	5,087,292	To be settled in cash and collectible on demand	Unsecured, noninterest-bearing, not impaired, and unguaranteed
URDC	16,848,856	50,138,976	To be settled in cash and collectible on demand	Unsecured, noninterest-bearing, not impaired, and unguaranteed
TPI LCVI	(59,089,912) 866,855		To be settled in cash and collectible on demand To be settled in cash and collectible on demand	Unsecured, noninterest-bearing, not impaired, and unguaranteed Unsecured, noninterest-bearing, not impaired, and unguaranteed
A Flow Land I Corp	82,506,060		To be settled in cash and collectible on demand	Unsecured, noninterest-bearing, not impaired, and unguaranteed
<u>Total</u>		₽368,932,854		
Category	Amount of transactions	Outstanding Balance	Terms	Conditions
Amounts owed to related parties				
Intermediate Parent  ALI	<b>₽</b> 22,742,641	₽132,654,322		onUnsecured, noninterest-bearing, and unguaranteed
Principal Interest	247,300,000 319,429	247,300,000	To be settled in cash, 104-day; 5.81%	Unsecured and unguaranteed Unsecured and unguaranteed
Under common control  Makati Development Corp.				
Interest	-	413,508	Demandable and collectible demand	onUnsecured, noninterest-bearing, and unguaranteed
Vesta Property Holdings, Inc.  Interest	_	12,865,982		on Unsecured, noninterest-bearing, and unguaranteed
Ayala Hotels, Inc.  Interest	_	4,712,097		onUnsecured, noninterest-bearing, and unguaranteed
Southportal Properties, Inc.  Interest	_	432 331	Demandable and collectible demand	on Unsecured, noninterest-bearing, and unguaranteed
Alveo Land Corp		702,001		onUnsecured, noninterest-bearing,
Interest Solinea, Inc.	-	345,852	demand	and unguaranteed
			Demandable and collectible demand	on Unsecured and unguaranteed
Interest	-	298,096	Demandable and collectible	
ALI Commercial Center, Inc.	(722,742)	328,262	demand	Unsecured and unguaranteed



gory	Amount of transactions	Outstanding Balance	Terms	Conditions
Interest	₽_	₽252,142		onUnsecured, noninterest-beari and unguaranteed
ALI-CII Development Corp.				-
Interest	_	8,197	Demandable and collectible demand	onUnsecured, noninterest-beari and unguaranteed
North Triangle Depot Commercial			D d-1-1 d1147-1-	I I
Interest Taft Punta Engano Property, Inc.	_	123,384	demand	onUnsecured, noninterest-beari and unguaranteed
Turt I untu Enguno I Toperty, me.			Demandable and collectible	onUnsecured, noninterest-beari
Interest	_	570,030	demand	and unguaranteed on Unsecured, noninterest-beari
Ayalaland Malls Northeast, Inc. Ayalaland Metro North,Inc.	571,267	571,267	demand	and unguaranteed
T		5 202		onUnsecured, noninterest-beari
Interest AREIT, Inc.	_	5,393	demand	and unguaranteed
Interest	_	5,687,206		onUnsecured, noninterest-beari and unguaranteed
North Beacon Commercial Corp.	_	3,007,200		onUnsecured, noninterest-beari
Interest	_	3,459,267		and unguaranteed
UP North Property Holdings, Inc.		-,,207		onUnsecured, noninterest-beari
Interest	_	3,792,028		and unguaranteed
Glensworth Development, Inc.			<b>8</b>	-
Interest		1,141,599		on Unsecured, noninterest-beari
North Eastern Commercial Corp.	_	1,141,599	ucinanu	and unguaranteed
•				onUnsecured, noninterest-beari
Interest	_	7,145,785	demand	and unguaranteed
Summerhill Commercial Ventures Corp.				
ventures corp.			Demandable and collectible	onUnsecured, noninterest-beari
Interest	_	672,327	demand	and unguaranteed
Asian I-Office Properties, Inc.			Domandahla and asllastible	an Unaccurad manintareat basei
Interest	(2,281,050)	_	demand	onUnsecured, noninterest-beari and unguaranteed
AyalaLand Offices, Inc.	( , , ,			-
Technical		6,864,439		onUnsecured, noninterest-beari
Interest Makati Cornerstone Leasing	_	0,804,439	demand	and unguaranteed
Trailant Comercial Deading			Demandable and collectible	onUnsecured, noninterest-beari
Interest	_	127,863	demand	and unguaranteed
North Ventures Commercial			Demandable and collectible	onUnsecured, noninterest-beari
Interest	_	268,939	demand	and unguaranteed
		,	Demandable and collectible	onUnsecured, noninterest-beari
AyalaLand Estates, Inc.	17,395	17,395	demand	and unguaranteed
Interest	_	1.014	demand	onUnsecured, noninterest-beari and unguaranteed
First Gateway Real Estate		2,011		
Lutanast		20.050		onUnsecured, noninterest-beari
Interest CECI Realty, Inc	_	29,958	demand	and unguaranteed
CDC1 Realty, me			Demandable and collectible	onUnsecured, noninterest-beari
Interest	_	421,264	demand	and unguaranteed
Innove Communications	2,071	2.071	Demandable and collectible demand	on Unsecured, noninterest-beari and unguaranteed
mnove Communications	2,0/1	2,0/1		onUnsecured, noninterest-beari
AMSI, Inc.	943,295	1,377,938	demand	and unguaranteed on Unsecured, noninterest-beari
Esta Galleria Inc.	_	2,252,853	demand	and unguaranteed
Ayalaland Malls, Inc.	571,268	631,240	demand	onUnsecured, noninterest-beari and unguaranteed
Aprisa Business Solutions, Inc.	_	110	Demandable and collectible on demand	<ul> <li>Unsecured, noninterest-beari and unguaranteed</li> </ul>
- T Daomess Solutions, Inc.		110	Demandable and collectible	onUnsecured, noninterest-beari
100 1 0	(4 000			
AG Counselors Corporation Ayala Property Management	(1,083,244)	930,993		and unguaranteed on Unsecured, noninterest-beari



Category	Amount of transactions	Outstanding Balance	Terms	Conditions
	1-11-11-11-1-1			e onUnsecured, noninterest-bearing,
Amicassa Process Solutions, Inc	(¥3,082)	₽276,928		and unguaranteed
,	. , ,	<i>'</i>	Demandable and collectible	e onUnsecured, noninterest-bearing,
Globe Telecom Inc	5,680	21,377	demand	and unguaranteed
	,	,	Demandable and collectible	e on Unsecured, noninterest-bearing,
Soltea Commercial Corp.	_	31,800	demand	and unguaranteed
•		ŕ	Demandable and collectible	e on Unsecured, noninterest-bearing,
Greenhaven Property Venture, Inc.	216,725	216,725	demand	and unguaranteed
Subsidiaries		ŕ		C
			Demandable and collectible	e on Unsecured, noninterest-bearing,
FPIC	39,968	72,375	demand	and unguaranteed
			Demandable and collectible	e onUnsecured, noninterest-bearing,
OSI	_	29,764,947		and unguaranteed
			Demandable and collectible	e onUnsecured, noninterest-bearing,
OLI	(27,621,893)	660,720,380	demand	and unguaranteed
			To be settled in cash,	
Principal	150,700,000	150,700,000	31-day; 5.68%	Unsecured and unguaranteed
Interest	190,169	190,169		
			Demandable and collectible	e on Unsecured, noninterest-bearing,
Ecozone Power Management, Inc.	408,136	408,136	demand	and unguaranteed
			Demandable and collectible	e onUnsecured, noninterest-bearing,
LTI	4,918,836	5,430,269	demand	and unguaranteed
OPDI				
				e on Unsecured, noninterest-bearing,
Interest	_	1,471,000	demand	and unguaranteed
LCVI				
			Demandable and collectible	e on Unsecured, noninterest-bearing,
Interest	399,598	945,252	demand	and unguaranteed
				e on Unsecured, noninterest-bearing,
TPI	10,909,567	20,749,176	demand	and unguaranteed
URDC				
				e on Unsecured, noninterest-bearing,
Interest	-		demand	and unguaranteed
Total		₽1,307,773,842		

# As at and for the year ended December 31, 2021

Category	Amount of transactions	Outstanding Balance	Terms	Conditions
Amounts owed by related parties Intermediate Parent				
ALI	₽317,614	₽9,857,309	To be settled in cash and collectible on demand	Unsecured, noninterest-bearing, not impaired, and unguaranteed
Under common control North Triangle Hotel Ventures, Inc.				
Interest	_	47,500	To be settled in cash and collectible on demand	Unsecured, not impaired, and unguaranteed
Amaia Land Corporation				
Principal Interest	5,000,000 2,173	, ,	To be settled in cash, 60-days; 1.96%	Unsecured and unguaranteed
Soltea Commercial Corp.			To be settled in cash and	Unsecured, not impaired, and
Interest	31,802	-	collectible on demand	unguaranteed
AMSI, Inc.	75,600	183,833	To be settled in cash and collectible on demand	Unsecured, not impaired, and unguaranteed
ESTA Galleria	55,808	82,893	To be settled in cash and collectible on demand	Unsecured, not impaired, and unguaranteed
Subsidiaries				
LTI	(1,779,188)	6,321,682	To be settled in cash and collectible on demand	Unsecured, noninterest-bearing, not impaired, and unguaranteed



OIHPI P P193.132.665 collectible on dermand FPIC 189.619 189.919 collectible on dermand OIL 5,882,251 6,084,340 collectible on dermand OIL 5,882,251 6,084,340 collectible on dermand OIL 5,882,251 6,084,340 collectible on dermand OIL 7 be settled in cash and on impaired, and unguaranteed To be settled in cash and on impaired, and unguaranteed To be settled in cash and on impaired, and unguaranteed To be settled in cash and on impaired, and unguaranteed To be settled in cash and on impaired, and unguaranteed To be settled in cash and on impaired, and unguaranteed To be settled in cash and on impaired, and unguaranteed To be settled in cash and on impaired, and unguaranteed To be settled in cash and on impaired, and unguaranteed To be settled in cash and on impaired, and unguaranteed To be settled in cash and on impaired, and unguaranteed To be settled in cash and on impaired, and unguaranteed To be settled in cash and on impaired, and unguaranteed To be settled in cash and on impaired, and unguaranteed To be settled in cash and on impaired, and unguaranteed To be settled in cash and on impaired, and unguaranteed To be settled in cash, the cash and on impaired, and unguaranteed Unsecured and unguaranteed OIL Unsecured and unguaranteed Unsecured and unguaranteed OIL Unsecured and unguaranteed OIL Unsecured and unguaranteed Unsecured and unguaranteed OIL Unsecured and unguara	Category	Amount of transactions	Outstanding Balance	Terms	Conditions
OHIPT	Category	transactions	Datance	1 011115	Conditions
Triple	OIHPI	₽-	₱199,152,665		
OLI	FPIC	189,619	189,919		
To the settled in cash and parameted   Terms   Term	OLI	5,882,251	6,084,340		
Principal   4,495,576   73,571,200   collectible on demand   not impaired, and unguaranteed	URDC	5,253,714	33,290,120		
Amount of transactions   Domandable and collectible on Unsecured and unguaranteed	TPI	4,495,576	73,571,720		
Category         transactions         Balance         Terms         Conditions           Anumunts owed to related parties         Intermediate Parent         Bornandable and collectible on Unsecured, noninterest-bearing, and unguaranteed and unguaranteed (from the parties) and unguarant	Total	₽-	₽333,784,154		
Category         transactions         Balance         Terms         Conditions           Anumunts owed to related parties         Intermediate Parent         Bornandable and collectible on Unsecured, noninterest-bearing, and unguaranteed and unguaranteed (from the parties) and unguarant					
Category         transactions         Balance         Terms         Conditions           Anumunts owed to related parties         Intermediate Parent         Bornandable and collectible on Unsecured, noninterest-bearing, and unguaranteed and unguaranteed (from the parties) and unguarant		Amount of	Outstanding		
Demandable and collectible on Unsecured, noninterest-bearing, and unguaranteed Interest (5,732,683)   P109,911,681   demand   and unguaranteed Interest (5,732,683)   To be settled in cash, Unsecured and unguaranteed Unsecured Interest (5,000,000)	Category	transactions		Terms	Conditions
ALI					
ALI	Intermediate Parent			D 111 1 11 (71	**
Principal Interest         (565,900,000)         − To be settled in cash, or be settled in cash	ALI	₽24.366.585	₽109.911.681		
Interest   (5,732,683)					•
Makati Development Corp.   Principal   (15,000,000)   Alays (20,43); 2,08% to 2,47%   Unsecured and unguaranteed   Vesta Property Holdings, Inc.   Demandable and collectible on   Unsecured and unguaranteed   Vesta Property Holdings, Inc.   Demandable and collectible on   Unsecured and unguaranteed   Vesta Property Holdings, Inc.   Demandable and collectible on   Unsecured and unguaranteed   Vesta Property Holdings, Inc.   Demandable and collectible on   Unsecured and unguaranteed   Vesta Property Holdings, Inc.   Principal   (155,500,000)   To be settled in cash,   Unsecured and unguaranteed   Vesta Principal   (5,000,000)   To be settled in cash,   Unsecured and unguaranteed   Vesta Principal   (20,000,000)   To be settled in cash,   Unsecured and unguaranteed   Vesta Principal   (20,000,000)   To be settled in cash,   Vesta Principal   Vesta	*				•
Principal   (15,000,000)   To be settled in cash, Interest   386,109   413,508 62-day; 2,08% to 2,47%   Unsecured and unguaranteed	Under common control			•	S
Interest   386,109					
Demandable and collectible on	*	( , , ,			TT 1 1 1
Interest		386,109	413,508	62-day; 2.08% to 2.47%	Unsecured and unguaranteed
Interest	vesta Froperty Holdings, Inc.			Demandable and collectible of	on
Principal   (155,500,000)	Interest	9,842,108	12,865,982		
Interest   1,105,340   4,712,097   62-day; 2.08% to 2.60%   Unsecured and unguaranteed		(155 500 000)		m 1	
Southportal Properties, Inc.   Principal   (5,000,000)   3   To be settled in cash, Interest   232,969   432,331   60-day; 2.10% to 2.47%   Unsecured and unguaranteed					II
Principal Interest         (5,000,000) and the principal Interest         (5,000,000) and the principal Interest         To be settled in cash, and the principal of demand and the principal and the principal Interest         (20,000,000) and a settled in cash, and the principal and the princip		1,103,340	4,/12,09/	62-day; 2.08% to 2.60%	Unsecured and unguaranteed
Interest   232,969		(5,000,000)	_	To be settled in cash.	
Principal Interest         (20,000,000)         − To be settled in cash, 345,852         Unsecured and unguaranteed           Solinea, Inc.         Demandable and collectible on demand Unsecured and unguaranteed Demandable and collectible on Demandable and collectible			432,331	60-day; 2.10% to 2.47%	Unsecured and unguaranteed
Interest Solinea, Inc.   Demandable and collectible on   Unsecured and unguaranteed					
Solinea, Inc.   Demandable and collectible on   Demandable a				,	TY 1 1 1 1 1
Interest — 298,096 demand collectible on Unsecured and unguaranteed Demandable and collectible on Unsecured and unguaranteed Demandable and collectible on demand Unsecured and unguaranteed ALI-CII Development Corp.  Interest — 252,142 Demandable and collectible on demand Unsecured and unguaranteed Accendo Commercial Corp. Interest — 3030,086) — Demandable and collectible on demand Unsecured and unguaranteed Memand Unsecured and unguaranteed Demandable and collectible on demand Unsecured and unguaranteed Memand Unsecured and unguaranteed Demandable and collectible on demand Unsecured and unguaranteed Unsecured and Unsecured and Unsecured and unguaranteed Interest (111,534) 5,333 30-day; 2,10% to 2,53% Unsecured and unguaranteed Interest (45,000,000) — To be settled in cash, Unsecured and unguaranteed Interest (664,233) 3,459,267 (62-day; 2,08% to 2,47% Unsecured and unguaranteed Interest (664,233) 3,459,267 (62-day; 2,08% to 2,47% Unsecured and unguaranteed Interest (54,000,000) — To be settled in cash, Unsecured and unguaranteed Interest (54,000,000) — To be settled in cash, Unsecured and unguaranteed Interest (54,000,000) — To be settled in cash, Unsecured and unguaranteed Interest (54,000,000) — To be settled in cash, Unsecured and ungu		29,507	343,832	9-day; 2.53%	Unsecured and unguaranteed
Demandable and collectible on demand demand Demandable and collectible on Demandable and collect	Somea, me.			Demandable and collectible of	on
ALI Commercial Center, Inc.  Interest	Interest	=	298,096	demand	Unsecured and unguaranteed
Demandable and collectible on   Unsecured and unguaranteed   Demandable and collectible on   Unsecured and unguaranteed   Interest   Commercial Corp.   Interest   Commercial Corp.   Interest   Commercial Corp.   Demandable and collectible on   Unsecured and unguaranteed   Interest   Commercial   Demandable and collectible on   Demandable and collectible on   Unsecured and unguaranteed   Interest   Demandable and collectible on   Demandable and collectible on   Unsecured and unguaranteed   Interest   Demandable and collectible on   Demandable and collectible on   Unsecured and unguaranteed   Interest   Commercial   Commercial Com					on
Interest - 252,142 demand Unsecured and unguaranteed  ALI-CII Development Corp.  Interest - 8,197 demand collectible on  Interest - 8,197 demand Unsecured and unguaranteed  Accendo Commercial Corp. Interest (330,086) - Demandable and collectible on  Interest - 123,384 demand Unsecured and unguaranteed  Interest - 123,386 demand Unsecured and unguaranteed  Unsecured and unguaranteed  Unsecured and unguaranteed  Unsecured and unguaranteed  Interest (111,534) 5,393 30-day; 3.05%  Unsecured and unguaranteed  Interest (111,534) 5,687,206 23-day; 2.53% to 2.60%  North Beacon Commercial Corp.  Principal (96,400,000) - To be settled in cash, Unsecured and unguaranteed  Interest (664,233) 3,459,267 62-day; 2.08% to 2.47%  UP North Property Holdings, Inc.  Principal (54,000,000) - To be settled in cash, Unsecured and unguaranteed Interest (54,000,000) - To be settled in cash, Unsecured and unguaranteed Interest (54,000,000) - To be settled in cash, Unsecured and unguaranteed Interest (54,000,000) - To be settled in cash, Unsecured and unguaranteed Interest (54,000,000) - To be settled in cash, Unsecured and unguaranteed Interest (54,000,000) - To be settled in cash, Unsecured and unguaranteed Interest (54,000,000) - To be settled in cash, Unsecured and unguaranteed Interest (54,000,000) - To be settled in cash, Unsecured and unguaranteed Interest (54,000,000) - To be settled in cash, Unsecured and unguaranteed Interest (54,000,000) - To be settled in cash, Unsecured and unguaranteed Interest (54,000,000) - To be settled in cash, Unsecured and unguaranteed Interest (54,000,000) - To be settled in cash, Unsecured and unguaranteed Interest (54,000,000) - To be settled in cash, Unsecured and unguaranteed In	ALI Commercial Center, Inc.	1,051,004	1,051,004		an.
ALI-CII Development Corp.  Interest	Interest	_	252,142		
Interest	ALI-CII Development Corp.		,		S
Accendo Commercial Corp.   Interest   (330,086)   -     Demandable and collectible on					
Interest		=	8,197	demand	Unsecured and unguaranteed
Demandable and collectible on	*	(330.086)	_		
Interest		(,)			
Taft Punta Engano Property, Inc.  Principal (28,800,000) - To be settled in cash, Interest 288,388 570,030 62-day; 2.10% to 2.53% Unsecured and unguaranteed  Ayalaland Metro North,Inc.  Principal (1,800,000) - To be settled in cash, Interest (111,534) 5,393 30-day; 3.05%  AREIT, Inc.  Principal (45,000,000) - To be settled in cash, Interest 87,261 5,687,206 23-day; 2.53% to 2.60%  North Beacon Commercial Corp. Principal (96,400,000) - To be settled in cash, Interest (664,233) 3,459,267 62-day; 2.08% to 2.47%  UP North Property Holdings, Inc. Principal (54,000,000) - To be settled in cash, Interest (3,33386) 3,792,028 62-day; 2.08% to 2.47%  Unsecured and unguaranteed Unsecured and unguaranteed Interest (3,33386) 3,792,028 62-day; 2.08% to 2.47%	• •				- <del></del>
Principal         (28,800,000)         — To be settled in cash,         Unsecured and unguaranteed           Ayalaland Metro North,Inc.         Principal         (1,800,000)         — To be settled in cash,         Unsecured and unguaranteed           Interest         (111,534)         5,393         30-day; 3.05%         Unsecured and unguaranteed           AREIT, Inc.         Principal         (45,000,000)         — To be settled in cash,         Unsecured and unguaranteed           Interest         87,261         5,687,206         23-day; 2.53% to 2.60%         Unsecured and unguaranteed           North Beacon Commercial Corp.         Principal         (96,400,000)         — To be settled in cash,         Unsecured and unguaranteed           Interest         (664,233)         3,459,267         62-day; 2.08% to 2.47%         Unsecured and unguaranteed           UP North Property Holdings, Inc.         Principal         (54,000,000)         — To be settled in cash,         Unsecured and unguaranteed           Interest         1,233,386         3,792,028         62-day; 2.08% to 2.47%         Unsecured and unguaranteed		_	123,384	demand	Unsecured and unguaranteed
Interest   288,388   570,030   62-day; 2.10% to 2.53%   Unsecured and unguaranteed		(28 800 000)	_	To be settled in cash	
Ayalaland Metro North,Inc.  Principal (1,800,000) - To be settled in cash, Interest (111,534) 5,393 30-day; 3.05%  AREIT, Inc.  Principal (45,000,000) - To be settled in cash, Interest 87,261 5,687,206 23-day; 2.53% to 2.60%  North Beacon Commercial Corp.  Principal (96,400,000) - To be settled in cash, Interest (664,233) 3,459,267 62-day; 2.08% to 2.47%  UP North Property Holdings, Inc.  Principal (54,000,000) - To be settled in cash, Interest	1				Unsecured and unguaranteed
Interest	Ayalaland Metro North,Inc.	,		•	5
AREIT, Inc.  Principal (45,000,000) - To be settled in cash, Interest 87,261 5,687,206 23-day; 2.53% to 2.60%  North Beacon Commercial Corp.  Principal (96,400,000) - To be settled in cash, Interest (664,233) 3,459,267 62-day; 2.08% to 2.47%  UP North Property Holdings, Inc.  Principal (54,000,000) - To be settled in cash, Unsecured and unguaranteed in cash, Interest (54,000,000) - To be settled in cash, Unsecured and unguaranteed interest (54,000,000) - To be settled in cash, Interest (54,000,000) - To be settled in cash, Unsecured and unguaranteed interest (54,000,000) - To be settled in cash, Unsecured and unguaranteed interest (54,000,000) - To be settled in cash, Unsecured and unguaranteed interest (54,000,000) - To be settled in cash, Unsecured and unguaranteed interest (54,000,000) - To be settled in cash, Unsecured and unguaranteed interest (54,000,000) - To be settled in cash, Unsecured and unguaranteed interest (54,000,000) - To be settled in cash, Unsecured and unguaranteed interest (54,000,000) - To be settled in cash, Unsecured and unguaranteed interest (54,000,000) - To be settled in cash, Unsecured and unguaranteed interest (54,000,000) - To be settled in cash, Unsecured and unguaranteed interest (54,000,000) - To be settled in cash, Unsecured and unguaranteed interest (54,000,000) - To be settled in cash, Unsecured and unguaranteed interest (54,000,000) - To be settled in cash, Unsecured and unguaranteed interest (54,000,000) - To be settled in cash, Unsecured and unguaranteed interest (54,000,000) - To be settled in cash, Unsecured and unguaranteed (54,000,000) - To be settled in cash, Unsecured and unguaranteed (54,000,000) - To be settled in cash, Unsecured and unguaranteed (54,000,000) - To be settled in cash, Unsecured and unguaranteed (54,000,000) - To be settled in cash, Unsecured and Unsecured (54,000,000) - To be settled in cash, Unsecured (54,000,	*				Unsecured and unguaranteed
Principal Interest         (45,000,000)         — To be settled in cash, 5,687,206         Unsecured and unguaranteed and unguaranteed 23-day; 2.53% to 2.60%           North Beacon Commercial Corp. Principal Interest         (96,400,000)         — To be settled in cash, 1nterest         Unsecured and unguaranteed 24-day; 2.08% to 2.47%           UP North Property Holdings, Inc. Principal Interest         (54,000,000)         — To be settled in cash, 20-day; 2.08% to 2.47%         Unsecured and unguaranteed 24-day; 2.08% to 2.47%           Interest         1,233,386         3,792,028         62-day; 2.08% to 2.47%         Unsecured and unguaranteed 2.47%		(111,534)	5,393	30-day; 3.05%	
Interest		(45,000,000)	=	To be settled in cash.	Unsecured and unguaranteed
North Beacon Commercial Corp.           Principal         (96,400,000)         — To be settled in cash,         Unsecured and unguaranteed           Interest         (664,233)         3,459,267         62-day; 2.08% to 2.47%           UP North Property Holdings, Inc.         Principal         (54,000,000)         — To be settled in cash,         Unsecured and unguaranteed           Interest         1,233,386         3,792,028         62-day; 2.08% to 2.47%         Unsecured and unguaranteed	*				and anguaranteed
Interest (664,233) 3,459,267 62-day; 2.08% to 2.47%  UP North Property Holdings, Inc.  Principal (54,000,000) - To be settled in cash, Interest 1,233,386 3,792,028 62-day; 2.08% to 2.47%  Unsecured and unguaranteed				•	
UP North Property Holdings, Inc. Principal (54,000,000) - To be settled in cash, Interest 1,233,386 3,792,028 62-day; 2.08% to 2.47%					Unsecured and unguaranteed
Principal         (54,000,000)         — To be settled in cash,         Unsecured and unguaranteed           Interest         1,233,386         3,792,028 62-day; 2.08% to 2.47%         Unsecured and unguaranteed		(664,233)	3,459,267	62-day; 2.08% to 2.47%	
Interest 1,233,386 3,792,028 62-day; 2.08% to 2.47%		(54,000,000)	_	To be settled in cash	Unsecured and unguaranteed
•				,	und ungantuncod
	(Forward)			•	



Amount of transactions	Outstanding Balance		Conditions
uansacuons	Daiance	1 CTHIS	Conditions
₽ (18,000,000)	₽_	To be settled in cash	Unsecured and unguaranteed
242,629			
,,	, ,	3,7	
(164,800,000)	-	To be settled in cash,	Unsecured and unguaranteed
25,155	7,145,785	62-day; 2.10% to 2.53%	
(16,500,000)			Unsecured and unguaranteed
223,554	672,327	62-day; 2.08% to 2.47%	
/ <b></b>			
247,526	2,281,050	27-day; 2.45%	Unsecured and unguaranteed
		m 1 1	
	6.064.420		***
=	6,864,439	30-day; 4.84%	Unsecured and unguaranteed
(2,000,000)		T-1	TT
		· ·	Unsecured and unguaranteed
/1,320	127,803	00-day, 2.13% to 2.23%	
(10,000,000)	_	To be settled in cash	Unsecured and unguaranteed
		· ·	Onsecured and unguaranteed
134,470	200,737	01-day, 2.1070 to 2.3370	
(10,000,000)	_		
,	_		
(110,005)			
		Demandable and collectible	on
162	1.014		Unsecured and unguaranteed
	,-		8
		Demandable and collectible	on
_	29,958	demand	Unsecured and unguaranteed
(17,000,000)			Unsecured and unguaranteed
232,969	421,264	62-day; 2.21% to 2.75%	
(5,800)	_		
(4,600)	_		
(134,000)	_		
		Demandable and collectible	onUnsecured, noninterest-bearing,
241,837	434,643		and unguaranteed
		Demandable and collectible	onUnsecured, noninterest-bearing,
2,252,853	2,252,853	demand	and unguaranteed
		Demandable and collectible	onUnsecured, noninterest-bearing,
_	59,972	demand	and unguaranteed
		Demandable and collectible	Unsecured, noninterest-bearing,
110	110	on demand	and unguaranteed
		Demandable and collectible	onUnsecured, noninterest-bearing,
1,952,858	2,014,237		and unguaranteed
, ,	,- ,		U
89.210	89.210		and unguaranteed
**,=**	,		_
280.010	280 010		and unguaranteed
200,010	200,010		· ·
15 697	15 697		and unguaranteed
13,077	15,077		U
31.800	31 800		and unguaranteed
31,000	31,000	demand	and unguaranteed
		Damandahla and asllastible	an Uncasured manintarest bearing
	32 407		and unguaranteed
	32,407		
_	29 764 947		and unguaranteed
	27,704,747		
(27,621,893)	660,720,380		and unguaranteed
(=1,021,075)	000,720,500		onUnsecured, noninterest-bearing,
_	511.433	demand	and unguaranteed
	511,135		
(50,000,000)	=	To be settled in cash,	
(50,000,000) 1,471,000		To be settled in cash, 30-day; 2.75%	Unsecured and unguaranteed
			Unsecured and unguaranteed
	1,471,000		Unsecured and unguaranteed
	(164,800,000) 25,155  (16,500,000) 223,554  (53,600,000) 247,526  (10,000,000) 134,476  (10,000,000) (116,005)  162  - (17,000,000) 232,969 (5,800) (4,600) (134,000) 241,837 2,252,853	(242,629       1,141,599         (164,800,000)       —         25,155       7,145,785         (16,500,000)       —         223,554       672,327         (53,600,000)       —         247,526       2,281,050         —       6,864,439         (3,000,000)       —         71,526       127,863         (10,000,000)       —         (10,000,000)       —         (116,005)       —         162       1,014         —       29,958         (17,000,000)       —         232,969       421,264         (5,800)       —         (4,600)       —         (134,000)       —         241,837       434,643         2,252,853       2,252,853         —       59,972         110       110         1,952,858       2,014,237         89,210       89,210         280,010       280,010         15,697       15,697         31,800       31,800         —       29,764,947	1,141,599   61-day; 3.00%   (164,800,000)   To be settled in cash, 7,145,785   62-day; 2.10% to 2.53%   (16,500,000)   To be settled in cash, 672,327   62-day; 2.08% to 2.47%   (53,600,000)   To be settled in cash, 2,247,526   2,281,050   27-day; 2.45%   To be settled in cash, 30-day; 4.84%   (3,000,000)   To be settled in cash, 127,863   60-day; 2.15% to 2.25%   (10,000,000)   To be settled in cash, 268,939   61-day; 2.10% to 2.53%   (10,000,000)   To be settled in cash, 268,939   61-day; 2.10% to 2.53%   (10,000,000)   To be settled in cash, 268,939   61-day; 2.10% to 2.53%   (10,000,000)   To be settled in cash, 268,939   61-day; 2.10% to 2.53%   (10,000,000)   To be settled in cash, 29,958   (134,000)   To be settled in cash, 241,264   62-day; 2.21% to 2.75%   (134,000)   To be settled in cash, 241,264   62-day; 2.21% to 2.75%   (2,580)   Cash (2,600)   Cash



Category	Amount of transactions	Outstanding Balance		Conditions
TPI URDC	₽4,713,665	₽9,839,609		onUnsecured, noninterest-bearing, and unguaranteed
Interest	545.654	661 517	To be settled in cash, 31-day; 2.15% to 2.53%	Unsecured and unguaranteed
Total	₽_	₽872,007,513	**	Chisecurea and unguaranteed

The following describes the nature of the material transactions of the Parent Company with related parties as of December 31, 2022 and 2021:

- a. In 2021, the Parent Company have interest-bearing short-term loans receivables from related party with 1.96% interest per annum. The Parent Company earned interest income from receivable from affiliates amounting to ₱2,105,395, (₱2,173, in 2021).
- b. The Parent Company has interest-bearing short-term loans from related parties with 0.68% to 5.81% interest per annum. The Parent Company recognized interest expense from amounts owed to related parties amounting to ₱0.51 million and ₱27.64 million in 2022 and 2021, respectively
- c. The Parent Company has entered into transactions with related parties consisting of advances and reimbursements of expenses. Services rendered to and received from related parties are made at normal market prices and normally settled in cash.
- d. Payable to ALI pertains to the advances for operating expenses and charges made by ALI. This is due and demandable and noninterest bearing.
- e. Receivable from A-FLOW Land I Corp is related to infusion made for additional stock subscription. This is noninterest bearing.

Other transactions with related parties include the following:

- The Parent Company obtained a loan from OLI amounting to ₱660.00 million for the purchase of 20% interest in LTI on June 10, 2019 (see Note 9).
- The Parent Company entered into a service agreement with Ayalaland Malls, Inc. (ALMI) to provide specialized jobs/services/work to the Parent Company. The term of the agreements shall be for three (3) years starting November 1, 2016 until October 31, 2019 and renewable annually. In 2022 and 2021, the expenses recognized for the service agreements with ALMI amounted to ₱0.57 million and ₱0.17 million, respectively (see Note 16).

# Compensation of Key Management Personnel

The key management personnel of the Parent Company are employees of ALI. As such, the compensation of the said employees is paid by ALI, the necessary disclosures required by PAS 24, *Related Party Disclosure* are included in the financial statements of ALI. Compensation for said employees are billed to the Parent Company and form part of systems cost.

In 2022 and 2021, the Parent Company incurred systems cost amounted to ₱20.93 million and ₱11.89 million, respectively (see Note 16). The Parent Company also recognized corresponding recoveries from systems costs and other expenses from its subsidiaries amounted to ₱81.50 million and ₱64.99 million, respectively.

The Parent Company also incurred director's fee amounting to ₹4.02 and ₹4.24 million in 2022 and 2021, respectively (see Note 16).



## 15. Subscriptions Payable

As at December 31, 2022 and 2021, the Parent Company has unpaid subscription in Cyber Bay amounting to \$\mathbb{P}481.68\$ million, which is presented as "Subscriptions Payable" in the statements of financial position. The movement in investment in Cyber Bay under "Financial assets at fair value through other comprehensive income" follows:

	2022	2021
Beginning balance	<b>₽</b> 458,073,463	₽458,073,463
Changes in fair value	(458,073,463)	(458,073,463)
	₽-	₽-

Equity securities include 1,388,101,405 shares of Cyber Bay valued at nil in 2022 and 2021, respectively (see Note 7). In 2021, the shares of Cyber Bay were suspended from trading for an indefinite period and the investment in Cyber Bay was revalued based on net asset values as of reporting date.

Status of operations of Cyber Bay Corporation

On April 25, 1995, Central Bay, a wholly-owned subsidiary of Cyber Bay, entered into a Joint Venture Agreement with the Philippine Reclamation Authority (PRA; formerly Public Estates Authority) for the complete and entire reclamation and horizontal development of a portion of the Manila-Cavite Coastal Road and Reclamation Project (the Project) consisting of three partially reclaimed and substantially eroded islands (the Three Islands) along Emilio Aguinaldo Boulevard in Parañaque and Las Piñas, Metro Manila, with a combined total area of 157.8 hectares, another area of 242.2 hectares contiguous to the Three Islands and, at Central Bay's option as approved by the PRA, an additional 350 hectares, more or less, to regularize the configuration of the reclaimed area.

On March 30, 1999, the PRA and Central Bay executed an Amended Joint Venture Agreement (AJVA) to enhance the Philippine Government's share and benefits from the Project which was approved by the Office of the President of the Philippines on May 28, 1999.

On July 9, 2002, the Supreme Court (SC) (in the case entitled "Francisco Chavez vs. Amari Coastal Bay and Reclamation Corp.") issued a ruling declaring the AJVA null and void.

Accordingly, PRA and Central Bay were permanently enjoined from implementing the AJVA. On July 26, 2002, Central Bay filed a Motion for Reconsideration (MR) of said SC decision. On May 6, 2003, the SC En Banc denied with finality Central Bay's MR. On May 15, 2003, Central Bay filed a Motion for Leave to Admit Second MR. In an En Banc Resolution of the SC dated July 8, 2003, the SC resolved to admit the Second MR of Central Bay.

On November 11, 2003, the SC rendered a 7-7 split decision on Central Bay's Second MR. Because of the new issues raised in the SC's latest resolution that were never tried or heard in the case, Central Bay was constrained to file on December 5, 2003 a Motion for Re-deliberation of the SC's latest resolution which motion was denied with finality by the SC. With the nullification of the AJVA, Central Bay has suspended all Project operations.

On August 10, 2007, in view of the failure by the PRA to comply with its obligations and representations under the AJVA, Cyber Bay and Central Bay have filed their claims for reimbursement of Project expenses in the amount of \$\mathbb{P}\$10.2 billion with the PRA. Cyber Bay and Central Bay provided the PRA with the summary and details of their claims on September 5, 2007.



On July 15, 2008, Cyber Bay sent a follow-up letter to the PRA.

On November 20, 2009, the Cyber Bay sent a letter to the PRA for the payment of approximately \$\mathbb{P}\$13.4 billion. This amount represents all costs, losses, liabilities, and expenses incurred by Central Bay computed as of September 2009 pursuant to the Amended JVA.

In a letter dated February 8, 2010, the PRA, through its former General Manager and CEO, Andrea D. Domingo, acknowledged that of the claims for reimbursement made by Central Bay, PRA was able to verify the total amount of \$\mathbb{P}\$1,004.44 million as the amount due for reimbursement and PRA did not, at that time, find any sufficient basis for the payment of Central Bay's other claims including cost of money, reimbursement of professional and legal fees, interest and bank charges on loan, foreign exchange losses on loans, pre-operating and operating expenses, input tax, and documentary stamp tax. Central Bay then conducted a more thorough internal review of pertinent documents and recomputation of its vis-a-vis the findings of PRA.

Thus, on December 13, 2010, Central Bay filed a Petition with the Commission on Audit (COA) to claim for reimbursement with the revised amount due totaling ₱11,528.57 million (down from the initial claim of ₱13,386.97 million) and not merely ₱1,004.44 million as initially determined by the PRA. Considering that PRA has already validated and acknowledged Central Bay's claim for reimbursement in the amount of ₱1,004.44 million, the only issue submitted to the COA is whether or not the other claims of Central Bay which were initially found by PRA to be without sufficient basis are likewise rightful items fol reimbursement in light of recognized government accounting standards.

The money claim of \$\mathbb{P}\$1,027.00 million shall be settled through a conveyance of a portion of the PRA reclaimed land to Central Bay's qualified assignee, as previously approved by the stockholders of Cyber Bay during its annual stockholders' meeting held on December 22, 2015.

Central Bay and the PRA, as assisted by the Office of the Government Corporate Counsel (OGCC), entered into a Compromise Agreement with the PRA dated October 14, 2016. The Compromise Agreement shall take force and effect upon approval and issuance by the COA of an Order of Judgment to dismiss the money claim of Central Bay in the case docketed as COA CP Case No. 2010-350 and shall bar any future claims arising from or in connection with the Amended Joint Venture Agreement dated March 30, 1999.

On November 11, 2016, Central Bay and PRA filed a Joint Motion for Judgment based on the Compromise Agreement before the COA to seek its approval.

On May 23, 2019, the COA rendered a decision rendering the Compromise Agreement as null and void, and partially granting Central Bay's money claims in the total amount of ₱714.94 million (Decision). A Motion for Reconsideration on the Decision was filed with the COA on July 25, 2019.

On July 30, 2020, Central Bay, received a notice dated June 8, 2020, that the COA En Banc issued a resolution on January 21, 2020 to deny its Motion for Reconsideration (MR). The MR was filed by Central Bay on July 25, 2019 on the decision declaring the Compromise Agreement with the Philippine Reclamation Authority invalid, and partially granted Central Bay's money claim in the total amount of \$\mathbb{P}\$714.94 million.

On August 19, 2020, Central Bay filed a Petition for Certiorari with G.R No. 252940 to the Supreme Court of the Philippines praying that the COA En Banc resolution be reversed and set aside and that the Compromise Agreement dated October 14, 2016 be approved and adopted.



On September 8, 2020, the Supreme Court En Banc required COA and PRA to comment to the Petition for Certiorari. As at February 28, 2023, Central Bay has yet to receive any submission from COA and PRA.

# <u>OLI</u>

As at December 31, 2022 and 2021, the Parent Company has unpaid subscription in OLI amounting to \$\mathbb{P}613.06\$ million, which is presented as "Subscriptions Payable" in the parent company statements of financial position.

# 16. Expenses

This account consists of:

	2022	2021
Personnel cost (Note 17)	₽37,729,600	₽22,133,785
Systems costs (Note 14)	20,933,466	11,891,742
Professional fees	11,790,312	8,550,591
Contracted services	5,113,940	3,499,586
Director's fee (Note 14)	4,020,000	4,240,000
Taxes and licenses	2,262,290	12,399,400
Communication, light and water	1,976,050	799,806
(Forward)		
Depreciation and amortization - Right-of-use asset		
(Note 20)	1,832,262	1,832,262
Repairs and maintenance	1,372,166	410,795
Travel and transportation	1,105,355	51,533
Entertainment, amusement and representation	716,368	202,042
Depreciation and amortization (Notes 8 and 10)	615,632	692,783
Others	3,045,946	2,494,163
	₽92,513,387	₽69,198,488

### 17. Personnel Cost

This account consists of:

	2022	2021
Salaries and wages	₽30,517,302	₽18,194,902
Retirement benefits costs (Note 18)	1,865,456	1,596,777
Other employee benefits	5,346,842	2,342,106
	₽37,729,600	₽22,133,785

# 18. Retirement Benefits Liability

The Parent Company has a funded, noncontributory retirement plan covering all its regular qualified employees. The plan provides for retirement, separation, disability and death benefits to its members. The normal retirement benefit is based on a percentage of the employees' final monthly salary for every year of credited service.



The latest independent actuarial valuation of the plan was as of December 31, 2021 using the projected unit credit method in accordance with PAS 19 Revised.

The following tables summarize the funded status and amounts recognized in the parent company statements of financial position, and the components of the retirement benefit expense recognized in the parent company statements of income for the retirement plan:

Retirement benefits asset (liability):

	2022	2021
Present value of obligation (PVO)	( <del>P</del> 10,064,588)	(₱8,693,025)
Fair value of plan assets	20,197,759	20,622,604
	₽10,133,171	₽11,929,579

#### Retirement benefits costs:

	2022	2021
Current service cost (Note 17)	₽1,865,456	₽1,596,777
Interest income - net	(610,795)	(95,932)
	₽1,254,661	₽1,500,845

Movements in the pension liabilities (assets) follows:

	2022	2021
Beginning balance	( <del>P</del> 11,929,579)	( <del>P</del> 2,453,521)
Retirement benefits costs	1,254,661	1,500,845
Actuarial gain (loss) - net	115,688	(2,051,980)
Net acquired liability due to employee transfer	426,059	(8,924,923)
	<b>(₽10,133,171)</b>	(₱11,929,579)

# Changes in the PVO follows:

	2022	2021
Beginning balance	₽8,693,025	₽9,108,204
Current service cost	1,865,456	1,596,777
Interest cost	441,798	352,336
Actuarial loss	(1,361,750)	(3,086,132)
Net acquired liability due to employee transfer	426,059	721,840
	₽10,064,588	₽8,693,025

# Changes in fair value of plan assets follows:

	2022	2021
Beginning balance	₽20,622,604	₽11,561,725
Interest income	1,052,593	448,268
Actuarial loss on plan assets	(1,477,438)	(1,034,152)
Net acquired assets due to employee transfer		9,646,763
	₽20,197,759	₽20,622,604



Changes in remeasurement of retirement benefit plan under other comprehensive income follows:

	2022	2021
Balances at beginning of year	(₱42,117,202)	( <del>P</del> 43,656,187)
Actuarial gain (loss)		
Remeasurement gain (loss) on plan assets	(1,108,079)	(775,614)
Remeasurement gain due to liability experience	(923,957)	1,308,632
Remeasurement gain due to liability		
assumption changes - economic	1,945,270	1,005,967
Balances at end of year	( <del>₽</del> 42,203,968)	( <del>P</del> 42,117,202)

The categories of plan assets as a percentage of fair value of the total plan assets follows:

	2022	2021
Cash	0.46%	0.41%
Fixed income	99.54%	99.73%
Others	0.00%	-0.14%
	100.00%	100.00%

The plan assets are invested in different financial instruments and do not have any concentration risk. The asset allocation of the plan is set and reviewed from time to time by the Trustee taking into account the membership profile and the liquidity requirements of the plan. This also considers the expected benefit cash flows to be matched with asset durations.

As of December 31, 2022 and 2021, the plan assets do not include any equity instruments nor any property occupied, or other assets of the Parent Company's related parties.

The cost of defined benefit pension plans as well as the present value of the defined benefit obligation is determined using actuarial valuations. The actuarial valuation involves making various assumptions.

The principal assumptions used in determining retirement benefits costs and retirement benefits liability for the defined benefit plan are shown below:

	2022	2021
Discount rate	7.29%	5.12%
Salary increase rate	5.00%	5.00%
Mortality rate	2017 PICM Table	2017 PICM Table
Disability rate	1952 Disability Study,	1952 Disability Study,
	Period 2, Benefit 5	Period 2, Benefit 5
Employee turnover rate	A scale ranging from 17% at	A scale ranging from 17% at age
	age 18 to 0% at age 60	18 to 0% at age 60



The sensitivity analysis below has been determined based on reasonably possible changes of each significant assumption on the defined benefit obligation as of the end of the reporting period, assuming if all other assumptions were held constant:

		Increase (decrease)	Increase (decrease)
		in significant	in defined benefit
		assumptions	obligation
2022	Discount rate	+1%	₽9,143,481
		-1%	11,144,800
	Future salary increases	+1%	11,215,276
	·	-1%	9,068,895
2021	Discount rate	+1%	₽7,778,544
		-1%	9,781,469
	Future salary increases	+1%	9,819,176
	·	-1%	7,730,189

The Parent Company's funding policy is based on the recommendation of the actuary. The Parent Company does not expect to contribute to the retirement fund in 2023.

Shown below is the maturity profile analysis of the undiscounted benefit payments as at December 31, 2022:

	Expected Benefit Payment		
	Normal	Other than	
	Retirement	Normal Retirement	Total
Less than one year	₽_	₽157,590	₽157,590
More than one year to five years	3,716,491	1,584,622	5,301,113
More than five years to 10 years	5,233,133	6,277,794	11,510,927
More than 10 years to 15 years	_	10,474,054	10,474,054
More than 15 years to 20 years	11,254,541	12,533,235	23,787,776
More than 20 years	46,387,498	20,328,815	66,716,313

The average duration of the defined benefit obligation is 15.80 year and 20.24 year in 2022 and 2021, respectively.

### 19. Income Tax

The details of provision for (benefit from) income tax follow:

	2022	2021
Current	<b>₽</b> 919,779	₽243,312
Deferred	(676,603)	(24,630,173)
Final	4,863	_
	₽248,039	(₱24,386,861)

The provision for current income tax in 2022 and 2021 pertains to MCIT.



The reconciliation of provision for (benefit from) income tax computed at the statutory tax rate to the provision for income tax as shown in the parent company statements of income follows:

	2022	2021
Taxable income (loss) at statutory income tax rates	(₱11,666,597)	₱149,108,475
Additions to (reductions in) income tax		
resulting from:		
Movement on unrecognized deferred		
tax assets	11,520,324	(19,597,062)
Discount on purchase price payable	_	5,859,114
Unamortized discount on long term debt	(249,478)	2,394,828
Transfer of pension asset/liability	(106,515)	2,231,231
Nondeductible expenses	751,521	2,475
Interest income subject to final tax	(1,216)	(9,899)
Effect in changes of tax rate	_	973,763
Nontaxable income	_	(165,349,786)
	₽248,039	( <del>P</del> 24,386,861)

Deferred tax assets and deferred tax liabilities are offset and the component of net deferred income tax assets reported in the statement of financial position as follows:

	2022	2021
Deferred income tax assets on:		
Lease liabilities	<b>₽</b> 468,577	₽919,697
NOLCO	21,658,925	21,658,925
Deferred income tax liabilities on:		
Discount on long term debt	(2,145,350)	(2,394,828)
Right-of-use asset	(458,066)	(916,131)
Pension asset	(2,736,753)	(3,185,853)
	₽16,787,333	₽16,081,808

The Parent Company did not recognize deferred income tax assets on the following temporary differences, NOLCO and MCIT because management believes that it may not be probable that sufficient future taxable income will be available to allow part of the deferred income tax assets to be utilized.

	2022	2021
Allowance for impairment losses on:		_
Investments in subsidiaries and an associate	<b>₽2,534,713,694</b>	₱2,534,713,694
Receivables	23,610,224	23,610,224
Prepayments and other current assets	192,820	192,820
NOLCO	42,182,179	52,170,963
MCIT	2,624,950	2,350,645
Loss on financial assets at FVPL	247,500	27,500



As of December 31, 2022, the Parent Company's NOLCO which can be claimed as deduction from the regular taxable income for the next three to five consecutive taxable years, as follows:

			NOLCO			
			Applied		NOLCO	
	Availment		Previous	NOLCO	Applied	NOLCO
Year Incurred	Period	Amount	Year/s	Expired	Current Year	Unapplied
2019	2020-2022	₽52,170,964	₽-	( <del>P</del> 52,170,964)	₽-	₽-
2020	2021-2025	48,037,215	_	_	_	48,037,215
2021	2022-2026	38,598,484	_	_	_	38,598,484
2022	2023-2027	42,182,178	_	_	_	42,182,178
		₱180,988,841	₽-	( <del>P</del> 52,170,964)	₽–	₱128,817,877

As at December 31, 2022, the Parent Company has MCIT that can be used against payment of regular income tax as follows:

Year Incurred	Amount	Applied/Expired	Balance	Expiry Date
2022	₽919,779	₽-	₽919,779	2025
2021	608,777	_	608,777	2024
2020	1,096,394	_	1,096,394	2023
2019	645,474	(645,474)	_	2022
	₽3,270,424	(₱645,474)	₽2,624,950	

Corporate Recovery and Tax Incentives for Enterprises Act" or "CREATE"

President Rodrigo Duterte signed into law on March 26, 2021 the Corporate Recovery and Tax Incentives for Enterprises (CREATE) Act to attract more investments and maintain fiscal prudence and stability in the Philippines. Republic Act (RA) 11534 or the CREATE Act introduces reforms to the corporate income tax and incentives systems. It takes effect 15 days after its complete publication in the Official Gazette or in a newspaper of general circulation or April 11, 2021.

the following are the key changes to the Philippine tax law pursuant to the CREATE Act which have an impact on the Group:

- Effective July 1, 2020, regular corporate income tax (RCIT) rate is reduced from 30% to 25% for domestic and resident foreign corporation. For domestic corporation with net taxable income not exceeding ₱5.00 million and with total assets not exceeding ₱100.00 million (excluding land on which the business entity's office, plant and equipment are situated) during the taxable year, the RCIT rate is reduced to 20%.
- Minimum corporate income tax (MCIT) rate reduced from 2% to 1% of gross income effective July 1, 2020 to June 30, 2023.
- Imposition of improperly accumulated earnings tax (IAET) is repealed.

# 20. Lease Commitments

On July 1, 2020, the Parent Company entered into a Contract of Lease with ALI Commercial Center, Inc. to lease a building space located at Glorietta 5 Ayala Avenue, Makati City with an area of approximately 317.85 sqm primarily for administrative use of the Company. The contract provided for a payment of a guaranteed fixed monthly rental of ₱500 per sqm. The lease covers period covers from July 1, 2020 to December 31, 2023.



Set out below are the carrying amounts of right-of-use assets recognized and the movements as of and for the period December 31, 2022:

	2022	2021
Cost		
At December 31	<b>₽</b> 6,260,230	₽6,260,230
Accumulated depreciation and amortization		<b>7</b> (2,112
At January 1	2,595,705	763,443
Depreciation (Note 16)	1,832,262	1,832,262
At December 31	4,427,967	2,595,705
Net Book Value	₽1,832,263	₽3,664,525

Set out below are the carrying amounts of lease liabilities and the movements as of and for the period December 31, 2022:

	2022	2021
Balance at January 1	₽3,678,786	₽5,416,033
Accretion of interest	102,623	169,854
Payments	(1,907,101)	(1,907,101)
Balance at December 31	₽1,874,308	₽3,678,786

The maturity analysis of undiscounted lease payments follows:

	2022	2021
Within one (1) year	₽1,907,100	₽1,907,100
More than one (1) year but not more than		
five (5) years	<del>-</del>	1,907,100
	₽1,907,100	₽3,814,200

The following are the amounts recognized in profit or loss:

	2022	2021
Depreciation expense for right-of-use assets		
(Note 16)	<b>₽</b> 1,832,262	₽1,832,262
Interest expense on lease liabilities	102,623	169,854
Common usage area	582,261	495,513
Rent concession	(182,764)	(1,177,839)
	₽2,334,382	₽1,319,790

# 21. Earnings Per Share

Earnings per share are computed by dividing the net income for the year by the weighted average number of issued and outstanding shares of common stock during the year.

	2022	2021
Net income (loss)	( <del>P</del> 46,914,426)	₽620,820,760
Weighted average number of issued and outstanding		
shares of common stock	6,252,147,771	6,252,147,771
Earnings (loss) per share	(₽0.008)	₽0.099



# 22. Share-based Payments

In 2015, the Parent Company introduced the ESOWN Plan (the Plan) wherein grantees (employees within ALLHC Group) may subscribe in whole or in part to the shares awarded to them based on a discounted market price, but in no case lower than the par value, that was determined at grant date. The grantees will pay for the shares subscribed through installments over a maximum period of ten (10) years. To subscribe, the grantee must be an employee, officer or director of the Group as of June 30, 2015. In case the grantee resigns, unsubscribed shares are cancelled and returned to the plan pool, while the subscription payments may be converted into the equivalent number of shares. In case the grantee is separated, not for cause, but through retrenchment and redundancy, subscribed shares may be paid in full, unsubscribed shares may be subscribed, or payments may be converted into the equivalent number of shares. In case the grantee retires, the grantee may subscribe to the unsubscribed shares anytime within the ten (10)-year period. The plan does not allow sale or assignment of the shares.

The BOD of ALLHC approved the allocation of 32,000,000 shares (first tranche) for ESOWN plan which will be taken from the remaining unissued shares (with grant date in 2016) and the increase in authorized of stock of ALLHC, which was approved by the SEC in July 2016.

In 2017, notice of grant for the 218,000,000 shares (second tranche of ESOWN plan) was issued to employees for the right to subscribe to the common shares of ALLHC at ₱1.68 per share.

The fair values of these options are estimated on the date of grant using the Cox-Ross-Rubenstein option pricing model.

The assumptions used to determine the fair value of the stock options in 2017 are as follows:

Share price at date of grant	₽2.12
Risk free interest rate	5.6818%
Annualized volatility	49.68%
Annual dividend yield	0%
Exit rates	
Termination for cause	0%
Voluntary Resignation	0%
Involuntary Separation	7.29%

No share-based expense recognized for the year ended December 31, 2022 and 2021.

#### 23. Financial Instruments

# Fair Value Information

The following method and assumptions were used to estimate the fair value of each class of financial instruments for which it is practicable to estimate such values as at December 31, 2022 and 2021 are set out below:

	31-Dec-22		31-Dec-	21
	Carrying		Carrying	
	Value	Fair Value	Value	Fair Value
Financial Assets at FVPL Financial Assets at FVOCI	₽2,390,000	<b>₽2,390,000</b>	₽2,610,000	₽2,610,000
Quoted equity securities	7,000,000	7,000,000	5,000,000	5,000,000



<u></u>	31-Dec-22		31-De	ec-21
	Carrying		Carrying	-
	Value	Fair Value	Value	Fair Value
	₽9,390,000	₽9,390,000	₽7,610,000	₽7,610,000
Other Financial Liabilities				
Long-term debt	1,281,481,599	955,932,097	1,280,420,690	1,150,643,697
Subscription payable	1,094,732,918	-	1,094,732,918	_
	₽2,376,214,517	₱1,150,643,697	₽2,375,153,608	₽1.150.643.697

#### Financial Assets at FVPL

Listed equity securities designated as financial assets at FVPL are based on their quoted prices as at December 31, 2022 and 2021. The fair value of the UITF has been determined based on the net asset values as of reporting date.

#### Financial Assets at FVOCI

Equity financial assets that are listed are based on their quoted prices published in markets as at December 31, 2022 and 2021.

#### Long-term debt

The fair values of long-term debt are estimated using the discounted cash flow methodology using the Parent Company's current incremental borrowing rates and current yield rates for similar borrowings with maturities consistent with those of the liabilities being valued. The discount rates used for 2022 and 2021 ranged from 3.92% to 7.22% and 1.02% to 5.09%, respectively.

### Subscriptions payable

The carrying amounts of these financial instruments are all subject to normal credit terms which approximate their fair values.

# Fair Value Hierarchy

The Parent Company uses the following hierarchy for determining and disclosing the fair value of the financial instruments by valuation technique:

Listed FVOCI financial assets amounting to ₱7.00 million and ₱5.00 million as of December 31, 2022, and 2021, respectively, is classified under Level 1.

FVPL amounting to ₱2.39 million and ₱2.61 million as of December 31, 2022 and 2021, respectively is classified under Level 2.

The fair value long term debt is classified under Level 3. This is based on the discounted value of future cash flows using the applicable rates for similar type of instruments. The discount rates used for 2022 and 2021 ranged from 3.92% to 7.22% and 1.02% to 5.09%, respectively.

There have been no reclassifications from Level 1 to Level 2 categories in 2022 and 2021.

# Financial Risk Management Objectives and Policies and Capital Management

The Parent Company has various financial instruments such as cash and cash equivalents, receivables, amounts owed by/to related parties, financial assets at FVPL, financial assets at FVOCI, deposits (included under "Other noncurrent assets") and accounts payable and accrued expenses, and subscription payable. The main purpose of these financial instruments is to raise funds and maintain continuity of funding and financial flexibility for the Parent Company. The Parent Company has other financial liabilities such as accounts payable and accrued expenses which arise directly from its operations.



The main risks from the use of financial instruments are liquidity risk, credit risk and equity price risk. The Parent Company's BOD reviews and approves policies for managing these risks as summarized below.

### Liquidity Risk

Liquidity risk arises when there is a shortage of funds and the Parent Company as a consequence could not meet its maturing obligations.

In the management of liquidity, the Parent Company monitors and maintains a level of cash and cash equivalents deemed adequate to finance the Parent Company's operations and mitigate the effects of fluctuations in cash flows.

The tables below summarize the maturity profile of the Parent Company's financial assets and financial liabilities, and lease liability as at December 31, 2022 and 2021 based on contractual undiscounted payments:

#### 2022

	On demand	Less than 3 months	3 to 12 months	1 to 5 years	Total
Financial assets at amortized costs:				•	
Cash and cash equivalents*	₽27,297,889	₽-	₽-	₽-	₽27,297,889
Receivables	775,669	_	_	_	775,669
Amounts owed by related parties	368,932,854	_	_	_	368,932,854
Deposits (included under "other					
noncurrent assets")	_	_	_	1,183,006	1,183,006
	₽397,006,412	₽-	₽-	₽1,183,006	₽398,189,418
Liabilities:					
Accounts payable and accrued					
expenses	₽40,905,078	₽_	₽-	₽-	₽40,905,078
Amounts owed to related parties	1,307,773,842	_	_	_	1,307,773,842
Subscription payable	_	_	_	1,094,732,918	1,094,732,918
Long term debt and interest payable	4,042,348	10,394,608	31,761,302	1,610,358,929	1,656,557,187
Lease liability	, , , <u> </u>	476,775	1,430,325		1,907,100
	₽1,352,721,268	₽10,871,383	₽33,191,627	₽2,705,091,847	₽4,101,876,125

<sup>\*</sup>Excluding cash on hand amounting to \$\mathbb{P}20,000\$.

# 2021

	On	Less than	3 to 12	1 to 5	
	demand	3 months	months	years	Total
Financial assets at amortized costs:					
Cash and cash equivalents*	₽13,185,532	₽-	₽-	₽–	₽13,185,532
Receivables	200,710,160	_	_	_	200,710,160
Amounts owed by related parties	333,784,154	_	_	_	333,784,154
Deposits (included under "other					
noncurrent assets")	_	_	_	1,183,006	1,183,006
	₽547,679,846	₽–	₽-	₽1,183,006	₽548,862,852
Other Financial Liabilities:					
Accounts payable and accrued					
expenses	₽26,283,489	₽-	₽-	<del>p</del>	₽26,283,489
Amounts owed to related parties	872,007,513	_	-	_	872,007,513
Subscription payable	_	_	-	1,094,732,918	1,094,732,918
Long term debt and interest payable	_	10,394,608	31,761,302	1,652,514,839	1,694,670,749
Lease liability	-	476,775	1,430,325	1,907,100	3,814,200
_	₽898,291,002	₽10,871,383	₽33,191,627	₽2,749,154,857	₽3,691,508,869

<sup>\*</sup>Excluding cash on hand amounting to ₱20,000.

# Credit Risk

Credit risk is the risk that a counterparty will not meet its obligations under a financial instrument or customer contract, leading to a financial loss. The Parent Company is exposed to credit risk from its operating activities (primarily trade receivables) and from its financing activities, including deposits with banks and financial institutions and other financial instruments.



The maximum exposure to credit risk at the reporting date is the carrying value of each class of financial assets.

The credit quality per class of financial assets is as follows:

Cash and cash equivalents, classified as high grade amounted to ₱27.30 million and ₱13.19 million as of December 31, 2022 and 2021, respectively.

Receivables, classified as high grade amounted to ₱0.78 million and ₱200.71 million as of as of December 31, 2022 and 2021, respectively. The Company classified ₱23.61 million as impaired as of December 31, 2022.

Amounts owed by related parties, classified as high grade amounted to ₱368.93 million and ₱333.78 million as of December 31, 2022 and 2021, respectively.

Deposits, classified as high grade amounted to ₱1.18 million as of December 31, 2022 and 2021, respectively.

An impairment analysis is performed at each reporting date using a provision matrix to measure expected credit losses. The provision rates are based on days past due for customer with similar loss patterns. Generally, receivables are written off if past due for more than one year and are not subject to enforcement activity.

The tables below show the aging analyses of past due but not impaired receivables per class that the Parent Company held as of December 31, 2022 and 2021. A financial asset is past due when a counterparty has failed to make payment when contractually due.

#### 2022

		Past due but not impaired					
	Neither past due	Less than	31 to 60	61 to 90	More than		
	nor impaired	30 days	days	days	90 days	Impaired	Total
Loans and Receivables:							
Cash and cash							
equivalents	₽27,297,889	₽-	₽_	₽-	₽-	₽_	<b>₽27,297,889</b>
Receivables	775,669	_	_	_	_	23,610,224	24,385,893
Amounts owed by							
related parties	368,932,854	_	_	_	_	_	368,932,854
Deposits (included under							
"other noncurrent							
assets")	1,183,006	_	_	_	_	_	1,183,006
	₽398,189,418	₽–	₽-	₽-	₽-	₽23,610,224	₽421,799,642

### 2021

	_	Past due but not impaired					
	Neither past due nor impaired	Less than 30 days	31 to 60 days	61 to 90 days	More than 90 days	Impaired	Total
Loans and Receivables: Cash and cash							
equivalents	₽13,185,532	₽	₽—	₽	₽	₽-	₽13,185,532
Receivables	200,710,160	-	-	_	_	23,610,224	224,320,384
Amounts owed by related parties	333,784,154	=	-	=	-	=	333,784,154
Deposits (included under "other noncurrent							
assets")	1,183,006	-	_	_	_	=	1,183,006
	₽548,862,852	₽_	₽_	₽–	₽_	₽23,610,224	₽572,473,076

The credit quality of the financial assets was determined as follows:



Cash and cash equivalents, financial assets at FVPL, financial assets at FVOCI - based on the nature of the counterparty;

Receivables - high grade pertains to receivables with no default in payment; medium grade pertains to receivables with up to 3 defaults in payment; and low grade pertains to receivables with more than 3 defaults in payment;

The non-listed financial assets at FVOCI are unrated.

# Equity Price Risk

Equity price risk is the risk that the fair values of equities decrease as the result of change in the levels of equity indices and the values of individual stock. The equity price risk exposure arises from the Parent Company's investment in stocks. The equity investments of the Parent Company are categorized as financial assets held at FVOCI.

The basic sensitivity analysis assumes that the stock's standard deviation on its historical yield for the past one year provides the basis for reasonably possible change in prices of the stock investments. The Parent Company measures the sensitivity of its financial assets held at FVOCI by using PSE index fluctuations and its effect to respective share prices.

The following table demonstrates the sensitivity to a reasonably possible change in equity price, with all other variables held constant:

		Change in	
		Equity	Effect on
		Price Index	Equity
2022	Upper Limit	5.00%	₽-
	Lower Limit	(5.00%)	_
2021	Upper Limit	5.00%	₽-
	Lower Limit	(5.00%)	_

The impact on the Parent Company's equity already excludes the impact on transactions affecting the profit and loss.

# 24. Note to Statements of Cash Flows

Changes in the Parent Company's liabilities arising from financing activities follow:

	January 1,		Non-cash	December 31,
	2022	Cash Flows	Changes	2022
Amounts owed to				
related parties	₽872,007,513	₽435,766,329	₽_	₽1,307,773,842
Long-term debt	1,280,420,690	_	997,909	1,281,418,599
Lease liabilities	3,678,787	(1,907,101)	102,622	1,874,308
	₽2,156,106,990	₽433,859,228	₽1,100,531	₽2,591,066,749
-				
	January 1,		Non-cash	December 31,
	2021	Cash Flows	Changes	2021
Amounts owed to				
related parties	₽2,217,038,195	(₱1,382,313,927	₽37,283,245	₽872,007,513
Long-term debt	_	1,280,325,000	95,690	1,280,420,690
Lease liabilities	5,416,033	(1,907,101)	169,854	3,678,787
	₽2,222,454,228	( <del>P</del> 103,896,028)	₽37,548,789	₽2,156,106,989



The non-cash transactions pertain to:

#### 2022

• There was transfer of pension assets during the year amounting to P0.43 million.

#### 2021

- The Parent Company transferred from equity reserve to additional paid-in capital and investment in subsidiaries amounting to ₱3.46 million and ₱0.06 million, respectively, for the fully paid portion of ESOWN receivables.
- There was transfer of present value of obligation (PVO) and plan assets during the year amounting to \$\frac{1}{2}\$0.72 million and \$\frac{1}{2}\$9.65 million, respectively.

# 25. Supplementary Tax Information Under Revenue Regulations 15-2010

The Parent Company reported and/or paid the following types of taxes during the year:

#### VAT

The Parent Company's sales are subject to output VAT and purchases from other VAT-registered individuals or corporations are subject to input VAT. The VAT rate is 12%.

# a. Output VAT

	Net Sales/ Receipts	Output VAT
Taxable income Sale of services	₽77,571,529	₽9,308,583

The Parent Company's sales of services are based on actual collections received, hence, may not be the same as the amounts accrued in the parent company statement of income.

### b. Input VAT

Input VAT, December 31, 2022	₽9,254,671
Current year's domestic purchases and payments for:	
Goods other than for resale or manufacture	14,326
Capital goods not subject to amortization	5,152,768
Services	6,405,386
	20,827,151
Output VAT applied	9,308,583
	11,518,568
Input VAT deferred	14,347,068
Total input VAT, December 31, 2022	₽25,865,636



# Taxes and Licenses

Taxes and licenses include listing fees paid to Securities and Exchange Commission and Philippine Stock Exchange lodged under the "Taxes and licenses" account under the "Expenses" section in the parent company statement of income follows:

	₽2.262.290
Others	122,131
CTC	10,500
Annual registration fee	500
Business permit	128,159
Listing fee	2,000,000
Documentary stamp tax	₽1,000

# Withholding Taxes

Expanded withholding taxes	₽6,525,790
Withholding taxes on compensation and benefits	4,848,275
	₱11,374,065

# **Deficiency Tax Assessments**

The Parent Company has no deficiency tax assessments, whether protested or not.

#### Tax Case under Litigation

The Parent Company has not been involved in any tax cases under preliminary investigation, litigation and/or prosecution in courts or bodies outside the Bureau of Internal Revenue as of December 31, 2022.

